

The No. 11/15 Marquette men's basketball team wraps up the road portion of its non-conference schedule Saturday afternoon when the squad travels to in-state rival Wisconsin. The opening tip is slated for 5 p.m. CT and will be featured on ESPN2, MU's fourth nationally televised game of the campaign. Terry Gannon (play-by-play) and Jay Bilas (analyst) will call the action from the Kohl Center.

The matchup will mark Marquette's first true road outing of the season. MU has played three neutral-site games early in 2007-08, but has yet to take the court in a true opposing environment.

Wisconsin leads the all-time series 62-51, most recently posting a 70-66 decision over the Golden Eagles in 2006-07. The Badgers currently own a 28-game homecourt winning streak, the third-longest active run in the nation. Marquette last left Madison victorious on Nov. 14, 1997, when the team earned a 65-60 decision.

DATE: December 8, 2007

TIP-OFF: 5 p.m. CT

LOCATION: Kohl Center (17,190) - Milwaukee, Wis.

TELEVISION: ESPN2 will broadcast MU's fourth nationally televised matchup of the season. Terry Gannon (play-by-play) and Jay Bilas (analyst) will call the action.

RADIO: ESPN Radio 1510 AM/1290 AM is the flagship station for the Marquette Radio Network. Steve "The Homer" True (play-by-play) and Jim McIlvaine (analyst) will call the action all season long.

MU'S LAST TIME OUT: MU posted a 100-65 victory over UW-Milwaukee as the two programs renewed their crosstown series. Lazar Hayward (19 pts., 11 rebs.) and Jerel McNeal (16 pts., 10 assists) had double-doubles.

UW'S LAST TIME OUT: The Badgers extended their home court winning streak with a 70-43 victory over Wofford. Guard Joe Krabbenhoft led three players in double figures with 14 points.

SERIES HISTORY: UW leads 62-51.

LAST MEETING: UW 70, MU 66 (Dec. 9, 2006).

MU CONTACT INFO: Scott Kuykendall handles all of the media relations duties for the Marquette men's basketball program and can be reached at 414.288.4794 [w]/414.807.3490 [c] or scott.kuykendall@marquette.edu. **WEB SITE**: GoMarquette.com.

UW CONTACT INFO: Brian Lucas handles the media relations duties for the Badgers and can be reached at 608.513.3987 or bml@athletics.wisc.edu. **WEB SITE**: UWBadgers.com.

2007-08 Game Notes

No. 11/15 Marquette Golden Eagles (5-1, 0-0 BIG EAST)

at

25PN 2

No. RV/23 Wisconsin Badgers (6-1, 0-0 Big Ten)

	N	IU SCOREBOAR	D
DATE		OPPONENT RESU	JLT/TIME
Nov.	10		W, 76-68
Nov.	12	Utah Valley ໜ	W, 66-55
		EA Sports Maui Invitat	ional
Nov.	19	@ Chaminade ====================================	W, 74-63
Nov.	20	vs. Oklahoma St. 25777	W, 91-61
Nov.	21	vs. No. 13/10 Duke	L, 77-73
Nov.	30	UW-Milwaukee	W, 100-65
Dec.	8	@ Wisconsin ESFT 2	5 p.m.
Dec.	15	Sacramento St.	1 p.m.
Dec.	17	IPFW SPORTS	7 p.m.
Dec.	21	Coppin St. 🕬	7:30 p.m.
Dec.	29	Savannah St. ===	1 p.m.
Jan.	3	Providence	8 p.m.
Jan.	6	@ West Virginia	1 p.m.
Jan.	8	Seton Hall	8 p.m.
Jan.	12	Notre Dame	1 p.m.
Jan.	17	@ Louisville	6 p.m.
Jan.	20	@ Connecticut	1 p.m.
Jan.	26	DePaul 🖶	7 p.m.
Jan.	29	USF ESTIC	7 p.m.
Feb.	2	@ Cincinnati	11 a.m.
Feb.	4	Louisville	6 p.m.
Feb.	9	@ Notre Dame	11 a.m.
Feb.	12	@ Seton Hall	6:30 p.m.
Feb.	15	Pittsburgh	8 p.m.
Feb.	20	@ St. John's EFTT 2	6 p.m.
Feb.	23	Rutgers	1 p.m.
Feb.	25	@ Villanova	6 p.m.
Mar.	1	Georgetown 🕥	1 p.m.
Mar.	4	Florida Gulf Coast	7 p.m.
Mar.	8	@ Syracuse	1 p.m.
Mar.12	-15	BIG EAST Championshi	р

All game times subject to change. # = indicates BIG EAST Conference game.

Golden Eagles' Flight Plan (schedule is tentative and subject to change)

Sunday Off Day		- 2	Monday 2 - 4:30 p.m. Practice			Tuesday 2 - 4:30 p.m. Practice			Wednesday 2 - 4:30 p.m. Practice			Thursday 2 - 4:30 p.m. Practice			Friday 2 - 4:30 p.m. Practice			Saturday 5 p.m. @ Wisconsin							
	+		÷	+	-			÷	-	÷	-	-	-		-	-			-	-	+		-	-	-
11	•						1		-					5							Ť.	t.			

Page 2

MEDIA SERVICES

ASST. AD/MBB SID:	Scott Kuykendall
Email: scott.kuykendal	l@marquette.edu
Work Phone:	414-288-4794
Cell Phone:	414-807-3490
ASST. DIRECTOR:	Luke LeNoble
Email:lucas.lenoble	e@marquette.edu
Work Phone:	414-288-6980
Cell Phone:	414-313-2238
Website:	oMarquette.com
Fax:	414-288-6519

CREDENTIALS

Credential requests are now available online by visiting http://www.sportssystems.com/Marguette/.

Requests will be confirmed or denied via email and may be picked up at the Al McGuire Center or at the arena control entrance of the Bradley Center on game day (beginning two hours before tip).

Please contact Scott Kuykendall with any questions.

PARKING

Parking is not available to home and visiting members of the media. There are several parking structures available within walking distance of the Bradley Center.

INTERVIEW POLICY

Please contact Scott Kuykendall to arrange an interview with Marquette head coach Tom Crean, a member of the coaching staff or a player.

MU players will not disclose their home phone numbers or their cellular phone numbers so please do not request that information. Players have been asked to politely decline interviews that have not been cleared with the MU Media Relations Office. All telephone interviews will take place from either the Media Relations Office or the Men's Basketball Office. Player interviews will not be conducted on gamedays until standard post-game procedures occur.

Marquette practices are generally closed to the media. Please contact Kuykendall if you wish to attend practice. MU practices are scheduled from 2 p.m. to 5 p.m. on weekdays but are subject to change so please contact Kuykendall in advance.

Golden Eagles Reach Century Mark In Win Over UWM

Marquette renewed its series with crosstown opponent UW-Milwaukee by posting an impressive 100-65 victory over the Panthers on Nov. 30.

MU's 100-point effort marked the first time the team has reached the century mark since the 101-92 win over Missouri (3/22/03) in the second round of the NCAA Tournament.

Current Consecutive Victories									
Won	Opponents	1st Yr.	Last Yr.						
41	Syracuse vs. Colgate	1963	2007						
35	Marquette vs. UWM	1917	1999						
33	North Carolina vs. VMI	1922	1997						
29	Pittsburgh vs. St. Francis	1973	2005						
29	Syracuse vs. Cornell	1969	2006						

The Golden Eagles improved to 35-0 all time versus the Panthers, extending the NCAA's second-longest current winning streak over a single opponent.

Sophomore guard Maurice Acker's jumper with 1:32 remaining in the second half resulted in the 100th point being added to the scoreboard.

MU Values The Ball; Enjoys "Giving" Season Against UWM

Marquette's impressive offensive showing in the 100-point effort against UWM was the result of a number of factors, not the least of which were valuing possessions and sharing the ball.

The Golden Eagles turned the ball over on just seven occasions, matching a singlegame low for a Tom Crean coached squad at Marquette. Since Crean's arrival in 1999-2000, MU has finished the night with just seven miscues in a total of seven outings. Previous to Monday night, Marquette last accomplished the feat at East Carolina on Feb. 12, 2005.

The Golden Eagles also picked up 26 assists on 40 baskets in the win over the Panthers, collecting an assist-to-turnover ratio of nearly 4-to-1. MU last collected that many assists in an 88-40 victory over Lewis on Dec. 28, 2005.

McNeal, Matthews Continue To Crash The Boards

One of the keys to Marquette's success this season will be the consistency of the guard corps to contribute on the glass at both ends of the court.

Through games of Dec. 3, junior Jerel McNeal currently tops all league guards with a season average of 4.8 rebounds per game. Classmate Wesley Matthews is contributing 4.2 boards per outing to rank sixth among players at his position.

Marquette's guards are currently combining to chip in 16.9 rebounds per game or 48.0 percent of the team's 35.2 boards per outing.



Among all of the guards returning from 2006-07, Matthews (5.3 rpg.) and McNeal (4.8 rpg.) ranked first and second, respectively, in terms of caroms per contest.

Despite The Cold, MU's Shooting Touch Warming Up

Temperatures in Milwaukee have dropped significantly in recent weeks, but the cold weather hasn't kept the shooting touch for the team from heating up.

Following the squad's 54.1 percent-effort against UW-Milwaukee, Marquette is shooting 49.7 percent from the field as a team to rank first in the BIG EAST and 33rd in the nation through games of Dec. 2.

Five players on the roster are currently shooting 50.0 percent-or-better from the floor on the season and including those attempts inside the 3-point line only, the squad's overall effort jumps to 57.0 percent (134-of-235).



Page 3

INJURY	REPORT	
Player (Injur	y) Status	Marquette
Trevor Mbakwe Dan Fitzgerald ((knee) Out for season	NAME Dominic James Jerel McNeal
	MPARISON	Wesley Matthews
	as of 12/4/07	Lazar Hayward
5101151105 1	MU UW	Dwight Burke
Overall Record:	5-1 6-1	
	80.074.9	Wisconsin
Scoring Defense:	64.8 50.4	NAME
3-PT FG Percenta	ge : 35.0	Trevon Hughes
FT Percentage:	70.6 71.3	Joe Krabbenhoft
-		Marcus Landry
INDIVIDU	AL LEADERS	Brian Butch
SCC	DRING	Greg Stiemsma
MU	UW	
McNeal 16.0	Hughes 16.7	
James 14.7	Butch13.1	Sophomore Lazar Ha
		cent) of his field goal ch
	UNDING	
MU	UW	No Sophomore
Hayward 5.8	Butch	Forward Lazar Haywa
Barro 5.5	Landry	2006-07, finishing with s
		He started 16 of the s
	PERCENTAGE	percent from the charity
MU	UW	The Buffalo, N.Y., nati
	Bohannon57.1	
Hayward58.8	Krabbenhoft52.8	currently contributing 1
		night. Hayward is shoot
FREE THROW	/ PERCENTAGE UW	(77.8 percent) of his free
	Krabbenhoft88.2	Hayward was tabbed
	Hughes	his first career double-d
1 aywalu//.0	i iugiles / 5./	rebounds in 29 minutes

CAREER GAMES PLAYED

C	areer	Career	Consec.	Consec.
G	ames	Starts	Games	Starts
Acker	6		6	
Barro	98	52	71	
Blackledge	e 23		1	
Brice	15		1	
Burke	60	6	40	6
Christopher	son 1		1	
Cubillan	40	1	40	
Fizgerald	70	14		
Hayward	40	20	40	4
Hazel	2		1	
James	71	71	71	71
Matthews	63	53	50	40
McNeal	66	66	6	6

PROBABLE STARTERS										
Marquette										
NAME	POS.	PPG.	RPG.	APG.	FG%	FT%				
Dominic James	G	14.7	2.0	3.1	.417	.800				
Jerel McNeal	G	16.0	4.8	3.5	.528	.593				
Wesley Matthews	G	9.3	4.2	1.1	.442	.750				
Lazar Hayward	F	12.8	5.8	0.8	.588	.778				
Dwight Burke	F	4.7	3.3	0.2	.667	.444				
Wisconsin										
NAME	POS.	PPG.	RPG.	APG.	FG%	FT%				
Trevon Hughes	G	16.7	4.6	3.0	.451	.757				
Joe Krabbenhoft	G	7.6	5.7	3.0	.528	.882				
Marcus Landry	F	9.3	5.9	1.8	.500	.714				
Brian Butch	F	13.1	9.0	0.7	.404	.741				
Greg Stiemsma	С	3.1	4.0	1.3	.381	1.000				

Sophomore Lazar Hayward is tops on the roster, connecting on 30-of-51 (58.8 percent) of his field goal chances to rank fifth in the BIG EAST.

No Sophomore Slump In The Works For Hayward

Forward Lazar Hayward enjoyed a successful debut campaign at the collegiate level in 2006-07, finishing with season averages of 6.6 points and 3.6 rebounds per game.

He started 16 of the squad's 34 outings and shot 42.8 percent from the field and 66.7 percent from the charity stripe.

The Buffalo, N.Y., native has improved his numbers across the board in 2007-08. He is currently contributing 12.8 points and 5.8 rebounds per game in just 25.3 minutes per night. Hayward is shooting 58.8 percent from the floor and has knocked down 14-of-18 (77.8 percent) of his free throw chances.

Hayward was tabbed to the BIG EAST Honor Roll for the week of Dec. 3 after posting his first career double-double in the win over UWM. He finished with 19 points and 11 rebounds in 29 minutes of action.

McNeal Adding To His Contributions

Junior Jerel McNeal, already established as one of the top defenders in the nation, has stepped up his production at the offensive end of the court in 2007-08.

The reigning BIG EAST Defensive Player of the Year is contributing 16.0 points per game this season while shooting 52.8 percent from the field. He has reached the 20-point mark in three of the team's first six outings, a feat he had accomplished on just two occasions in his first 60 career appearances.

McNeal is also third on the team in rebounding (4.8 rpg.) and second in steals (2.0 spg.).

James Latest Member of 1,000-Point Club At MU

Junior guard Dominic James, a First Team All-BIG EAST honoree and preseason All-America selection, reached the 1,000-point plateau in the second half of the Nov. 12 win over Utah Valley.

He knocked down a free throw at the 16:13 mark and quickly recorded his 1,001st point with his second charity toss.

STATISTICAL COMPARISON																		
Team	G	FG FGA	PCT	3PT	3PA	PCT	FT	FTA	PCT	REB	AVG	PF-DQ	А	TO	BS	ST	PTS	AVG
Wisconsin	7	190 424	.448	37	119	.311	107	150	.713	300	42.9	93-0	116	86	32	55	524	74.9
Marquette	6	175 352	.497	41	117	.350	89	126	.706	211	35.2	123-1	88	74	23	59	480	80.0

NAME

NO.

Page 4

MARQUETTE IN THE								
BIG EAST STATS								
statistics as of 12/3/07								
Team								
ORING OFFENSE: 6th (8	n							

SCORING OFFENSE: 6th (80.0)
SCORING DEFENSE: 9th (64.8)
FT PERCENTAGE: 4th (70.6)
FG Percentage: 1st (49.7)
Assists:
S TEALS:5th (9.83)
ВLOCKED SHOTS:10th (3.83)
FG PCT. DEFENSE: 9th (42.1)
OFFENSIVE REBOUNDS:15th (11.33)
DEFENSIVE REBOUNDS:13th (23.83)
3-PT FG's Made: 11th (41)
Individual
SCORING
Jerel McNeal
Dominic James14th (14.7 ppg.)
Lazar Hayward
FIELD GOAL PERCENTAGE
Lazar Hayward5th (.588)
STEALS
Dominic James1st (2.67 spg.)
Jerel McNealt8th (2.00 spg.)
FREE THROW PERCENTAGE
Dominic James
3-pt Field Goal Percentage
Dan Fitzgeraldt5th (.533)

ASSIST-TO-TURNOVER RATIO

	0	Scott Christopherson	G	6-3	200	Fr.	LaCrosse, Wis.
	1	Dominic James	G	5-11	185	Jr.	Richmond, Ind.
(80.0)	2	Maurice Acker	G	5-8	165	So.	Hazel Crest, Ill.
(64.8)	4	Patrick Hazel	F	6-7	220	Fr.	Queens, N.Y.
(70.6)	5	Dan Fitzgerald	F	6-9	220	Sr.	St. Paul, Minn.
(49.7)	10	David Cubillan	G	6-0	175	So.	Maracaibo, Venezuela
(14.67)	12	Dwight Burke	F	6-8	250	Jr.	Brooklyn, N.Y.
(9.83)	21	Lawrence Blackledge	F	6-8	185	Sr.	Carbondale, Ill.
(3.83)	22	Jerel McNeal	G	6-3	200	Jr.	Chicago, III.
(42.1)	23	Wesley Matthews	G	6-5	215	Jr.	Madison, Wis.
(11.33)	32	Lazar Hayward	F	6-6	225	So.	Buffalo, N.Y.
(23.83)	33	Trevor Mbakwe [RS]	F	6-7	240	Fr.	St. Paul, Minn.
th (41)	41	Ousmane Barro	F	6-10	235	Sr.	Dakar, Senegal
	42	Tommy Brice [1]	G	5-11	175	Sr.	Bloomingdale, Ill.
	45	Robert Frozena [1]	G	6-1	165	Fr.	Sherwood, Wis.
0 ppg.)							
7 ppg.)	Head	Coach: Tom Crean (9th	season)				
8 ppg.)	Assista	ant Coaches: Tim Buckle	ey, Benni	e Seltze	er, Buzz	Williams	
	Direct	or of Basketball Operati	ons: Jase	on Rabe	edeaux		
	Coord	inator of Basketball Ope	rations:	Brian I	Barone		
(.588)	RS = 14	vill redshirt in 2007-08.					
	[1] = iı	ndicates walk-on					

He is the 38th player all-time and first since Steve Novak in 2005-06 to reach the mark. James is the seventh player (Travis Diener, Cordell Henry, Scott Merritt, Novak, Dwyane Wade and Brian Wardle) to achieve the benchmark during the Tom Crean era.

2007-08 MARQUETTE ROSTER

HT.

WT.

CL.

POS.

James has started each of his 71 career games at Marquette and owns a career scoring average of 15.0 points per game and has reached double figures in points in 58 of those outings.

Marquette's Jerel McNeal (865) and Wesley Matthews (693) also have legitimate shots at joining the 1,000-point club in 2007-08.

MU Continues Season-Opening Success

The Nov. 10 season-opening victory at the Bradley Center continued a successful trend for Marquette.

The Golden Eagles are 76-15 all-time in campaign lidlifters, including a 76-68 victory over IUPUI to begin the 2007-08 season. MU owns a seven-game winning streak in season openers and has claimed eight of nine during head coach Tom Crean's tenure.

The Golden Eagles had an impressive streak of 29 years in which it started 1-0, dating from 1960-61 to 1988-89. The squad has claimed 16 of its last 17 season openers.

James, McNeal Highlight Talent On Roster

Junior guards Dominic James and Jerel McNeal were both named Preseason First Team All-BIG EAST at the league's media day in late October, continuing a trend of individual recognition established early in the Tom Crean era.

The talented duo has claimed preseason spots on several all-conference teams, including Rivals.com, Blue Ribbon College Basketball Yearbook, Athlon Sports and Lindy's.

James was a First Team All-BIG EAST honoree in 2006-07 and McNeal was tabbed the league's top defensive player as a sophomore.



HOMETOWN

Page 5



Ass	sociated Press Top 25
1.	North Carolina (45) 7-01,769
2.	Memphis (22) 6-01,717
3.	Kansas (2) 7-01,630
4.	Texas (2) 7-01,549
5.	Georgetown (1) 5-01,527
6.	Duke 8-01,429
7.	UCLA 7-11,373
8.	Washington State 7-01,348
9.	Michigan State 6-11,094
10.	Tennessee 7-11,012
11.	Marquette 5-1962
12.	Pittsburgh 7-0938
13.	Butler 7-0893
14.	Louisville 5-1885
15.	Indiana 6-1809
16.	Texas A&M 7-1788
17.	Gonzaga 7-1581
18.	Clemson 7-0564
19.	Oregon 6-1556
20.	Brigham Young 6-1365
21.	Xavier 6-1
22.	Arizona 5-2212
23.	Vanderbilt 7-0177
24.	USC 6-2163
25.	Villanova 5-1151
Othe	ers Receiving Votes

Saint Mary's 104, Miami (FL) 89, Arkansas 61, Wisconsin 57, Virginia 55, Stanford 42, California 30, West Virginia 27, Creighton 21, North Carolina State 17, Kansas State 15, Arizona State 13, Florida 13, Southern Illinois 7, Connecticut 6, Seton Hall 5, George Mason 4, Mississippi 4, Ohio State 2.

ESPN/USA Today Top 25

	1. C C I C C C C C C C C C C C C C C C C					
1.	North Carolina (23) 7-0	753				
2.	Memphis (6) 6-0	746				
3.	Kansas (1) 7-0	717				
4.	Georgetown (1) 5-0	670				
5.	Texas 7-0					
6.	Washington State 7-0					
7.	Duke 8-0	594				
8.	UCLA 7-1					
9.	Pittsburgh 7-0	477				
10.	Michigan State 6-1	437				
11.	Louisville 5-1	422				
12.	Tennessee 7-1	402				
13.	Butler 7-0					
14.	Texas A&M 7-1					
15.	Indiana 6-1					
15.	Marquette 5-1					
17.	Clemson 7-0					
18.	Oregon 6-1					
19.	Gonzaga 7-1	242				
20.	Xavier 6-1	171				
21.	Villanova 5-1	132				
22.	Brigham Young 6-1	124				
23.	Wisconsin 5-1					
24.	Arizona 5-2	58				
25.	Vanderbilt 7-0	49				
Others Receiving Votes						

Others Receiving Votes

Saint Mary's 48, USC 41, Arkansas 27, Stanford 26, Virginia 26, Southern Illinois 24, Miami (FL) 22, California 21, Connecticut 15, Davidson 8, Syracuse 8, Florida 7, Illinois 5, Creighton 5, North Carolina State 4, Rhode Island 3, Kansas State 2, Providence 1, San Diego State 1.

HOW MARQUETTE'S OPPONENTS HAVE FARED								
OPPONENT (DATE)	W	L	LAST GAME	NEXT GAME				
IUPUI (11/10)	5	2	W, 89-77 vs. UMass	12/8 @ W. Illinois				
Utah Valley St. (11/12)	3	4	L, 60-53 vs. Portland St.	12/5 vs. CS-Northridge				
@ Chaminade (11/19)	2	2	W, 74-70 vs. Princeton	12/7 vs. Sonoma St.				
vs. Oklahoma St. (11/20)	3	3	W, 96-71 vs. Washington	12/5 vs. TAMU-CC				
vs. Duke (11/21)	8	0	W, 79-73 vs. Davidson	12/8 vs. Michigan				

	0	0	w, 50-7 i v3. waanington	12/3 13. 17(110-00
vs. Duke (11/21)	8	0	W, 79-73 vs. Davidson	12/8 vs. Michigan
UW-Milwaukee (11/30)	3	4	L, 100-65 @ Marquette	12/6 @ UIC
@ Wisconsin (12/8)	6	1	W, 70-43 vs. Wofford	12/8 vs. Marquette
Sacramento St. (12/15)	1	6	L, 84-58 @ Stanford	12/4 vs. William Jessup
IPFW (12/17)	2	4	W, 106-54 vs. Marygrove	12/6 vs. Southern Utah
Coppin St. (12/21)	3	5	L, 78-50 vs. Morgan St.	12/8 @ Arizona St.
Savannah St. (12/29)	5	6	L, 68-58 @ Northwestern	12/8 @ S. Carolina St.
Providence (1/3)	5	2	L, 77-60 @ Rhode Island	12/9 vs. Brown
@ West Virginia (1/6)	5	1	W, 70-53 vs. Winthrop	12/5 vs. Auburn
Seton Hall (1/8, 2/12)	7	1	W, 85-75 vs. St. Peter's	12/8 @ Penn St.
Notre Dame (1/12, 2/9))	6	2	L, 68-59 vs. Kansas St.	12/8 vs. NIU
@ Louisville (1/17, 2/4)	6	1	W, 47-44 vs. Miami (OH)	12/8 vs. Dayton
@ Connecticut (1/20)	5	2	L, 85-82 vs. Gonzaga	12/6 vs. Northeastern
DePaul (1/26)	2	2	W, 85-70 vs. TAMU-CC	12/8 @ Kansas
USF (1/29)	5	3	W, 75-67 vs. UCF	12/5 @ Richmond
@ Cincinnati (2/2)	4	3	L, 73-54 @ UAB	12/8 @ Illinois St.
Pittsburgh (2/15)	7	0	W, 78-72 vs. Toledo	12/5 @ Duquesne
@ St. John's (2/20)	4	1	L, 66-47 @ Miami	12/15 vs. Niagara
Rutgers (2/23)	5	2	W, 54-50 vs. Princeton	12/5 vs. Lafayette
@ Villanova (2/25)	5	1	W, 87-61 vs. Penn	12/6 vs. LSU
Georgetown (3/1)	5	0	W, 61-49 vs. Fairfield	12/5 vs. Alabama
Florida Gulf Coast (3/4)	3	5	W, 73-70 @ FIU	12/8 @ FAU
@ Syracuse (3/8)	5	2	W, 73-60 vs. Tulane	12/5 @ Virginia
TOTALS	120	65	.648	

"Mr. Basketball" Awards Piling Up At Marquette

"Mr. Basketball" is the highest state honor a prep athlete can receive and three members of the Marquette men's basketball program have claimed that honor during their respective standout careers.

Freshman Scott Christopherson is the most recent player to have earned the honor, claiming the accolade from the Wisconsin Basketball Coaches Association in 2007. Junior guard Wesley Matthews captured the award in 2005 and graduate assistant manager Julian Swartz (Waukesha South) was tabbed the state's best talent in 1999.

Freshman Mbakwe Lost For 2007-08 Campaign

Freshman forward Trevor Mbakwe will miss the 2007-08 season due to an isolated fibular collateral ligament sprain to his left knee.

Mbakwe will redshirt in 2007-08 and have four seasons of eligibility remaining. The St. Paul, Minn., native will have surgery in the coming weeks and immediately begin the rehabilitation process.

Mbakwe's surgery will also allow the opportunity to address a pre-existing condition in the same knee, which has served as a consistent source of pain and would have limited his productivity this season.

Page 6



RESULT BREAKDOWN

Record

						C)	v	e	rall	BE
Home: .										.3-0	0-0
Away: .										.0-0	0-0
Neutral:					•					.2-1	0-0
TOTALS	5	-	-	-	•		-	-	-	.5-1	0-0

Record By Month

Overall	BE
November:	0-0
December:	0-0
January:	0-0
February:	0-0
March:	
TOTALS	

Record By Starting Lineup

James, McNeal, Matthews2-0 Burke, Fitzgerald James, McNeal, Matthews 3-1 Burke, Hayward

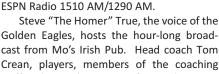
"The Tom Crean Show" television program moves to Time Sports Warner Channel 32 this season, debuting Nov. 8. The Show will air on a



weekly basis at 5 p.m. on Thursday nights.

The 30-minute program is hosted by Dennis Krause and features behind-thescenes access to the Marquette men's basketball program. MILWAUKEE'S

"The Tom Crean Show" radio program airs from 6-7 p.m. CT **R** Monday nights on 1510 DAYS / 1290 NIGHTS



Δ D

staff and special guests are featured. Tentative show dates, subject to change, are Nov. 26, Dec. 3, Dec. 10, Jan. 7, Jan. 14, Jan. 21, Jan. 28, Feb. 11, Feb. 18 and March 3.

BIG EAST To Include All 16 Teams In League Tourney

The Presidents of the BIG EAST Conference voted to include all 16 member institutions in the men's and women's basketball championship tournaments beginning in 2009.

Currently, the top 12 teams in the final regular-season standings advance to participate in the men's and women's championships. The men's championship is held in New York City at Madison Square Garden. The women's championship is held in Hartford, Conn., at the Hartford Civic Center.

The new format will have the teams seeded 9 through 16 meet on the first day of competition. The matchups will be No. 9 vs. No. 16, No. 10 vs. No. 15, No. 11 vs. No. 14 and No. 12 vs. No. 13.

The winners of those four games will meet seeds 5 through 8 on the second day of play. The 9/16 winner will advance to play the No. 8 seed. The 10/15 winner will play the No. 7 seed. The 11/14 winner will meet the No. 6 seed. The 12/13 winner will play the No. 5 seed.

Those four winners will advance to play the top four seeds in the quarterfinal round. Thus, the top four seeded teams still will not play until the quarterfinals, which occurs in the current 12-team format.

Marguette Tabbed Third In Preseason Coaches Poll

The Marquette University men's basketball team has been picked to finish third in the league according to the 2007-08 BIG EAST Preseason Coaches' Poll. The Golden Eagles collected 191 points, just behind preseason co-favorites Georgetown and Louisville, which each earned 217 points in the balloting. Fourth-place Pittsburgh received 170 points. The league's 16 head coaches did not place their own teams on their respective ballots.

James Named To Wooden Watch List

Marquette University junior Dominic James has been named to the preseason watch lists for both the John R. Wooden Award and Naismith Trophy, which honor the nation's top collegiate talent.

The Richmond, Ind., native, who was recently named to the Preseason All-BIG EAST Team, is one of 50 players to make the cut for the Wooden Award. The listing includes eight players from the BIG EAST Conference.

The list is composed of 50 student athletes who, based on last year's individual performance and team records, are the early frontrunners for college basketball's most coveted trophy. These top 50 candidates are comprised of returning players. Transfers, freshmen, and medical redshirts are not eligible for this preseason list, but will be evaluated and considered for both the Midseason Top 30 list and the National Ballot.

Marguette's Relationship With Brand WADE Easy To See



The 2007-08 campaign will be Marquette's first as the flagship collegiate program of Converse's Brand WADE.

Developed by former Golden Eagle standout and current Miami Heat star Dwyane Wade, the shoe and clothing line distinguishes Marquette from every other program in the NCAA's.

For the next six seasons, Converse will outfit the Golden Eagles with game, practice and off-court apparel including jerseys, performance shorts, warm-ups, sweat suits, shooting shirts and t-shirts that feature both the Converse star and WADE logos.

Page 7





tom|CREAN

Head Coach | Ninth Season | Central Michigan, 1989 | 170-87 (66.1)

79-49 (61.7) in league play 114-25 (82.0) at Bradley Center 35-48 (54.2) on the road 19-13 (59.3) at neutral sites 4-4 (50.0) 4-8 (33.3)

Air Force

Michigan State

Crean's Career Record

vs. All Opponents

| Minnesota

1-0

in NCAA Tourney in league tourneys

0-2

In Tom Crean's eight seasons, Marquette has averaged over 20 wins a year, won a conference championship and made seven postseason appearances, highlighted by the 2003 Final Four, the program's third appearance all-time and first since 1977.

He is a two-time recipient of the Ray Meyer Conference USA, NABC District XI and USBWA District V Coach of the Year awards, and in 2003 won the Coach Clair Bee Award as well as being named a finalist for the Naismith National Coach of the Year Award.

Crean's 65.7 winning percentage and 165 victories place him third in both categories all-time at Marquette.

National Recognition

Crean's revival of Marquette's storied basketball program has not gone unnoticed by the national pollsters as the Golden Eagles have spent 62 weeks in the rankings since November 2001.

Prior to first appearing during Crean's tenure in the AP Top 25 on November 27, 2001,

Marguette had been ranked for just 24 weeks the previous 15 seasons.

Marquette's consecutive year-end rankings in 2002 and 2003 were the first time for the program in a quarter century, and on March 4, 2003, the school earned its highest ranking since 1978 by reaching No. 8 in the AP poll, which the team matched in 2006-07.

Player Development

Personally driven by an intense commitment to improve, Crean has structured a program at Marguette that focuses heavily on individual instruction and has allowed his players to stay ahead of the competition.

The development of Golden Eagle players under Crean's tutelage can best be illustrated by the program's representation with international basketball this past summer. Current players Dominic James, Wesley Matthews and Jerel McNeal were all invited to tryouts for USA Basketball to represent the country at the 2007 Pan American Games. Recognized among the top young talent in collegiate basketball, Marquette's trio of selections was the most of

Tom C	rean's	Year-	by-Year Coaching Résumé
AS A HEAD	COACH AT	MARQUET	ITE UNIVERSITY
Year	Record	Conf.	Notes
2006-07	24-10	10-6	NCAA First Round; CBE Classic Title
2005-06	20-11	10-6	NCAA First Round; Great Alaska Shootout Title
2004-05	19-12	7-9	NIT First Round
2003-04	19-12	8-8	NIT Quarterfinals
2002-03	27-6	14-2	C-USA Reg. Season Champ., NCAA ,Final Four
2001-02	26-7	13-3	2nd place, C-USA American Div., NCAA Tourn.
2000-01	15-14	9-7	3rd place, C-USA American Div.
1999-00	15-14	8-8	4th place, C-USA American Div., NIT
AS AN ASSIS	STANT		
School	Year	Record	Notes
Michigan St.	98-99	33-5	Big Ten Reg. Season and Conf. Champ., NCAA, Final Four
Michigan St.	97-98	22-8	Big Ten Reg. Season Champ., Sweet 16
Michigan St.	97-98	17-12	NIT
Michigan St.	95-96	16-16	NIT
Pittsburgh	94-95	10-18	_
W. Kentucky	93-94	20-11	NCAA Tournament
W. Kentucky	94-95	26-6	Sun Belt Tournament Champ., Sweet 16
W. Kentucky	91-92	21-1	NIT
W. Kentucky	90-91	14-14	_
Michigan St.	89-90	28-6	Big Ten Champ., NCAA Tournament, Sweet 16

AILLOICE	1-0	wiinnesota	0-2
Appalachian State		Missouri	1-0
ArkLittle Rock	1-0	Morgan State	1-0
ArkPine Bluff	1-0	Morris Brown	1-0
Arizona	0-2	Nebraska	1-1
Alabama	0-1	North Carolina	0-1
Baylor	0-1	North Dakota St.	0-1
Boise State	1-0	Notre Dame	3-2
Cal StNorthridge	1-0	Northern Michigan	1-0
Canisius	1-0	Northwestern St.	1-0
Centenary	1-0	Oakland	3-0
Chaminade	1-0	Oklahoma St.	1-0
Charlotte	4-6	Oral Roberts	1-0
Chicago State	2-0	Pittsburgh	4-2
Cincinnati	5-7	Providence	2-1
Connecticut	2-0	Rice	1-0
Coppin State	3-0	Rutgers	1-1
Dayton	1-3	Sacred Heart	1-0
Detroit	1-0	St. John's	3-0
	11-4	Saint Louis	9-3
Delaware State	3-0	Sam Houston St.	2-0
Delaware State	3-0 1-1	San Francisco	1-0
East Carolina	4-2		2-0
		Savannah State	
Eastern Illinois	1-0	Seton Hall	2-0
Eastern Michigan	1-0	South Alabama	0-1
Eastern Washingto		South Carolina	1-0
Elon	1-0	South Dakota St.	2-0
Florida A&M	1-0	Southern Miss	3-2
Fordham	1-0	Syracuse	0-1
Georgetown	1-2	Tennessee	1-0
Gonzaga	1-0	TCU	2-4
Grambling	2-0	Texas-San Antonio	
Hampton	1-0	Texas Southern	1-0
Hillsdale Coll.	1-0	Texas Tech	1-0
Holy Cross	1-0	Toledo	1-0
Houston	4-2	Tulane	6-1
Idaho State	1-0	Tulsa	0-1
Illinois State	1-0	UAB	3-4
Indiana	1-0	USF	6-0
Iowa State	0-1	Utah Valley	1-0
IPFW	1-0	Valparaiso	3-0
IUPUI	1-0	Villanova	2-1
Kansas	0-1	Wake Forest	1-1
Kent State	1-0	West Virginia	1-1
Kentucky	1-0	Western Carolina	2-0
Lewis	1-0	Western Michigan	1-1
Louisville	8-8	Winthrop	0-1
Loyola (III.)	1-0	Wisconsin	2-6
UMBC	1-0	UW-Milwaukee	1-0
Massachusetts	1-0	Wofford	1-0
Memphis	1-0	Xavier	1-2
Minis	1-4	Λανισι	1-2

any squad in the nation. Teammate David Cubillan was tabbed to the Venezuelan National Team to represent his home country in Olympic qualifying events.

0-1

Marquette alumni are scattered across the globe enjoying success in the world of professional basketball; including several current players in the National Basketball Association. Dwayne Wade (Miami), Travis Diener (Indiana) and Steve Novak (Houston) are all featured on NBA rosters, with Wade owning a world championship ring with the Heat.

Page 8

Through eight seasons, Golden Eagles players have earned 19 All-Conference selections and the program's first conference player of the year award, when Dwyane Wade won Conference USA's top honor in 2003. Wade also went on to become the first Marquette player since 1978 to be named an Associated Press First Team All-America and finalist for the John R. Wooden Award.

The 2007 season saw a pair of Golden Eagles rated among the league's best. Sophomore guard Dominic James was tabbed first team all-league and classmate Jerel McNeal was named the BIG EAST Defensive Player of the Year. He also claimed a spot on the all-conference second team.

In 2006, Steve Novak was one of four unanimous selections to the All-Big East first team. Novak was selected 32nd overall by the Houston Rockets in 2006 NBA Draft.

In 2005, Travis Diener joined Wade as players under Crean's mentoring who earned All-American and All-Conference honors, as well as going on to be selected in the NBA Draft.

Marquette basketball has been represented on national player of the year balloting in each of the last six seasons.

Fan Support and Television Exposure

Crean's passion and commitment on the court has paid dividends off of it. The program has set total attendance records four times, and since 1999 has drawn nearly two million fans.

Students on the Milwaukee campus have flocked to the Bradley Center in record numbers, making it one of college basketball's best environments. Marquette has finished among the nation's top-25 in average attendance in each of the last six seasons, including a clip of 15,345 per game in 2006-07 to rank 14th overall.

Overall, attendance has increased 70-percent and the top 10 crowds of all-time have occurred during Crean's tenure (all coming since 2002). Marquette's elevated status nationally has made it a favorite of television. Crean's squad has had 87 games televised nationally on network or cable since 2001.

Career Overview

Crean was named the 15th head coach in Marquette basketball history on March 30, 1999.

Before arriving in Milwaukee, Crean served on the Michigan State basketball staff for four seasons, holding the position of associate head coach for the last two. During that time, the Spartans compiled an 88-41 record and made four consecutive postseason appearances, including a trip to the 1999 Final Four. Michigan State's recruiting coordinator; Crean was instrumental in bringing two-time Big Ten Player of the Year Mateen Cleaves and 2000 John R. Wooden Award finalist Morris Peterson to East Lansing.

Prior to his tenure at Michigan State, Crean spent the 1994-95 season as an assistant coach at Pittsburgh and served as the associate head coach at Western Kentucky from 1990 to 1994. Crean got his start in coaching on the Division I level in 1989-90, serving on Jud Heathcote's staff at Michigan State.

A native of Mount Pleasant, Mich., Crean earned his bachelor's degree in parks and recreation with a minor in psychology from Central Michigan in 1989. While pursuing his degree, Crean coached basketball at Alma College and Mount Pleasant High School.

Tom Crean vs. Ranked Opponents

Marquette is 18-24 (42.8) against ranked opponents, including 8-9 (47.0) against the Top 10, under Tom Crean. All-time, Marquette is 90-131 (40.7) against ranked opponents, including a 32-81 (28.3) record against the Top 10. Marquette was 5-2 against the top-25 and 2-0 against the top 10 in 2006-07. *Rankings listed from the AP poll.*

1999-2000

1999-2000 Jan. 8, 2000 Jan. 12, 2000 Jan. 15, 2000 Jan. 23, 2000	at #3 Cincinnati 67, Marquette 48 Marquette 69, at #21 DePaul 48 Marquette 66, #25 Louisville 64 (OT) #1 Cincinnati 72, Marquette 60
2000-01 Dec. 23, 2000 Jan. 13, 2001	#16 Wisconsin 52, Marquette 47 at #9 North Carolina 84, Marquette 54
2001-02 Nov. 23, 2001 Dec. 29, 2001 Feb. 2, 2002 Feb. 22, 2002 March 9, 2002	Marquette 50, #20 Indiana 49 (Great Alaska Shootout) at #25 Wake Forest 64, #19 Marquette 59 Marquette 74, #4 Cincinnati 60 at #4 Cincinnati 63, #9 Marquette 62 #5 Cincinnati 77, #13 Marquette 63 (C-USA Tournament)
2002-03 Feb. 9, 2003 Feb. 15, 2003 Feb. 27, 2003 Mar. 22, 2003 Mar. 27, 2003 Mar. 29, 2003 Apr. 5, 2003	 #15 Marquette 68, #14 Wake Forest 61 #2 Louisville 73, #11 Marquette 70 #10 Marquette 78, at #11 Louisville 73 #9 Marquette 101, #24 Missouri 92 (OT, NCAA Tournament) #9 Marquette 77, #4 Pittsburgh 74 (NCAA Tournament) #9 Marquette 83, #1 Kentucky 69 (NCAA Tournament) #6 Kansas 94, #9 Marquette 61 (NCAA Final Four)
2003-04 Dec. 1, 2003 Dec. 13, 2003 Dec. 20, 2003 Jan. 14, 2004 Jan. 31, 2004 Mar. 6, 2004	#24 Marquette 71, #23 Notre Dame 58 at #9 Arizona 85, #22 Marquette 75 at #22 Wisconsin 62, #23 Marquette 58 #10 Cincinnati 85, at #21 Marquette 73 Marquette 77, at #4 Louisville 70 at Marquette 81, #25 Louisville 80
2004-05 Dec. 11, 2004 Dec. 18, 2004 Jan. 26, 2005 Feb. 17, 2005 Feb. 24, 2005	at Marquette 63, #24 Wisconsin 54 #15 Arizona 48, at Marquette 43 at #12 Louisville 99, Marquette 52 #12 Louisville 64, at Marquette 61 at #24 Cincinnati 80, Marquette 68
2005-06 Jan. 3, 2006 Jan. 14, 2006 Jan. 28, 2006 Feb. 6, 2006 Feb. 16, 2006 Feb. 18, 2006 Mar. 9, 2006	at Marquette 94, #2 Connecticut 79 at #16 West Virginia 104, Marquette 85 at #12 Pittsburgh 77, Marquette 71 at #4 Villanova 72, Marquette 67 at Marquette 57, #17 Georgetown 51 at Marquette 84, #9 Pittsburgh 82 #23 Georgetown 62, Marquette 57 (BIG EAST Tournament)
2006-07 Nov. 21, 2006 Dec. 9, 2006 Jan. 10, 2007 Jan. 13, 2007 Jan. 21, 2007 Feb. 10, 2007 Mar. 3, 2007 Mar. 8, 2007	#13 Marquette 73, #9 Duke 62 #11 Wisconsin 70, #20 Marquette 66 Marquette 73, #24 Connecticut 69 Marquette 81, #21 West Virginia 63 #24 Marquette 77, #6 Pittsburgh 74 OT #22 Georgetown 76, #11 Marquette 58 #20 Marquette 75, #12 Pittsburgh 71 #13 Pittsburgh 89, #18 Marquette 79
2007-08 Nov. 21, 2007	#11 Marquette 73, #13 Duke 77
(Companying Top 10	

(Games vs. Top 10 In Bold)





scott|christopherson

Freshman 6-3 | 200 Guard

LaCrosse, WI LaCrosse Aquinas HS



dan fitzgerald

Senior 6-9 | 220 Forward St. Paul, MN

St. Thomas HS/Tulane



jerel|mcneal



Chicago, IL Hillcrest HS



ousmane|barro Senior 6-10 | 235 Forward Dakar, Senegal

Chicago Julian HS



dominic|james

Junior 5-11 | 185 Guard Richmond, IN Richmond HS




david|cubillan

Sophomore 6-0 | 175 Guard Mara Caibo, Venezuela St. Benedict's Prep




wesley|matthews





tommy|brice Senior 5-11 | 175 Guard Bloomingdale, IL





maurice|acker



Hillcrest HS/Ball State



dwight|burke

Junior 6-8 | 250 Forward Brooklyn, NY St. Benedict's Prep



lazar hayward



Notre Dame Prep



tom crean Head Coach Ninth Season



patrick|hazel



Forward Queens, NY Blair Academy



lawrence|blackledge

Senior 6-8 | 185 Forward

Carbondale, IL Carbondale HS/Southwestern IL Coll.



trevor|mbakwe

St. Paul, MN



6-7 | 240 Forward

St. Bernard's HS

Pronunciation Guide

Dominic James David Cubillan



dom-in-eek dah-veed coo-bee-yahn juh-rell lah-zahr m-bahk-we ooze-mahn bare-oh

Page 10

Northern State (exhibition)55Marquette83

MILWAUKEE (AP) -- Lazar Hayward had a game-high 17 points and Wesley Matthews added 16 to lead No. 11 Marquette to a 83-55 exhibition victory over Northern State on Sunday night.

Hayward was 6 for 10 from the floor to go with four rebounds, three assists and two steals in only 15 minutes.

Matthews shot 5 for 7 and added two steals and two assists. Marquette made just 68.2% of its free throws (30-44) but forced 31 turnovers.

The Golden Eagles return their topseven scorers from last season's team, which lost to Michigan State in the first round of the NCAA Tournament.

Northern State missed its first 13 3pointers until Craig Nelson made one with 9:51 left in the game.

Marquette led, 38-30, after a sluggish first half. But the Golden Eagles took control in the final 20 minutes.

The first half was an offensive struggle for both teams.

Northern State missed all eight 3-pointers, and Marquette shot just 55.2% from the free-throw line (16-29).

IUPUI

Marquette

MILWAUKEE (AP) -- Marquette took its time against IUPUI.

68

76

Jerel McNeal scored 20 points to lead the No. 11 Golden Eagles to a 76-68 comeback victory over IUPUI on Saturday night in the season opener for both teams.

Marquette trailed 48-43 with 13 minutes left after IUPUI used a 17-2 run to erase a 10-point lead for the Golden Eagles shortly after halftime.

Marquette responded with a 23-8 run over the next 9 minutes to seal the victory. IUPUI trailed by one with 8 minutes left, but Wesley Matthews hit a 3-pointer and the Jaguars got no closer than four the rest of the way.

Dominic James added 12 points for Marquette, and Lazar Hayward had 11. Marquette shot 55.1 percent (27-for-49) from the field, including 60 percent in the first half.

George Hill led the Jaguars with 19 points and Gary Patterson added 15. Billy Pettiford had 14 points, eight assists, and seven rebounds.

Marquette fell behind 10-4 early but led 39-31 at halftime.

Marquette made 8-of-9 free throws in the final 22 seconds to seal it.

	10-3-1-12
Utah Valley	55
Marquette	66

MILWAUKEE (AP) -- Dominic James scored 13 points, including the 1,000th of his career, and Marquette (No. 11 ESPN/USA Today, No. 10 AP) shook off a halftime deficit to beat Utah Valley 66-55 on Monday night.

James hit a 3-pointer with 4:20 to play that gave the Golden Eagles (2-0) a 57-50 lead. Joe Walker of Utah Valley hit one free throw, and Marquette's Wesley Matthews responded with a lean-in jumper that made it 59-51 with 4:20 remaining.

Dwight Burke and David Cubillan both added 12 points for Marquette and Lazar Hayward had 11.

Ryan Toolson was 5-for-9 from 3-point range and scored 20 points for Utah Valley (0-2).

With a free throw earlier in the second half, James became the 38th player in school history to score 1,000 points. James, who flirted with an early entry to the NBA draft in the offseason but decided to return to Marquette, needed nine points entering the game.

Northern Nov. 4, 2007	n St	. 55	, Ma		uet ⁄iil∿				W	/is.
NORTHERN ST. min		3fg-a	ft-a		ast		bk		pf	pts
Kevin Ratzsch	5-15	0-4	2-2	4	0	8	2	4	2	12
Dan Magrino15	3-3	0-0	1-1		1	2	1	0	1	7
Jordan King	1-3	0-2	0-0		3	3	0	1	2	2
Craig Nelson12	1-3	1-2	0-0		0	3	0	0	5	3
Mitch Boeck	4-8	0-3			1	4	0	2	1	9
Luke Wicks	0-3	0-2	2-2	6	2	2	0	1	4	2
Derek Hoellein16	1-4	1-4	0-0		1	0	0	1	3	3
Dan DeWitt	0-3	0-3		4	2	6	0	1	1	1
Levi Hamilton13	2-4	0-2	5-5		0	1	0	0	1	9
Robert Thomas13	1-2	0-0			0	2	0	0	4	4
Marty Gregor	0-1	0-0	3-4	4	0	0	0	0	4	3
Team				4						
Totals	18-49	2-22	17-20	38	10	31	3	10	28	55
MARQUETTE min		3fg-a		reb	ast		bk		pf	pts
Dan Fitzgerald21	1-5	0-2	0-0	2	2	2	0	0	3	2
Dwight Burke18	0-4	0-0	2-6	6	0	0	1	5	1	2
Dominic James20	3-8	0-2	6-8		1	1	0	3	1	12
Jerel McNeal	3-7	1-1			1	1	0	3	1	8
Wesley Matthews24	5-7	0-1	6-7		2	0	0	2	2	16
Scott Christopherson .11	1-2	1-2	0-0		1	0	0	1	0	3
Maurice Acker	2-5	1-2	4-5	0	4	2	0	2	0	9
Patrick Hazel 6	0-1	0-0	0-0	3	0	0	0	0	2	0
David Cubillan 18	1-6	0-3	2-2	1	0	1	0	0	1	4
Lawrence Blackledge .9	2-4	0-1	2-2	3	1	1	0	1	1	6
Lazar Hayward15	6-10	0-1	5-7	4	3	1	0	2	2	17
Ousmane Barro16	1-2	0-0	2-6	3	0	1	0	0	3	4
Tommy Brice 1	0-1	0-1	0-0	0	0	0	0	0	0	0
Team				0						
Totals	25-62	3-16	30-44	35	19	13	2	20	18	83
Halftime: MU 40-		Dead								-1.
Technicals: Nor		Offi			d H				P	aul
Janssen, Todd Will	iams	. At	tend	land	:e:	12,	99	7.		

IUPUI 68, Marquette 76 Nov. 10, 2007 Milwaukee, Wis.
 reb
 ast
 to
 bk
 st
 pf
 pts

 1
 1
 0
 0
 0
 3
 6
 fg-a 3fg-a 3-7 0-0 **ft-a** 0-0 min Jon Avery ... Billy Pettiford .36 3-7 1-4 3-6 8 5 1 1 3 14 6-9 0 0 1 19 George Hill . .30 4-4 5 2 4 0 5 4 Garv Patterson .40 5-11 3-6 2-2 3 0 15 Austin Montgomery . .38 5-10 1-2 2-2 5 2 0 2 3 2 13 0 0 0 0 LeRoy Nobles .9 .5 0-0 0-0 1-2 0 2 0-0 0-0 0_0 Ō ñ 0 0 Drew Conner . .5 0-1 0 0-1 John Ashworth 0-0 0 0 12-16 8-17 20 18 MARQUETTE
 min
 fg-a
 3fg-a

 ..19
 2-5
 2-5

 ..16
 1-2
 0-0
 ft-a reb ast to bk st pf pts Dan Fitzgerald ... Dwight Burke19 0 0 2 2 2 2 0-0 Ó 0 0 0-3 1-2 2 4 4 3 1 Dominic James .31 3-7 6-7 3 2 1 2 1 1 12 Jerel McNeal Wesley Matthews . 33 8-11 3-4 0 20 4-6 4 10 .28 1-3 1-2 1 .12 1-2 0-1 0 0 Maurice Acker 1-2 1 2 3 9 1-1 David Cubillan . .23 3-9 2-8 3 0 Lazar Hayward16 4-5 Ousmane Barro22 1-2 0 0 2 2 0 2 0-1 3-3 0 2 11 2 0-0 1-2 3 26 14 15 Halftime: MU 39-31. Dead Ball Rebounds: IUPUI 3-2. Technicals: None. Officials: Mike Kitts, Gary Prager, Michael Stephens. Attendance: 13,991.

beyond THE BOX SCORE Marquette shot an amazing 80 percent (20-of-25) from the field on attempts inside the 3-point line, including 32 points in the paint.

Utah V Nov. 12, 2007	alley	/ 55	, Ma		ieti ∕iil∿			е,	M	/is.
UVU mi		3fg-a	ft-a	reb	ast		bk		pf	pts
Richard Troyer24		4-7	0-0	6	0	1	0	0	2	12
Jordan Brady3	5 2-9	0-1	0-0		1	3	1	0	1	4
Joe Walker		0-0	2-4		1	3	0	0	4	6
Ryan Toolson3		5-9	1-2	3	2	4	0	0	2	20
Josh Olsen1		0-1	0-0		3	2	0	0	3	0
Jabir Jinna2		1-3	2-4		1	3	0	1	0	7
Kevin Woods		0-0	0-0		0	0	0	0	1	0
Jordan Swarbrick		0-0	0-0	1	0	0	0	0	0	0
Matt Komenda1		0-0	0-1	8	2	0	0	1	0	4
Brian Anderson		0-1	0-0	0	0	1	0	0	0	0
Brett Ravenberg1		0-0	0-0	0	0	0	0	0	3	2
Team				1						
Totals	. 20-55	10-22	5-11	33	10	17	1	2	16	55
MARQUETTE min	ו fg-a	3fg-a	ft-a	reb	ast	to	bk	st	pf	pts
Dan Fitzgerald1	3 1-4	1-4	2-2	5	2	0	0	0	0	5
Dwight Burke24	4 5-6	0-0	2-2	8	0	1	0	0	3	12
Dominic James3	1 4-11	2-4	3-4		1	0	0	2 2	2 3	13
Jerel McNeal	3-14	0-1	1-4		2	3	1		3	7
Wesley Matthews 2	9 3-6	0-2	0-0		3	2 2	0	0	3	6
Maurice Acker		0-1	0-0				0	1	2	0
David Cubillan 1	9 4-8	2-6	2-2			0	0	1	1	0
Lawrence Blackledge .	6 0-0	0-0	0-0		0	0	0	1	1	0
Lazar Hayward	4 5-7	0-1	1-2	5	1	1	1	0	0	11
Ousmane Barro1	4 0-0	0-0	0-0	0	0	1	0	1	4	0
Team				2						
Team Totals	. 25-57	5-19	11-16	39	13	11	2	9	18	66
Halftime: UVU 34-32. Dead Ball Rebounds: MU 3- 2. Technicals: None. Officials: Bob Donato, James Breeding, Chris Beaver. Attendance: 12,992.										



Page 11

Chaminade63No. 11/13 Marquette74

MLAHAINA, Hawaii (AP) -- Jerel McNeal scored eight of his 22 points in a late 11-2 run that let No. 11 Marquette hold off upset-minded Chaminade 74-63 on Monday in the opening round of the EA Sports Maui Invitational.

McNeal keyed the deciding run with a tip-in of a missed free throw and three baskets on the break to let the Golden Eagles get some breathing room and avoid the upset.

Lazar Hayward added 15 points for Marquette, which is making its first appearance on Maui, while Dominic James and David Cubbilan both had 11.

McNeal finished 10-for-14 from the field.

Makro Kolaric had 19 points and 14 rebounds for the Silverswords (1-1), while Rodrick Johnson added 13 points.

The Silverswords got within three points for the third time in the second half when Johnson's turnaround jumper with 6:46 left made it 58-55. That's when McNeal took over with his athleticism.

He tipped in the miss of a free throw by Hayward to start the big run, then came up with some acrobatics to close it out.

Oklahoma State No. 11/13 Marguette

LAHAINA, Hawaii (AP) -Marquette defended and hustled its way into the championship game of the EA Sports Maui Invitational.

61

91

Jerel McNeal had 20 points and Dominic James added 18 to lead the 11thranked Golden Eagles in a never-in-doubt 91-61 semifinal victory over Oklahoma State on Tuesday night.

The Golden Eagles opened the game with a 13-2 spurt over the first four minutes. The Cowboys just didn't look ready for the intense defense Marquette threw at them. The Golden Eagles had hands reaching and swiping everywhere as they contested each pass as well as each shot.

Oklahoma State missed six of its first seven shots and turned the ball over four times in the opening burst and it stayed that way throughout the first half as Marquette took a 46-28 lead.

The Cowboys were 1-for-11 from 3point range in the opening half and 10 of Marquette's 22 rebounds were on the offensive end.

Wesley Matthews added 13 points for Marquette, which played three guards, and sometimes four, a move that certainly helped their defensive intensity.

No. 13/10 Duke	77
No. 11/13 Marquette	73

LAHAINA, Hawaii (AP) -Duke claimed the championship of the EA Sports Maui Invitational with a 77-73 victory over Marquette.

Duke took a 67-61 lead with 6:03 to go on a low move by Lance Thomas off a pass from Singler, his only assist of the game.

The lead was six one more time, before Maurice Acker hit a 3 for the Golden Eagles and Ousmane Barro made one of two free throws to get Marquette within 69-67 with 4:42 left.

The Golden Eagles were within 75-73 with 33 seconds left on a layup by Jerel McNeal.

Singler grabbed a loose ball and was fouled. He made the first free throw and Marquette called a timeout, trying to freeze the freshman.

Marquette fought off foul trouble in the second half and the Golden Eagles were called for 27 fouls, nine more than Duke.

Marquette's Dominic James had 12 points on 4-for-16 shooting.

"In the first half I kind of had it going but it was nothing they did," James said. "A lot of the missed shots were layups, shots I usually make. Unfortunately I didn't in the second half."

Chamin Nov. 19, 2007	ade	e 63,	Ма	rqı				н	aw	/aii
CHAMINADE min Rodrick Johnson 19 Stewart Kussler 36 Marko Kolaric 37 Hayden Heiber 29 Bussey Ellis 28 Patrick Collier 7 LaMarr Hunt 27 Mike Green 8 Dan Wendt 9	5-13 4-9 9-13 1-6	~ -	3-6 0-0 1-1 6-7 0-1 0-0 0-0	6 5 14 6 0 3 5 1 1	ast 0 1 2 2 2 0 1 0 0	2 2 2 3 7 0	bk 0 2 0 0 0 0 0 0 0 0 0	st 0 0 2 1 0 0 0 0 0	pf 4 3 0 4 0 3 3 0	pts 13 8 19 8 0 0 8 0 7
Team Totals			12-17	2 43	8	19	2	3	21	63
MARQUETTE min Dwight Burke12	fg-a	3fg-a		reb	ast		bk		pf	pts
Dwight Burke12		0-0	0-0		0	1	0	0	3	4
Lazar Hayward33	6-11	0-1			1	1	1	1	2	15
	4-12	0-4	• •		2		0	3	1	11
Jerel McNeal		0-2			0	2	0	2	3	22
Wesley Matthews31	1-6	0-1			0	3	0	1	4	6
Maurice Acker8		0-2			1	1	0	0	1	0
Dan Fitzgerald15		0-0			0	1	0	0	3	0
David Cubillan		2-6			2	1	0	3	0	11
Lawrence Blackledge .2	0-0	0-0			0	0	0	0	0	0
Ousmane Barro20	1-2	0-0	3-4	9	0	1	2	4	2	5
Team				2						
Totals	27-58	2-16	18-25	32	6	11	3	14	19	74
Halftime: MU 39- Technicals: None Brill, Doug Sirmon	e. O	fficia	als: E	Bern	ard	Cli				

Oklahom Nov. 20, 2007	na S	it. 6'	1, M	arq					av	vaii
OKLAHOMA ST. min	fg-a	3fg-a	ft-a	reb	ast	to	bk		pf	pts
Marcus Dove	1-3	0-1	0-0	3	0	4	1	2	4	2
Ibrahima Thomas15	0-5	0-1	0-1		0	1	1	0	1	0
Terrel Harris	7-13	0-4	3-3		1		0	3	4	17
Obi Muonelo	2-7	0-4	0-0		1		1	0		4
James Anderson31	4-10	2-4	4-5		1	4	2	1		14
Byron Eaton11		0-1	2-2		2	1	0	1	3	2
Anthony Brown11	5-6	0-1	1-4		0	0	0	0	1	11
Tyler Hatch	2-4	1-3	0-0	7	1	2	0	1	2	5
Martavius Adams 11	0-1	0-0	0-0	1	0	2	0	0	3	0
Nick Sidorakis4	0-1	0-0	1-2	1	1	0	0	0	0	1
Brad Garrett9	2-6	1-4	0-1	3	0	0	0	0	0	5
Marshall Moses4	0-0	0-0	0-0	1	0	0	0	0	0	0
Team				0						
Team Totals	23-59	4-23	11-18	28	7	19	5	8	21	61
MARQUETTE min	fa-a	3fg-a	ft-a	reb	ast	to	bk	st	pf	pts
Dwight Burke18	0-1	0-0	1-2	1	0	3	1	3	3	1
Lazar Hayward30	2-8	0-1	3-3	4	1	4	2	4		7
Dominic James27	5-11		4-4	1	5	4	1	2		18
Jerel McNeal	7-14	1-2	5-8	5	3	0	0	1	3	20
Welsey Matthews25	4-6		5-5	4	0	3	0	1	4	13
Maurice Acker16	3-6	1-2	0-0		2	2	0	0	3	7
Patrick Hazel4	0-0	0-0	0-0	3	0	0	0	0	0	0
Dan Fitzgerald10	3-4	3-4	1-2	3	0	0	0	1	2	10
David Cubillan	4-5	2-2	0-0	2	1	2	0	0	0	10
Lawrence Blackledge .4	0-0	0-0	0-0	1	0	0	1	0	0	0
Ousmane Barro18		0-0	1-2	10	2	1	1	0	5	5
Tommy Brice1	0-0	0-0	0-0	0	0	0	0	0	0	0
Team				7						
Totals	30-57	11-17	20-26	43	14	19	6	12	23	91
Halftime: MU 46- Technicals: Nor		Dead Offi								

Dul Nov. 21, 2007	ke 77	', Ma	arqı	iett			ui,	н	av	vaii
DUKE mi		3fg-a		reb	ast		bk			pts
Kyle Singler	7 7-11	3-5	8-8	7	1	3	0	0	2	25
Lance Thomas3		0-0	2-4		0	0	1	0	1	10
Greg Paulus3		3-6	0-1		3	3	0	0	3	9
Gerald Henderson2		0-0	3-4		0	2	1	0	4	7
DeMarcus Nelson3		0-1	4-8		4	3	0	1	4	16
Nolan Smith1		0-1			1	1	0	0	0	4
Taylor King		0-0	0-0		0	0	0	1	0	0
Jon Schyer2		0-2	0-0	4	2	2	0	0	2	2
Brian Zoubek		0-0	0-0	3	1	0	0	0	0	4
Team				3						
Totals	. 26-52	6-15	19-27	37	12	14	2	2	16	77
MARQUETTE mi	n fg-a	3fg-a		reb	ast		bk			pts
Dwight Burke 1	1 1-3	0-0	0-1	2	0	0	0	0	2	2
Lazar Hayward2		1-1			0	2	0	0	4	
Dominic James2		0-3	4-6		3	2	0	1		12
Jerel McNeal	0 4-7	0-2	3-4		4	3	0	1		11
Wesley Matthews3		1-2			2	2	1	2	3	12
Maurice Acker 1		1-1			3	2	0	2	1	5
Dan Fitzgerald1		2-2	0-0		0	0	0	0	4	6
David Cubillan 2	1 2-4	2-4	0-0		2	0	0	1	2	6
Ousmane Barro2	8 2-6	0-0	1-2	5	1	0	2	0	3	5
Team				5						
Totals	. 26-57	7-15	14-20	29	15	11	3	7	27	73
Halftime: Duke 3-2. Technicals Ed Hightower, Te	s: No	ne.	Offi	cial	s: S	co	tt 1	The	orn	



Page 12

	(0)
	C.

Milwaukee	65
No. 13/14 Marquette	100

MILWAUKEE (AP) - Dominic James scored 22 points and backcourt mate Jerel McNeal added 16 to power No. 13 Marquette to a 100-65 rout of UM-Milwaukee.

Lazar Hayward scored 19 points and David Cubillan 12 for the Golden Eagles.

James and McNeal scored the first two baskets of the second half to boost Marquette's lead to 54-33.

Ricky Franklin scored 14 points and Deion James 10 for the Panthers (3-4), who played a ranked team for the first time this season. They've lost three straight and four of five.

UW-Milwaukee hung close early and managed to tie it at 13 with 12:35 left in the first half. But the Golden Eagles went into halftime on a 15-3 run to lead 50-33.

Marquette won the game in the first half with superior shooting. The Golden Eagles made 18-of-34 shots from the field (52.9 percent) and were devastating from long range, hitting 8-of-17 from beyond the arc.

The two teams had not played each other since Dec. 8, 1998, when the Golden Eagles won 77-56 and UW-Milwaukee coach Rob Jeter was an assistant under then-Marquette coach Mike Deane.

Milwauk Nov. 30, 2007	(ee	65,	Mar		ette ⁄lilw				W	/is.
UWM min	fg-a	3fg-a	ft-a	reb	ast	to	bk	st	pf	pts
Paige Paulsen	2-7	0-2	0-0	2	0	1	0	0	1	4
Torre Johnson16	3-4	0-0		2	2	3	0	1	5	7
Deonte Roberts 26	2-4	0-0	4-5		1	3	0	0	3	8
Ricky Franklin	4-11	2-6	4-4		4	1	0	0	4	14
Allan Hanson18	0-3	0-2	0-0		1	2	0	1	3	0
Charlie Swiggett7	0-2	0-0	0-1		0	0	0	0	0	0
Deion James	4-5	2-3	0-1		0	1	0	1	1	10
Roman Gentry13	2-4	0-1	0-0	1	1	0	0	0	0	4
Kevin Johnson6	0-2	0-1	0-2	0	1	1	0	0	0	0
Kaylan Anderson 4	0-1	0-0	3-4	0	0	1	0	0	0	3
Anthony Hill 4	0-5	0-1	1-2	2	0	0	0	0	0	1
Marcus Skinner 9	2-2	0-0	1-2	4	0	0	0	0	1	5
Tim Flowers14	2-4	0-0	3-6	2	0	1	0	0	3	7
Jason Avercamp6	1-2	0-1	0-0	0	0	0	0	0	0	2
Team				3						
Totals	22-56	4-17	17-29	33	10	14	0	3	21	65
MARQUETTE min Dwight Burke18	fg-a	3fg-a	ft-a		ast		bk	st		pts
Dwight Burke18	3-3	0-0	1-4	3	1	1	1	0	1	7
Lazar Hayward29		2-3	1-2	11	1	0	1	1	3	19
Dominic James29		2-5	0-0	4	5	2	0	4	1	22
Jerel McNeal		2-4	2-3		10	2	0	3	3	16
Wesley Matthews 22		1-4	2-4		1	0	1	0	3	9
Scott Christopherson .7	1-2	0-1	0-0		0	0	0	0	3	2
Maurice Acker 13	1-6	0-3	3-4	1	2	1	0	0	1	5
Patrick Hazel	1-1	0-0	0-0	2	0	0	1	0	1	2
David Cubillan	5-9	2-6	0-0	4	6	1	0	0	1	12
Lawrence Blackledge .3	0-0	0-0	0-0	0	0	0	0	0	1	0
Ousmane Barro10	2-3	0-0	2-2	2	0	0	2	0	3	6
Tommy Brice 1	0-0	0-0	0-0	0	0	0	0	0	0	0
Team				3						
Totals	40-74	9-26	11-19	42	26	7	6	8	21	100
Halftime: MU 50 Technicals: No Higgins, Todd Willi	ne.	Off	ad I icial tend	s:]	I.D.	Co	ollir	ıs,		5-5. ohn

Page 13



GAME-BY-GAME TEAM STATISTICS

	FG -FGA	PCT	3FG -3FGA	PCT	FT -FTA	PCT	REB	А	TO	RIK	ST	PF-DQ	1ST	2ND	OT	SCORE
IUPUI	24 -48	50.0	8 -17	47.1	12 -16	75.0	20	18	15	2	7	21-1	31	37		68
@ Marquette	27 -49	55.1	7 -24	29.2	15 -20	75.0	26	14	15	2	9	15-0	39	37		76
Utah Valley	20 -55	36.4	10 -22	45.5	5 -11	45.5	33	10	17	1	2	16-0	34	21		55
@ Marquette	20 -55	43.9	5 -19	26.3	11 -16	68.8	39	13	11	2	9	18-0	32	34		66
@ Chaminade	24 -60	40.0	3 -17	17.6	12 -17	70.6	43	8	19	2	3	21-0	30	33		63
Marquette	27 -58	46.6	2 -16	12.5	18 -25	72.0	32	6	11	3	14	19-0	39	35		74
vs. Oklahoma St.	23 -59	39.0	4 -23	17.4	11 -18	61.1	28	7	19	5	8	21-0	28	33		61
Marquette	30 -57	52.6	11 -17	64.7	20 -26	76.9	43	14	19	6	12	23-1	46	45		91
vs. 10/13 Duke	26 -52	50.0	6 -15	40.0	19 -27	70.4	37	12	14	2	2	16-0	43	34		77
Marquette	26 -57	45.6	7 -15	46.7	14 -20	70.0	29	15	11	3	7	27-0	36	37		73
UW-Milwaukee	22 -56	39.3	4 -17	23.5	17 -29	58.6	33	10	14	0	3	21-1	33	32		65
@ Marquette	40 -74	54.1	9 -26	34.6	11 -19	57.9	42	26	7	6	8	21-0	50	50		100
@ RV/23 Wisconsin										-						
Marquette																
Sacramento St.																
@ Marquette																
IPFW																
@ Marquette																
Coppin St.																
@ Marquette																
Savannah St.																
@ Marquette																
Providence																
@ Marquette																
@ West Virginia																
Marquette																
Seton Hall																
@ Marquette																
Notre Dame																
@ Marquette																
@ Louisville																
Marquette																
@ Connecticut																
Marquette																
DePaul @ Marquette																
USF																
@ Marquette																
@ Cincinnati																
Marquette																
Louisville																
@ Marquette																
@ Notre Dame																
Marquette																
@ Seton Hall																
Marquette																
Pittsburgh																
@ Marquette																
@ St. John's																
Marquette																
Rutgers																
@ Marquette																
@ Villanova																
Marquette																
Georgetown																
@ Marquette Florida Gulf Coast																
@ Marquette																
@ Syracuse																
Marquette																

Page 14



GAME-BY-GAME SCORING/REBOUNDING

Opponent	Acker	Barro	BLACKLEDGE	BRYCE	Burke	CUBILLAN	Fitzgerald	Hayward	Hazel	James	Matthews	MCNEAL
IUPUI	3/1	3/7	DNP	DNP	2/2	9/1	6/2	11/4	DNP	12/1	10/4	20/4
Utah Valley	0/1	0/0	0/1	DNP	12/8	12/1	5/5	11/5	DNP	13/0	6/7	7/9
@ Chaminade	0/1	5/9	0/0	DNP	4/4	11/1	0/1	15/8	DNP	11/0	6/3	22/3
vs. Oklahoma St.	7/2	5/10	0/1	0/0	1/1	10/2	10/3	7/4	0/3	18/1	13/4	20/5
vs. 13/10 Duke	5/1	5/5	DNP	DNP	2/2	6/1	6/0	14/3	DNP	12/6	12/3	11/3
UW-Milwaukee	5/1	6/2	0/0	0/0	7/3	12/4	DNP	19/11	2/2	22/4	9/4	16/5
@ RV/23 Wisconsir	า											
Sacramento St.												
IPFW												
Coppin St.												
Savannah St.												
Providence												
@ West Virginia												
Seton Hall												
Notre Dame												
@ Louisville												
@ Connecticut												
DePaul												
USF												
@ Cincinnati												
Louisville												
@ Notre Dame												
@ Seton Hall												
Pittsburgh												
@ St. John's												
Rutgers												
@ Villanova												
Georgetown												
Florida Gulf Coast												
@ Syracuse												

GAME-BY-GAME STARTERS, POINTS & PERCENTAGE OF OFFENSE

Opponent	Guard	Guard	Guard	Forward	Forward	Record	Points	% of Offense	W/L
IUPUI	James	McNeal	Matthews	Burke	Fitzgerald	1-0	50	65.8	W
Utah Valley	James	McNeal	Matthews	Burke	Fitzgerald	2-0	43	65.2	W
@ Chaminade	James	McNeal	Matthews	Burke	Hayward	3-0	58	78.4	W
vs. Oklahoma St.	James	McNeal	Matthews	Burke	Hayward	4-0	59	64.8	W
vs. 13/10 Duke	James	McNeal	Matthews	Burke	Hayward	4-1	51	69.9	L
UW-Milwaukee	James	McNeal	Matthews	Burke	Hayward	5-1	73	73.0	W
@ RV/23 Wisconsin									
Sacramento St.									
IPFW									
Coppin St.									
Savannah St.									
Providence									
@ West Virginia									
Seton Hall									
Notre Dame									
@ Louisville									
@ Connecticut									
DePaul									
USF									
@ Cincinnati									
Louisville									
@ Notre Dame									
@ Seton Hall									
Pittsburgh									
@ St. John's									
Rutgers									
@ Villanova									
Georgetown									
Florida Gulf Coast									
@ Syracuse									

Page 15

Marquette Players in Double Figures

Marquette's Record When

	Points	Rebounds
IUPUI	McNeal 20, James 12, Hayward 11, Matthews 10	
Utah Valley	James 13, Burke 12, Cubillan 12, Hayward 11	
@ Chaminade	McNeal 22, Hayward 15, James 11, Cubillan 11	
vs. Oklahoma St.	McNeal 20, James 18, Matthews 13,	Barro 10
	Fitzgerald 10, Cubillan 10	
vs. 13/10 Duke	Hayward 14, James 12, Matthews 12, McNeal 11	
UW-Milwaukee	James 22, Hayward 19, McNeal 16, Cubillan 12	Hayward 11
@ RV/23 Wisconsin		
Sacramento St.		
IPFW		
Coppin St.		
Savannah St.		
Providence		
@ West Virginia		
Seton Hall		
Notre Dame		
@ Louisville		
@ Connecticut		
DePaul		
USF		
@ Cincinnati		
Louisville		
@ Notre Dame		
@ Seton Hall		
Pittsburgh		
@ St. John's		
Rutgers		
@ Villanova		
Georgetown		
Florida Gulf Coast		
@ Syracuse		

Leading at half	4-0	132-18
Trailing at half	1-1	33-64
Tied at half	0-0	6-3
Scoring 70 or more points	4-1	110-21
Allowing 80 or more points	0-0	6-25
Holding opponents to 60 points or less	1-0	69-10
Holding opponents to 65 points or less	4-0	83-16
Shooting 50 percent or better	3-0	62-6
Opponents shoot 50 percent or better	1-1	12-25
Opponent shoots under 40 percent	3-0	76-14
MU's FG percent is higher than opp.	5-0	135-23
MU's FG percent is lower than opp.	0-1	35-64
MU's 3FG percent is higher than 40 percent	1-1	87-23
Opponent's 3FG percent is higher than 40 percent	2-0	36-28
MU shoots more FT than opponent	4-0	114-14
MU shoots fewer FT than opponent	1-1	44-71
MU shoots same FT as opponent	0-0	11-3
Out-rebounded opponent	4-0	131-31
Out-rebounded by opponent	1-1	32-51
Rebounds tied	0-0	7-5
Same or fewer turnovers as opp.	5-1	105-26
More turnovers than opponent	0-0	64-62
Overtime games	0-0	7-4
In games decided by 5 pts. or less	0-1	42-33
In games decided by 6-10	1-0	40-21
In games decided by 11-15	2-0	39-20
In games decided by 16 pts. or more	2-0	49-13
	0.1	
vs Ranked Teams (AP or Coaches)	0-1	
vs 1-25 in RPI (www.collegerpi.com, at time of game)	0-0	
vs 26-50 in RPI	0-1	
vs 51-100 in RPI	2-0	
vs 101-150 in RPI	1-0	
vs 151-200 in RPI	1-0	
vs 201-324 in RPI	0-0	
When winning the opening tip	3-0	
When scoring first	3-0	
5		
Toom Cuparlatives by Half		

Marquette Bench Scoring

-	Starters	Bench	Bench Scoring
IUPUI	50	26	Hayward 11, Cubillan 9, Acker 3, Barro 3
Utah Valley	43	23	Cubillan 12, Hayward 11
@ Chaminade	58	16	Cubillan 11, Barro 5
vs. Oklahoma St.	59	32	Cubillan 10, Fitzgerald 10, Acker 7, Barro 5
vs. 13/10 Duke	51	22	Fitzgerald 6, Cubillan 6, Acker 5, Barro 5
UW-Milwaukee		27	Cubillan 12, Barro 6, Acker 5, Christopherson 2, Hazel 2
@ RV/23 Wiscons	in		
Sacramento St.			
IPFW			
Coppin St.			
Savannah St.			
Providence			
@ West Virginia			
Seton Hall			
Notre Dame			
@ Louisville			
@ Connecticut			
DePaul			
USF			
@ Cincinnati			
Louisville			
@ Notre Dame			
@ Seton Hall			
Pittsburgh			
@ St. John's			
Rutgers			
@ Villanova			
Georgetown			
Florida Gulf Coast			
@ Syracuse			

Team Superlatives by Half

	First Half	Second Half
Points	50 vs. UWM (11	/30) 50 vs. UWM (11/30)
Fewest Pts. Allowed	28 vs. Okla. St.	(11/20) 21 vs. Utah Valley (11/12)
FG Percentage	60.0 vs. IUPUI (11	/10) 56.7 vs. Okla. St. (11/20)
Lowest FG Pct. Allowed	36.7 vs. Okla. St.	(11/20) 32.3 vs. UWM (11/30)
3-Point Percentage	62.5 vs. Okla. St.	(11/20) 66.7 vs. Okla. St. (11/20)
FT Made	15 vs. Okla. St.	(11/20) 11 vs. IUPUI (11/10)
Rebounds	22 vs. Okla. St.	(11/20) 24 vs. UWM (11/30)
Assists	11 Twice	15 vs. UWM (11/30)
Blocks	4 vs. Okla. St.	(11/20) 5 vs. UWM (11/30)
Steals	7 vs. Chamina	de (11/19) 7 vs. Chaminade (11/19)

Individual Superlatives by Half

First Half

Points 3-Point Made	16 2	Dominic James Multiple Players	vs. UWM (11/30) Multiple Times
FT Made	4	James, McNeal	vs. Okla. St. (11/20)
Rebounds	7	Dwight Burke	vs. Utah Valley (11/12)
Assists	5	Jerel McNeal	vs. UWM (11/30)
Second Half			
Points	16	Jerel McNeal	vs. Chaminade (11/19)
3-Point Made	2	James / Fitzgerald	vs. Okla. St. (11/20)
FT Made	6	Dominic James	vs. IUPUI (11/10)
Rebounds	6	Lazar Hayward	vs. UWM (11/30)
Assists	5	Jerel McNeal	vs. UWM (11/30)



Under Crean

2007-08

Page 16

High Marks		
Double-figure scoring games	2007-08	Career
Dominic James	6	58
Jerel McNeal	5	50
Wesley Matthews	3	39
Dan Fitzgerald	1	19
Ousmane Barro	0	15
Lazar Hayward	5	14
David Cubillan	4	11
Dwight Burke	1	1
20-point games	2007-08	Career
Dominic James	1	13
Jerel McNeal	3	5
Wesley Matthews	0	4
Dan Fitzgerald	0	2
Ousmane Barro	0	1
David Cubillan	0	1
Double-figure rebound games	2007-08	Career
Ousmane Barro	1	9
Lazar Hayward	1	1
Dominic James	0	1
Wesley Matthews	0	1
Jerel McNeal	0	1
Double-figure assist games	2007-08	Career
Dominic James	0	1
Jerel McNeal		
	1	2
Double-doubles	1 2007-08	Career
Double-doubles Ousmane Barro	1 2007-08 0	Career 6
Double-doubles Ousmane Barro Jerel McNeal	1 2007-08 0 0	- Career 6 3
Double-doubles Ousmane Barro	1 2007-08 0	Career 6

Individual Season Records

Starts	10+ points	10+ rebs.
_	_	1-0
_	_	_
5-1	1-0	_
_	4-0	_
2-0	1-0	_
3-1	4-1	1-0
5-1	5-1	_
5-1	2-1	_
5-1	4-1	_
	 5-1 2-0 3-1 5-1 5-1	

Individual Career Records

	Starts	10+ points	10+ rebs.
Ousmane Barro	33-19	14-2	7-2
Lawrence Blackledge	_	_	_
Dwight Burke	6-1	1-0	_
David Cubillan	0-1	11-1	_
Dan Fitzgerald	11-4	13-2	_
Lazar Hayward	13-8	10-5	2-0
Dominic James	50-22	44-15	0-1
Wesley Matthews	39-14	25-13	1-0
Jerel McNeal	49-19	37-14	2-0

The Last Time

Double-doubles

Team	Marquette		Opponent	
100+ Points	100-65 vs. UW-Milwau	kee (11/30/07)	85-104 at West Virginia (1/14/06)	
90+ Points	100-65 vs. UW-Milwau	kee (11/30/07)	85-90 vs. Alabama (3/16/06)	
Under 50 Points	40-54 vs. Western Mic	higan (3/14/05)	65-48 vs. Delaware State (12/5/06)	
FG Pct. 60+	61.0 vs. South Dakota	State (12/3/05)	None recorded	
Five or fewer turnovers	5 vs. Cincinnati (3/10/9	6)	5 at West Virginia (1/14/06)	
Five Players, 10+ pts.	91-61 vs. Oklahoma St	ate (11/20/07)	79-89 vs. Pittsburgh (3/8/07)	
Team	Marquette Win		Marquette Loss — italics denotes most	t rece
Ranked Opponent (AP)	75-71 vs. 12/12 Pittsbu	ırgh (3/3/07)	73-77 vs. 13/10 Duke (11/21/07)	
Overtime Game	77-74 vs. Pittsburgh (1	/21/07) OT	60-67 at Louisville (3/1/06) OT	
Double Overtime	80-79 vs. Louisville (2/2	28/96) 2OT	74-77 vs. Louisville (2/24/01) 3OT	
Triple Overtime	Never		74-77 vs. Louisville (2/24/01) 30T	
Home Opener	76-68 vs. IUPUI (11/10	,	54-67 vs. South Alabama (11/14/00)	
Road Openers	74-63 at Chaminade (1	1/19/07)	74-84 at Nebraska (11/30/05)	
Individual	Marquette		Opponent	
30+ Points	41, Steve Novak		31, Jean Felix	
	94-79 vs. Connecticut	(1/3/06)	85-90 vs. Alabama (3/16/05)	
20+ Points	22, Dominic James		25, Kyle Singler	
	100-65 vs. UW-Milwau	kee (11/30/07)	73-77 vs. Duke (11/21/07)	
10+ Rebounds	11, Lazar Hayward		14, Marko Kolaric	
	100-65 vs. UW-Milwau	kee (11/30/07)	74-63 vs. Chaminade (11/19/07)	
15+ Rebounds	16, Steve Novak		15, Torin Francis	
	94-79 vs. Connecticut	(1/3/06)	80-72 vs. Notre Dame (2/25/06)	
15+ Free Throws	16, Brian Wardle	2/00)		
	69-59 at Charlotte (2/1	3/39)		
10+ Assists	10, Jerel McNeal 100-65 vs. UW-Milwau	kee (11/30/07)	10, Brian Swift 66-64 vs. USF (1/15/05)	
Double Double	19 pts, 11 reb, Lazar H	ayward	19 pts, 14 reb, Marko Kolaric	
	100-65 vs. UW-Milwau	kee (11/30/07)	74-63 vs. Chaminade (11/19/07)	
Triple Double	29 pts, 11 reb, 11 ast, I	-	22 pts, 12 reb, 10 blk, Eric Hicks	
	83-69 vs. Kentucky (3/2	29/03)	66-70 vs. Cincinnati (1/8/05)	
This season .				
Largest halftime lead .		vs. Oklahoma Sta	ate (11/20)	
Largest halftime deficit	t 7	vs. Duke (11/21)		
Largest lead in a game	e	vs. UW-Milwauke	e (11/30)	
Largest deficit in a gar	me	vs. Duke (11/21)		
Largest winning margin		vs. UW-Milwauke	e (11/30)	
Largest losing margin		vs. Duke (11/21)	. (1.1.00)	
		· · · ·	(11/12)	
Largest deficit in a vict	-	()	, vs. Utah Valley (11/12)	
Largest lead in a loss		vs. Duke (11/21)	(11/22)	
Most consecutive poin		vs. UW-Milwauke	e (11/30)	
Most consecutive poin		vs. IUPUI (11/10)	(11/00)	
Largest home crowd .		vs. UW-Milwauke		
Largest road crowd		vs. Chaminade (1	1/19)	
Largest neutral crowd		vs. Oklahoma Sta	te (11/20); vs. Duke (11/21)	
30-point games				
20-point games		McNeal 3, James	1	
10-rebound games		Barro 1, Hayward	1	
Double doubles		Howword 1		

Hayward 1

ONE FOR



2007-08 Season Superlatives

Marquette Highs			Opponent Highs		
Points	100	vs. UW-Milwaukee (11/30)	Points	77	vs. Duke (11/21)
FG Made	40	vs. UW-Milwaukee (11/30)	FG Made	26	vs. Duke (11/21)
FG Attempts	74	vs. UW-Milwaukee (11/30)	FG Attempts	60	vs. Chaminade (11/19)
FG Percentage	55.1	27-49 vs. IUPUI (11/10)	FG Percentage		26-52 vs. Duke (11/21)
3FG Made	11	vs. Oklahoma St. (11/20)	3FG Made	10	vs. Utah Valley (11/12)
3FG Attempts 3FG Percentage	26 64.7	vs. UW-Milwaukee (11/30) 11-17 vs. Oklahoma St. (11/20)	3FG Attempts 3FG Percentage	23 47.1	vs. Oklahoma St. (11/20) 8-17 vs. IUPUI (11/10)
FT Made	20	11-17 vs. Oklahoma St. (11/20) vs. Oklahoma St. (11/20)	FT Made	47.1	vs. Duke (11/21)
FT Atttempts	20	vs. Oklahoma St. (11/20)	FT Atttempts	29	vs. UW-Milwaukee (11/30)
FT Percentage	76.9	20-26 vs. Oklahoma St. (11/20)	FT Percentage		12-16 vs. IUPUI (11/10)
Rebounds	43	vs. Oklahoma St. (11/20)	Rebounds	43	vs. Chaminade (11/19)
Assists	26	vs. UW-Milwaukee (11/30)	Assists	18	vs. IUPUI (11/10)
Steals	14	vs. Chaminade (11/19)	Steals	8	vs. Oklahoma St. (11/20)
Blocks	6	Twice	Blocks	5	vs. Oklahoma St. (11/20)
Turnovers	19	vs. Oklahoma St. (11/20)	Turnovers	19	Twice
Fouls	27	vs. Duke (11/21)	Fouls	21	Four Times
Marquette Lows			Opponent Lows		
Points FG Made	66 25	vs. Utah Valley (11/12)	Points FG Made	55	vs. Utah Valley (11/12)
FG Made FG Attempts	25 49	vs. Utah Valley (11/12) vs. IUPUI (11/10)	FG Attempts	20 48	vs. Utah Valley (11/12) vs. IUPUI (11/10)
FG Percentage	49 43.9	25-57 vs. Utah Valley (11/12)	FG Percentage		20-55 vs. Utah Valley (11/12)
3FG Made	43.9	vs. Chaminade (11/19)	3FG Made	30.4 2	vs. Chaminade (11/19)
3FG Attempts	15	vs. Duke (11/21)	3FG Attempts	15	vs. Duke (11/21)
3FG Percentage	12.5	2-16 vs. Chaminade (11/19)	3FG Percentage		4-23 vs. Oklahoma St. (11/20)
FT Made	11	Twice	FT Made	5	vs. Utah Valley (11/12)
FT Atttempts	16	vs. Utah Valley (11/12)	FT Atttempts	11	vs. Utah Valley (11/12)
FT Percentage	57.9	11-19 vs. UW-Milwaukee (11/30)	FT Percentage		5-11 vs. Utah Valley (11/12)
Rebounds	26	vs. IUPUI (11/10)	Rebounds	20	vs. IUPUI (11/10)
Assists	6	vs. Chaminade (11/19)	Assists	7	vs. Oklahoma St. (11/20)
Steals	7	vs. Duke (11/21)	Steals	2	vs. Utah Valley (11/12); vs. Duke (11/21)
Blocks	2 7	vs. Utah Valley (11/12)	Blocks	0	vs. UW-Milwaukee (11/30) Twice
Turnovers Fouls	7 15	vs. UW-Milwaukee (11/30) vs. IUPUI (11/10)	Turnovers Fouls	14 16	vs. Utah Valley (11/12); vs. Duke (11/21)
Marquette — Indiv Points	22	Jerel McNeal vs. Chaminade (11/19) Dominic James vs. UW-Milwaukee (11/30)	Opponent — Individua Points FG Made	<u>al Game H</u> 25 9	lighs Kyle Singler vs. Duke (11/21) Marko Kolaric vs. Chaminade (11/19)
FG Made	10	Jerel McNeal vs. Chaminade (11/19) Dominic James vs. UW-Milwaukee (11/30)	FG Attempts	13	Twice
FG Attempts	16	Dominic James vs. Duke (11/21)	FG Percentage 69	9.2 (9-13)	Marko Kolaric vs. Chaminade (11/19)
FG Percentage	83.3 (5-6)	Dwight Burke vs. Utah Valley (11/12)	3FG Made	5	Ryan Toolson vs. Utah Valley (11/12)
3FG Made	4		3FG Attempts	9	Ryan Toolson vs. Utah Valley (11/12)
3FG Attempts	8		0	/5.0 (3-4)	George Hill vs. IUPUI (11/10)
3FG Percentage	75.0 (3-4)	5	FT Made	8	Kyle Singler vs. Duke (11/21)
FT Made	6		FT Atttempts	8	Kyle Sinlger, DeMarcus Nelson vs. Duke (11/21)
FT Atttempts	8	Jerel McNeal vs. Oklahoma St. (11/20)	FT Percentage 1.0	000 (8-8)	Kyle Singler vs. Duke (11/21)
FT Percentage	1.000 (5-5)	Wesley Matthews vs. Oklahoma St. (11/20)	Rebounds	14	Marko Kolaric vs. Chaminade (11/19)
Rebounds	11	Lazar Hayward vs. UW-Milwaukee (11/30)	Assists	8	Billy Pettiford vs. IUPUI (11/10)
Assists	10	Jerel McNeal vs. UW-Milwaukee (11/30)	Steals	4	George Hill vs. IUPUI (11/10)
Steals	4	Multiple Players	Blocks	2	Twice
Blocks	2	Multiple Players	Turnovers	7	Bussey Ellis vs. Chaminade (11/19)

Page 18

Marquette As an AP Ranked Team

Rk.	Last Time	All Time	Crean Era
1.	9 Notre Dame 65, MU 59 (2/26/78)	4-1	-
2.	MU 75, Xavier 53 (2/20/78)	57-6	-
3.	Miami (Ohio) 84, MU 81 (3/11/78) *	31-3	-
4.	MU 97, 11 UNLV 81	16-2	-
5.	MU 67, Wichita State 56 (1/2/78)	18-5	-
6.	MU 67, 11 Clemson 49 (12/27/76)	16-6	-
7.	MU 67, 5 N. Carolina 59 (3/28/77) *	19-4	-
8.	North Dakota St. 64, MU 60 (12/2/06)	18-5	2-1
9.	4 Cincinnati 63, MU 62 (2/20/02)	21-7	1-1
10.	MU 74, Chaminade 63 (11/19/07)	15-3	2-0
11.	Duke 77, MU 73 (11/21/07)	16-5	3-2
12.	DePaul 67, MU 67 (2/14/07)	17-4	0-2
13.	MU 100, UW-Milwaukee 65 (11/30/07)	28-12	9-6
14.	MU 69, Providence 62 (2/3/07)	9-2	2-1
15.	MU 70, USF 68 (1/24/07)	7-4	2-2
16.	MU 80, Villanova 67 (2/19/07)	17-4	8-1
17.	11 Wisconsin 70, MU 66 (12/9/06)	17-1	3-1
18.	Michigan State 61, MU 49 (3/15/07)	13-3	5-2
19.	MU 77, Morgan St. 57 (12/22/06)	4-3	3-1
20.	MU 75, 12 Pittsburgh 71 (3/3/07)	13-8	2-0
21.	MU 67, Charlotte 64 (1/13/08)	5-2	2-0
22.	MU 101, WisMilwaukee 51 (3/5/94)	8-3	-
23.	Charlotte 76, MU 68 (1/5/02)	2-3	2-1
24.	MU 77, 6 Pittsburgh 74 (1/21/07)	11-3	4-0
25.	MU 75, Louisville 71 (1/9/02)	5-1	1-0
	Totals	386-100	50-21

Defensive Comparison (averages as of date of game)

	Points	Avg.	Diff.	FG Pct.	Avg.	Diff.
IUPUI	68			50.0		
Utah Valley	55			36.4		
@ Chaminade	74	61.5	+12.5	46.6	49.1	-2.5
vs. Oklahoma St.	91	72.0	+19.0	52.6	48.2	+4.4
vs. 10/13 Duke	73	76.8	-3.8	45.6	49.3	-3.7
UW-Milwaukee	100	76.0	+24.0	54.1	48.6	+5.5
@ Wisconsin		80.0			49.7	
Sacramento St.						
IPFW						
Coppin St.						
Savannah St.						
Providence						
@ West Virginia						
Seton Hall						
Notre Dame						
@ Louisville						
@ Connecticut						
DePaul						
USF						
@ Cincinnati						
Louisville						
@ Notre Dame						
@ Seton Hall						
Pittsburgh						
@ St. John's						
Rutgers						
@ Villanova						
Georgetown						
Florida Gulf Coast						

Rk.	Last Time	All Time	Crean Era
1.	9 MU 83, Kentucky 69 (3/29/03) *	1-6	1-1
2.	MU 94, Connecticut 79 (1/3/06)	2-10	1-1
3.	Cincinnati 67, MU 49 (1/8/00)	0-9	0-1
4.	Villanova 72, MU 67 (2/4/06)	5-9	3-2
5.	Kansas 85, MU 61 (1/28/92)	3-11	0-1
6.	24 MU 77, Pitt 74 (1/21/07)	6-14	1-1
7.	MU 74, Cincinnati 72 (3/2/96)	5-6	-
8.	Cincinnati 85 21 MU 84 (3/9/96)	2-9	-
9.	13 MU 73, Duke 62 (11/21/06)	8-7	2-2
10.	Duke 77, MU 73 (11/21/07)	5-6	0-2
11.	Wisconsin 70, 17 MU 66 (12/9/06)	7-4	1-1
12.	20 MU 75, Pittsburgh 71 (3/3/07)	3-7	1-3
13.	Pittsburgh 89, 18 MU 79 (3/8/07)	3-3	0-1
14.	15 MU 68, Wake Forest 61 (2/9/03)	5-4	1-0
15.	Arizona 48, MU 43 (12/18/04)	3-2	0-1
16.	West Virginia 104, MU 85 (1/14/06)	2-3	0-2
17.	MU 57, Georgetown 51 (2/16/06)	5-3	1-0
18.	MU 60, UAB 58 (1/19/94)	3-2	0-0
19.	MU 80, Wisconsin 65 (12/31/94)	5-3	-
20.	MU 50, Indiana 49 (11/23/01)	4-4	1-0
21.	MU 81, 21 West Virginia 63 (1/13/07)	4-1	2-0
22.	22 Georgetown 76, 11 MU 58 (2/10/07)	2-2	1-2
23.	Georgetown 62, MU 59 (3/9/06)	3-3	0-1
24.	MU 73, Connecticut 69 (1/10/07)	2-2	2-2
25.	MU 81, Louisville 80 (3/6/04)	2-1	2-1
	Totals	90-131	18-24

* denotes NCAA Tournament game

Marquette Against AP Ranked Teams Specialty Stats by Game (Bold denotes season high; formatted as MU/OPP)

	Paint	Off TO	2nd Ch.	Fast Brk.	Bench
IUPUI	32/16	17/14	6/6	13/5	26/1
Utah Valley	36/20	15/12	12/7	10/8	23/13
@ Chaminade	50/34	24/6	10/19	30/2	16/15
vs. Oklahoma St.	30/34	30 /15	22 /15	21/6	32 /24
vs. 10/13 Duke	32/34	17/11	12/8	14/6	22/10
UW-Milwaukee	54 /22	19/7	10/0	31 /13	27/32
@ Wisconsin					
Sacramento St.					
IPFW					
Coppin St.					
Savannah St.					
Providence					
@ West Virginia					
Seton Hall					
Notre Dame					
@ Louisville					
@ Connecticut					
DePaul					
USF					
@ Cincinnati					
Louisville					
@ Notre Dame					
@ Seton Hall					
Pittsburgh					
@ St. John's					
Rutgers					
@ Villanova					
Georgetown					
Florida Gulf Coast					
@ Syracuse					
When MU is higher	4-0	5-1	3-1	5-1	5-1
When Opp. is higher	1-1	0-0	1-0	0-0	0-0
When teams are tied	0-0	0-0	1-0	0-0	0-0
	0.0	00	10	00	00



Page 19





scott|CHRISTOPHERSON

Freshman | Guard | 6-3 | 200 | LaCrosse, Wis. | Aquinas HS

2007-08: Missed first five games of season after undergoing arthroscopic surgery to his right knee to repair a pre-existing injury to his meniscus ... Played seven minutes and scored two points with three rebounds in first career game vs. UW-Milwaukee (11/30) ... First collegiate basket was a jumper in the lane with 9:38 remaining in second half to give MU a 74-58 lead over the Panthers ... Was 1-for-2 from three-point range with three points, one assist and one steal in exhibition vs. Northern State (11/4) ...

200	7-0)8 S	stat	is	tic	\mathbf{s}				
min	fg-a	3fg-a	ft-a r	reb	ast	to	bk	st	pf	pts
IUPUI			-	NP						
Utah Valley			-	NP						
at Chaminade			-	NP						
vs. Okla. St			-	NP						
VS. 10/13 Duke	1 2	0.1		NP	0	0	0	0	2	2
at RV/23 Wisconsin	1-2	U- I	0-0	З	0	0	0	0	С	2
Sacramento St.										
IPFW										
Coppin St.										
Savannah St.										
Providence										
at WVU										
Seton Hall										
Notre Dame										
at Louisville at Connecticut										
DePaul										
USF										
at Cincinnati										
Louisville										
at Notre Dame										
at Seton Hall										
Pittsburgh										
at St. John's										
Rutgers										
at Villanova										
Georgetown Florida Gulf Coast										
at Syracuse BIG EAST Tourney										

PointsSeason 2, vs. UWM (11/30)Career 2, vs. UWM (11/30/07)ReboundsSeason 3, vs. UWM (11/30)Career 3, vs. UWM (11/30/07)AssistsSeasonCareerStealsSeasonCareerBlocked ShotsSeasonCareerField GoalsSeason 1, vs. UWM (11/30)CareerField GoalsSeason 2, vs. UWM (11/30)Career 2, vs. UWM (11/30)Career 2, vs. UWM (11/30)Career 2, vs. UWM (11/30)CareerFree ThrowsSeasonCareerFree Throw AttemptsSeasonCareer3-Point Field GoalsSeasonCareer3-Point Field GoalsSeasonCareer3-Point Field GoalsSeasonCareer3-Point Field Goal AttemptsSeasonCareer3-Point Field Goal AttemptsSeasonCareer3-Point Field Goal AttemptsSeason 1, vs. UWM (11/30)Career3-Point Field Goal AttemptsSeason 1, vs. UWM (11/30)Career	Seaso	n & Career Highs
Career2, vs. UWM (11/30/07)ReboundsSeason3, vs. UWM (11/30)Career3, vs. UWM (11/30/07)AssistsSeasonCareerStealsSeasonCareerBlocked ShotsSeasonCareerField GoalsSeason1, vs. UWM (11/30)Career1, vs. UWM (11/30)Career2, vs. UWM (11/30)Career2, vs. UWM (11/30)Career2, vs. UWM (11/30/07)Free ThrowsSeasonSeasonCareerFree Throw AttemptsSeasonCareerFree Throw AttemptsSeasonCareer3-Point Field GoalsSeasonCareer3-Point Field Goal AttemptsSeasonCareer3-Point Field Goal AttemptsSeasonSeasonCareer3-Point Field Goal AttemptsSeason1, vs. UWM (11/30)		9
ReboundsSeason3, vs. UWM (11/30)Career3, vs. UWM (11/30/07)AssistsSeasonSeasonCareerStealsSeasonSeasonCareerBlocked ShotsSeasonCareerField GoalsSeason1, vs. UWM (11/30)Career1, vs. UWM (11/30)Career2, vs. UWM (11/30)Career2, vs. UWM (11/30)Career2, vs. UWM (11/30)Career2, vs. UWM (11/30)Free ThrowsSeasonSeasonCareerFree Throw AttemptsSeasonCareer3-Point Field GoalsSeasonCareer3-Point Field Goal AttemptsSeasonCareer3-Point Field Goal AttemptsSeasonSeasonSeasonSeasonCareer3-Point Field Goal AttemptsSeason1, vs. UWM (11/30)	Season	2, vs. UWM (11/30)
Season3, vs. UWM (11/30)Career3, vs. UWM (11/30/07)AssistsSeasonSeasonCareerStealsSeasonSeasonCareerBlocked ShotsSeasonCareerField GoalsSeason1, vs. UWM (11/30)Career1, vs. UWM (11/30)Career2, vs. UWM (11/30)Career2, vs. UWM (11/30)Career2, vs. UWM (11/30/07)Free ThrowsSeasonSeasonCareerFree Throw AttemptsSeasonCareerFree Throw AttemptsSeasonCareer3-Point Field GoalsSeasonCareer3-Point Field Goal AttemptsSeasonCareer3-Point Field Goal AttemptsSeasonSeasonCareer3-Point Field Goal AttemptsSeason1, vs. UWM (11/30)	Career	2, vs. UWM (11/30/07)
Career 3, vs. UWM (11/30/07) Assists Season Career Steals Season Career Blocked Shots Season Career Field Goals Season 1, vs. UWM (11/30) Career 1, vs. UWM (11/30) Career 1, vs. UWM (11/30) Career 2, vs. UWM (11/30) Career 2, vs. UWM (11/30/07) Free Throws Season Career Free Throw Attempts Season Career Season Career Season Career Season Career Season Career Season Career 3-Point Field Goal Attempts Season 1, vs. UWM (11/30)	Rebound	ls
AssistsSeasonCareerStealsSeasonCareerCareerBlocked ShotsSeasonSeasonCareerCareerField GoalsSeasonSeason1, vs. UWM (11/30)CareerCareer1, vs. UWM (11/30)CareerCareer2, vs. UWM (11/30)Career2, vs. UWM (11/30)CareerCareerCareerFree Throw AttemptsSeasonSeasonCareer3-Point Field GoalsSeasonSeasonCareer3-Point Field Goal AttemptsSeasonSeasonCareer3-Point Field Goal AttemptsSeason1, vs. UWM (11/30)	Season	3, vs. UWM (11/30)
SeasonCareerStealsSeasonCareerBlocked ShotsSeasonCareerField GoalsSeason1, vs. UWM (11/30)Career1, vs. UWM (11/30)Career1, vs. UWM (11/30)Career2, vs. UWM (11/30)Career2, vs. UWM (11/30)Career2, vs. UWM (11/30/07)Free ThrowsSeasonSeasonCareerFree Throw AttemptsSeasonCareerGareer3-Point Field GoalsSeasonCareer3-Point Field Goal AttemptsSeasonSeasonCareer3-Point Field Goal AttemptsSeason1, vs. UWM (11/30)	Career	3, vs. UWM (11/30/07)
CareerStealsSeasonCareerBlocked ShotsSeasonSeasonCareerField GoalsSeasonSeason1, vs. UWM (11/30)CareerCareer1, vs. UWM (11/30)Career2, vs. UWM (11/30)Career2, vs. UWM (11/30)Career2, vs. UWM (11/30/07)Free ThrowsSeasonSeasonCareerFree Throw AttemptsSeasonSeasonCareer3-Point Field GoalsSeasonSeason3-Point Field Goal AttemptsSeasonSeasonSeasonSeasonSeasonSeason3-Point Field Goal AttemptsSeason1, vs. UWM (11/30)	Assists	
Steals Season Career Blocked Shots Season Career Field Goals Season 1, vs. UWM (11/30) Career 2, vs. UWM (11/30) Career 2, vs. UWM (11/30/07) Free Throws Season Season Career Free Throw Attempts Season Season Career 3-Point Field Goals Season Season Career 3-Point Field Goal Attempts Season 1, vs. UWM (11/30)	Season	
Season Career Blocked Shots Season Career Field Goals Season 1, vs. UWM (11/30) Career 1, vs. UWM (11/30) Career 1, vs. UWM (11/30/07) Field Goal Attempts Season 2, vs. UWM (11/30/07) Free Throws Season Career Free Throw Attempts Season Career Season Career 3-Point Field Goals Season 1, vs. UWM (11/30)	Career	
CareerBlocked ShotsSeasonCareerField GoalsSeason1, vs. UWM (11/30)Career1, vs. UWM (11/30)Career1, vs. UWM (11/30)Career2, vs. UWM (11/30)Career2, vs. UWM (11/30)Career2, vs. UWM (11/30/07)Free ThrowsSeasonCareerFree Throw AttemptsSeasonCareer3-Point Field GoalsSeasonCareer3-Point Field Goal AttemptsSeason1, vs. UWM (11/30)	Steals	
Blocked Shots Season Career Field Goals Season 1, vs. UWM (11/30) Career 1, vs. UWM (11/30/07) Field Goal Attempts Season 2, vs. UWM (11/30) Career 2, vs. UWM (11/30/07) Free Throws Season Career Free Throw Attempts Season Career 3-Point Field Goals Season Career 3-Point Field Goal Attempts Season 1, vs. UWM (11/30)	Season	
Season Career Field Goals Season 1, vs. UWM (11/30) Career 1, vs. UWM (11/30/07) Field Goal Attempts Season 2, vs. UWM (11/30) Career 2, vs. UWM (11/30/07) Free Throws Season Career Free Throw Attempts Season Career Season Career 3-Point Field Goals Season 1, vs. UWM (11/30)		
CareerField GoalsSeason1, vs. UWM (11/30)Career1, vs. UWM (11/30/07)Field Goal AttemptsSeason2, vs. UWM (11/30)Career2, vs. UWM (11/30/07)Free ThrowsSeasonCareerCareerFree Throw AttemptsSeasonCareerGareerCareerCareer3-Point Field GoalsSeasonCareer3-Point Field Goal AttemptsSeason1, vs. UWM (11/30)	Blocked	Shots
Field GoalsSeason1, vs. UWM (11/30)Career1, vs. UWM (11/30/07)Field Goal AttemptsSeason2, vs. UWM (11/30)Career2, vs. UWM (11/30/07)Free ThrowsSeasonCareerFree Throw AttemptsSeasonCareerGareerCareerCareerCareerCareer3-Point Field GoalsSeasonCareer3-Point Field Goal AttemptsSeason1, vs. UWM (11/30)	Season	
Season 1, vs. UWM (11/30) Career 1, vs. UWM (11/30/07) Field Goal Attempts Season 2, vs. UWM (11/30) Career 2, vs. UWM (11/30) Career 2, vs. UWM (11/30/07) Free Throws Season Career Free Throw Attempts Season Career 3-Point Field Goals Season Career 3-Point Field Goal Attempts Season 1, vs. UWM (11/30)		
Career1, vs. UWM (11/30/07)Field Goal AttemptsSeason2, vs. UWM (11/30)Career2, vs. UWM (11/30/07)Free ThrowsSeasonCareerFree Throw AttemptsSeasonCareerGareer3-Point Field GoalsSeasonCareer3-Point Field Goal AttemptsSeasonSeasonSeasonCareer3-Point Field Goal AttemptsSeason1, vs. UWM (11/30)	11010 010	- CLIO
Field Goal AttemptsSeason2, vs. UWM (11/30)Career2, vs. UWM (11/30/07)Free ThrowsSeasonCareerFree Throw AttemptsSeasonCareer3-Point Field GoalsSeasonCareer3-Point Field Goal AttemptsSeason1, vs. UWM (11/30)	Season	1, vs. UWM (11/30)
Season2, vs. UWM (11/30)Career2, vs. UWM (11/30/07)Free ThrowsSeasonCareerFree Throw AttemptsSeasonCareer3-Point Field GoalsSeasonCareer3-Point Field GoalsSeason3-Point Field Goal AttemptsSeason1, vs. UWM (11/30)		
Career2, vs. UWM (11/30/07)Free ThrowsSeasonCareerFree Throw AttemptsSeasonCareer3-Point Field GoalsSeasonSeasonCareer3-Point Field Goal AttemptsSeason1, vs. UWM (11/30)		-
Free ThrowsSeasonCareerFree Throw AttemptsSeasonCareer3-Point Field GoalsSeasonCareer3-Point Field Goal AttemptsSeason1, vs. UWM (11/30)		
Season Career Free Throw Attempts Season Career 3-Point Field Goals Season Career 3-Point Field Goal Attempts Season 1, vs. UWM (11/30)		
Career Free Throw Attempts Season Career 3-Point Field Goals Season Career 3-Point Field Goal Attempts Season 1, vs. UWM (11/30)	Free Th	rows
Free Throw Attempts Season Career 3-Point Field Goals Season Career 3-Point Field Goal Attempts Season 1, vs. UWM (11/30)	Season	
SeasonCareer3-Point Field GoalsSeasonCareer3-Point Field Goal AttemptsSeason1, vs. UWM (11/30)		
Career3-Point Field GoalsSeasonCareer3-Point Field Goal AttemptsSeason1, vs. UWM (11/30)	Free Th	row Attempts
3-Point Field Goals Season Career 3-Point Field Goal Attempts Season 1, vs. UWM (11/30)	Season	
SeasonCareer3-Point Field Goal AttemptsSeason1, vs. UWM (11/30)		
Career 3-Point Field Goal Attempts Season 1, vs. UWM (11/30)	3-Point 1	Field Goals
3-Point Field Goal Attempts Season 1, vs. UWM (11/30)	Season	
Season 1, vs. UWM (11/30)		
	3-Point 1	_
Career 1, vs. UWM (11/30/07)		
	Career	1, vs. UWM (11/30/07)

Chris	stop	hers	son's	s Ca	reer St	ats																
Year	GP	GS	Min	Avg	FG-FGA	Pct	3FG-FGA	Pct	FT-FTA	Pct	Off	Def	Tot	Avg	PF	FO	Ast	TO	Blk	Stl	Pts	Avg
2007-08	1	1	7	7.0	1-2	50.0	0-1	.000	0-0	.000	0	3	3	3.0	3	0	0	0	0	0	2	2.0

Page 20





dominic JAMES

Junior | Guard | 5-11 | 185 | Richmond, Ind. | Richmond HS

2007-08: One of four MU players to score in double figures with 12 points in season-opening win vs. IUPUI (11/10) ... Had team-high four steals and went 6-for-7 from free throw line ... Became 38th player all-time at MU and first since Steve Novak in 2005-06 to reach 1,000 career points with first basket in second half vs. Utah Valley (11/12) and led MU with 13 points ... Totaled 11 points and three assists vs. Chaminade (11/19) ... Scored 18 points, including 12 in first half, and tied a career-high in 3FG on 4-for-6 shooting from perimeter, including five assists vs. Oklahoma State (11/20) ... Went 4-for-6 from free throw line, scored 12 points and had a season-high six rebounds vs. Duke (11/21) ... Named to Maui Invitational All-Tournament team ... Scored a season-high 22 points on 10-of-15 shooting and also matched season highs with four steals and five assists vs. IWM (11/30)Has scored in double fig.

VM (11/30) Has scored in double fig-	Steals	
es every game this season	Season 4, Twice	
2007-08 Statistics	Career 5, Three Times	
min fg-a 3fg-a ft-a reb ast to bk st pf pts	Blocked Shots	
'UI*31 3-7 0-3 6-7 1 3 2 1 4 2 12 h Valley* 31 4-11 2-4 3-4 0 1 0 0 2 2 13	Season 1. Twice	
naminade*28 4-12 0-4 3-4 0 2 0 0 3 1 11	Career 1, 15 Times	
kla. St.*	Field Goals	
*	Season 10, UWM (11/30)	
23 Wisconsin mento St.	Career 11, at DePaul (1/17/06)	\ \
ienu si.)
St.	Field Goal Attempts	
nah St.	Season 16, vs. Duke (11/21)	
U	Career 21, at Nebraska (11/30	1/05)
Hall	Free Throws	
Dame Isville	Season 6, vs. IUPUI (11/10)	
necticut	Career 11, at Valparaiso (11/27	7/06
	Free Throw Attempts	
innati	Season 7, vs. IUPUI (11/10)	
e Dame	Career 13, at Valparaiso (11/2)	7/06
n Hall	3-Point Field Goals	1700
rgh		4/00
lohn's S	Season 4, vs. Oklahoma St. (11	1/20
inova	Career 4, Five Times	
etown	3-Point Field Goal Attemp	ots
a Gulf Coast acuse	Season 6, vs. Oklahoma St. (11	1/20)
AST Tourney	Career 14, at Nebraska (11/30	/05)

Jaine	5 (Jait		lais																		
Year	GP	GS	Min	Avg	FG-FGA	Pct	3FG-FGA	Pct	FT-FTA	Pct	Off	Def	Tot	Avg	PF	FO	Ast	TO	Blk	Stl	Pts	Avg
2005-06	31	31	1,006	32.5	174-404	43.1	41-136	30.1	84-131	64.1	24	116	140	4.5	74	2	167	87	12	50	473	15.3
2006-07	34	34	1,130	33.2	171-445	38.4	50-184	27.2	114-175	65.1	20	84	104	3.1	72	0	167	89	5	64	506	14.9
2007-08	6	6	173	28.8	30-72	41.7	8-25	32.0	20-25	80.0	5	7	12	2.0	11	0	19	10	2	16	88	14.7
TOTAL	71	71	2,309	32.5	375-921	40.7	99-345	28.7	218-331	65.9	49	207	256	3.6	157	2	353	186	19	130	1,067	15.0

Seaso	n & Career Highs
Points	0
Season	22, vs. UWM (11/30)
Career	29, at DePaul (1/17/06)
Reboun	lds
Season	6, vs. Duke (11/21)
Career	11, at Louisville (3/1/06)
Assists	
Season	5, Twice
Career	10, Pittsburgh (3/3/07)
Steals	
	4, Twice
Career	5, Three Times
Blocked	d Shots
Season	1, Twice
Career	1, 15 Times
Field G	oals
Season	10, UWM (11/30)
Career	11, at DePaul (1/17/06)
Field G	oal Attempts
Season	16, vs. Duke (11/21)
Career	21, at Nebraska (11/30/05)
Free Th	nrows
Season	6, vs. IUPUI (11/10)
Career	11, at Valparaiso (11/27/06)
Free Th	nrow Attempts
	7, vs. IUPUI (11/10)
	13, at Valparaiso (11/27/06)
	Field Goals
Season	4, vs. Oklahoma St. (11/20)
Career	4, Five Times
3-Point	Field Goal Attempts
0	0 0 0 1 1 1 1 1 1 1 1 1 1

Page 21





maurice ACKER

Sophomore | Guard | 5-8 | 165 | Hazelcrest, III. | Hillcrest HS/Ball State

2007-08: In MU debut, played 12 minutes in season opener vs. IUPUI (11/10)... First basket as a Golden Eagle was a three-pointer to give MU a 23-17 firsthalf lead ... Played nine minutes vs. Utah Valley (11/12), tallying two assists, one steal and a rebound ... Recorded one rebound and one assist in eight minutes vs. Chaminade (11/19) ... Scored a season-high seven points on 3-for-6 shooting and recorded two assists and two rebounds vs. Oklahoma State (11/20) ... Had three assists and two steals, both season highs, while scoring five points in 14 minutes vs. Duke (11/21) ... Added five points and two assists vs. UW-Milwaukee (11/30) ...

200	7-0)8 5	Sta	tis	tic	\mathbf{s}				
min	fg-a	3fg-a	ft-a	reb	ast	to	bk	st	pf	pts
IUPUI12	1-2	1-2	0-1	1	1	1	0	0	1	3
Utah Valley9	0-1	0-1	0-0	1	2	2	0	1	2	0
at Chaminade8	0-2	0-2	0-0	1	1	1	0		1	0
vs. Okla. St16	3-6	1-2	0-0		2					7
		1-1	0-0				0			5
UWM13	1-6	0-3	3-4	1	2	1	0	0	1	5
at RV/23 Wisconsin										
Sacramento St.										
IPFW										
Coppin St. Savannah St.										
Providence										
at WVU										
Seton Hall										
Notre Dame										
at Louisville										
at Connecticut										
DePaul										
USF										
at Cincinnati										
Louisville										
at Notre Dame										
at Seton Hall										
Pittsburgh										
at St. John's										
Rutgers										
at Villanova										
Georgetown										
Florida Gulf Coast										
at Syracuse										
BIG EAST Tourney										

Season & Career HighsPointsSeason 7, vs. Oklahoma St. (11/20)Career 22, vs. Kent State (1/11/06)ReboundsSeason 2, vs. Oklahoma St. (11/20)Career 6, vs. Miami (Ohio) (1/14/06)AssistsSeason 3, vs. Duke (11/21)Career 10, vs. Buffalo (1/18/06)StealsSeason 2, vs. Duke (11/21)Career 3, Three TimesBlocked ShotsSeason -Career 1, vs. Miami (Ohio) (1/14/06)Field GoalsSeason 3, vs. Oklahoma St. (11/20)Career 6, vs. Kent State (1/11/06)
Career 22, vs. Kent State (1/11/06) Rebounds Season 2, vs. Oklahoma St. (11/20) Career 6, vs. Miami (Ohio) (1/14/06) Assists Season 3, vs. Duke (11/21) Career 10, vs. Buffalo (1/18/06) Steals Season 2, vs. Duke (11/21) Career 3, Three Times Blocked Shots Season – Career 1, vs. Miami (Ohio) (1/14/06) Field Goals Season 3, vs. Oklahoma St. (11/20) Career 6, vs. Kent State (1/11/06)
ReboundsSeason2, vs. Oklahoma St. (11/20)Career6, vs. Miami (Ohio) (1/14/06)AssistsSeason3, vs. Duke (11/21)Career10, vs. Buffalo (1/18/06)StealsSeason2, vs. Duke (11/21)Career3, Three TimesBlocked ShotsSeason-Career1, vs. Miami (Ohio) (1/14/06)Field GoalsSeason3, vs. Oklahoma St. (11/20)Career6, vs. Kent State (1/11/06)
ReboundsSeason2, vs. Oklahoma St. (11/20)Career6, vs. Miami (Ohio) (1/14/06)AssistsSeason3, vs. Duke (11/21)Career10, vs. Buffalo (1/18/06)StealsSeason2, vs. Duke (11/21)Career3, Three TimesBlocked ShotsSeason-Career1, vs. Miami (Ohio) (1/14/06)Field GoalsSeason3, vs. Oklahoma St. (11/20)Career6, vs. Kent State (1/11/06)
Career6, vs. Miami (Ohio) (1/14/06)AssistsSeason3, vs. Duke (11/21)Career10, vs. Buffalo (1/18/06)StealsSeason2, vs. Duke (11/21)Career3, Three TimesBlockedShotsSeason-Career1, vs. Miami (Ohio) (1/14/06)Field GoalsSeason3, vs. Oklahoma St. (11/20)Career6, vs. Kent State (1/11/06)
Assists Season 3, vs. Duke (11/21) Career 10, vs. Buffalo (1/18/06) Steals Season 2, vs. Duke (11/21) Career 3, Three Times Blocked Shots Season – Career 1, vs. Miami (Ohio) (1/14/06) Field Goals Season 3, vs. Oklahoma St. (11/20) Career 6, vs. Kent State (1/11/06)
Season 3, vs. Duke (11/21) Career 10, vs. Buffalo (1/18/06) Steals Season 2, vs. Duke (11/21) Career 3, Three Times Blocked Shots Season - Career 1, vs. Miami (Ohio) (1/14/06) Field Goals Season 3, vs. Oklahoma St. (11/20) Career 6, vs. Kent State (1/11/06)
Career10, vs. Buffalo (1/18/06)StealsSeason2, vs. Duke (11/21)Career3, Three TimesBlocked ShotsSeason-Career1, vs. Miami (Ohio) (1/14/06)Field GoalsSeasonSeason3, vs. Oklahoma St. (11/20)Career6, vs. Kent State (1/11/06)
Steals Season 2, vs. Duke (11/21) Career 3, Three Times Blocked Shots Season - Career 1, vs. Miami (Ohio) (1/14/06) Field Goals Season 3, vs. Oklahoma St. (11/20) Career 6, vs. Kent State (1/11/06)
Season 2, vs. Duke (11/21) Career 3, Three Times Blocked Shots Season – Career 1, vs. Miami (Ohio) (1/14/06) Field Goals Season 3, vs. Oklahoma St. (11/20) Career 6, vs. Kent State (1/11/06)
Career3, Three TimesBlocked ShotsSeasonCareer1, vs. Miami (Ohio) (1/14/06)Field GoalsSeason3, vs. Oklahoma St. (11/20)Career6, vs. Kent State (1/11/06)
Blocked Shots Season — Career 1, vs. Miami (Ohio) (1/14/06) Field Goals Season 3, vs. Oklahoma St. (11/20) Career 6, vs. Kent State (1/11/06)
Season — Career 1, vs. Miami (Ohio) (1/14/06) Field Goals Season 3, vs. Oklahoma St. (11/20) Career 6, vs. Kent State (1/11/06)
Career1, vs. Miami (Ohio) (1/14/06)Field GoalsSeason3, vs. Oklahoma St. (11/20)Career6, vs. Kent State (1/11/06)
Field GoalsSeason3, vs. Oklahoma St. (11/20)Career6, vs. Kent State (1/11/06)
Season 3, vs. Oklahoma St. (11/20) Career 6, vs. Kent State (1/11/06)
Career 6, vs. Kent State (1/11/06)
Field Goal Attempts
Season 6, Twice
Career 14 vs. Eastern Mich. (3/4/06)
Free Throws
Season 3, vs. UWM (11/30)
Career 10, vs. Bowling Green (1/21/06)
Free Throw Attempts
Season 4, vs. UWM (11/30)
Career 11, vs. Bowling Green (1/21/06)
3-Point Field Goals
Season 1, Three Times
Career 6, vs. Buffalo (1/18/06)
3-Point Field Goal Attempts
Season 3, vs. UWM (11/30/07)
Career 7, vs. Buffalo (1/18/07)

Acke	r's I	Care	er S	tats																		
Year	GP	GS	Min	Avg	FG-FGA	Pct	3FG-FGA	Pct	FT-FTA	Pct	Off	Def	Tot	Avg	PF	FO	Ast	TO	Blk	Stl	Pts	Avg
2007-08	6	0	72	12.0	7-20	35.0	3-11	27.3	3-5	60.0	1	6	7	1.2	9	0	11	9	0	3	20	3.3

Page 22





2007-08: Did not play in first three games of regular season ... Pulled down three rebounds in six minutes of action in exhibition vs. Northern State (11/4) ... Grabbed three rebounds in four minutes in collegiate debut vs. Oklahoma State (11/20) ... Recorded his first career basket and blocked shot vs. UW-Milwaukee (11/30) ...

200	7-0)8 S	Stat	is	tic	\mathbf{s}				
min	fg-a	3fg-a			ast	to	bk	st	pf	pts
IUPUI				NP						
Utah Valley				NP						
at Chaminade			-	NP		~	~	~	~	~
vs. Okla. St	0-0	0-0	0-0	-	0	0	0	0	0	0
vs. 13/10 Duke	1-1	0-0	0-0	NP 2	0	0	1	0	1	2
at RV/23 Wisconsin	1-1	0-0	0-0	2	U	0		0	I	2
Sacramento St.										
IPFW										
Coppin St.										
Savannah St.										
Providence										
at WVU										
Seton Hall										
Notre Dame										
at Louisville										
at Connecticut DePaul										
USF										
at Cincinnati										
Louisville										
at Notre Dame										
at Seton Hall										
Pittsburgh										
at St. John's										
Rutgers										
at Villanova										
Georgetown										
Florida Gulf Coast										
at Syracuse										
BIG EAST Tourney										

Seeco	n ^o Concor Uigha
<u>Seaso</u> Points	n & Career Highs
Season	2, vs. UWM (11/30)
	2, vs. UWM (11/30/07)
Reboun	,,,,,,
Season	3, vs. Oklahoma St. (11/20)
Career	3, vs. Oklahoma St. (11/20/07)
Assists	
Season	
Career	
Steals	
Season	
Career	
Blocked	l Shots
Season	1, vs. UWM (11/30)
Career	1, vs. UWM (11/30/07)
Field Go	
Season	1, vs. UWM (11/30)
Career	1, vs. UWM (11/30/07)
Field Go	oal Attempts
Season	1, vs. UWM (11/30)
Career	1, vs. UWM (11/30/07)
Free Th	rows
Season	
Career	
Free Th	row Attempts
Season	
Career	
3-Point	Field Goals
Season	
Career	
3-Point	Field Goal Attempts
Season	
Career	

Haze	l's (Care	er S	tats																		
Year	GP	GS	Min	Avg	FG-FGA	Pct	3FG-FGA	Pct	FT-FTA	Pct	Off	Def	Tot	Avg	PF	FO	Ast	TO	Blk	Stl	Pts	Avg
2007-08	2	0	13	6.5	1-1	1.000	0-0	.000	0-0	.000	0	5	5	2.5	1	0	0	0	1	0	2	1.0

Page 23



Season & Career Highs

20, Twice

10, vs. Oklahoma St. (11/20)

Points

Season

Career



dan FITZGERALD

Senior | Forward | 6-9 | 220 | St. Paul, Minn. | St. Thomas HS/Tulane


2007-08: Scored six points and had two rebounds, one assist and one steal in 19 minutes vs. IUPUI (11/10) in season opener ... Recorded a season-high five rebounds and tallied two points and two assists in 18 minutes vs. Utah Valley (11/12) ... Came off bench and saw 15 minutes of action in first game of Maui Invitational vs. Chaminade (11/19) ... Tallied a season-high 10 points and went 3-for-4 from beyond 3point arc vs. Oklahoma State (11/20) ... Connected on a pair of 3-pointers in as many attempts to lead all bench players in scoring with six points vs. Duke (11/21), along with teammate David Cubillan ... Did not play (Milwaukee (11/30) ... A points and shooting 83.3 from beyond the arc games played ...

ubillan Did not play (wrist) vs. UW-	Reboun	lds
lilwaukee (11/30) Averaging 5.3	Season	5, vs. Utah Valley (11/12)
pints and shooting 83.3 percent (5-6)	Career	8, vs. Rice (11/18/05)
om beyond the arc in last three	Assists	· · · · · · · · · · · · · · · · · · ·
mes played	Season	2, vs. Utah Valley (11/12)
	Career	8, vs. Rice (11/18/05)
	Steals	<i>i i</i>
	Season	1, Twice
2007-08 Statistics	Career	4, vs. UMBC (12/16/06)
min fg-a 3fg-a ft-a reb ast to bk st pf pts	Blocke	d Shots
alley*18 1-4 1-4 2-2 5 2 0 0 0 0 5	Season	—
minade15 0-0 0-0 0-0 1 0 1 0 0 3 0 la. St10 3-4 3-4 1-2 3 0 0 0 1 2 10	Career	2, vs. Pittsburgh (1/28/06)
/13 Duke15 2-2 2-2 0-0 0 0 0 0 4 6	Field G	oals
23 Wisconsin	Season	3, vs. Oklahoma St. (11/20)
nento St.	Career	6, Three Times
St.	Field G	oal Attempts
nah St.	Season	5, vs. IUPUI (11/10)
ence J	Career	10, Twice
Hall	Free Th	nrows
Dame sville	Season	2, vs. Utah Valley (11/12)
necticut I	Career	5, vs. Oral Roberts (11/25/05)
	Free Th	nrow Attempts
innati le	Season	2, Twice
e Dame	Career	6, vs. Oral Roberts (11/25/05)
n Hall rah	3-Point	Field Goals
John's	Season	3, vs. Oklahoma St. (11/20)
s nova	Career	6, vs. DePaul (1/25/06)
etown	3-Point	Field Goal Attempts
a Gulf Coast acuse	Season	5, vs. IUPUI (11/10)
AST Tourney	Career	10, Twice

FITZG	era	IQ'S	Care	er S	lais																	
Year	GP	GS	Min	Avg	FG-FGA	Pct	3FG-FGA	Pct	FT-FTA	Pct	Off	Def	Tot	Avg	PF	FO	Ast	TO	Blk	Stl	Pts	Avg
2005-06	31	2	617	19.9	56-117	47.9	30-74	40.5	21-29	72.4	24	51	75	2.4	78	4	51	57	6	20	163	5.3
2006-07	34	11	738	21.7	84-174	48.3	52-123	42.3	32-42	76.2	46	86	132	3.9	98	6	24	35	4	15	252	7.4
2007-08	5	2	77	15.4	8-15	53.3	8-15	53.3	3-4	75.0	4	7	11	2.2	11	0	3	2	0	2	27	5.4
TOTAL	70	15	1,432	20.5	148-306	48.4	90-212	42.5	56-75	74.7	74	144	218	3.2	187	10	68	94	10	37	442	6.3

Page 24





david CUBILLAN

Sophomore | Guard | 6-0 | 175 | Maracaibo, Venezuela | St. Benedict's Prep

2007-08: Played 23 minutes and scored nine points off the bench in season opener vs. IUPUI (11/10) ... Combined with Lazar Hayward to score all of MU's 23 bench points vs. Utah Valley (11/12), with 12 points on 4-for-8 shooting and a pair of three pointers ... Tied career-high with three steals and scored 11 points, all in the first half, in 24 minutes vs. Chaminade (11/19) ... Contributed 10 points on 4-for-5 shooting from field, including 2-for-2 from perimeter vs. Oklahoma State (11/20) ... Shot 2-for-4 from perimeter and contributed six points, two assists and one steal vs. Duke (11/21) ... Matched a season-high with 12 points on 5-of-9 shooting from field and dished out a career-high six assists in addition to four rebounds in seasonhigh 26 minutes vs. UW-Milwaukee (11/30) ... Has led MU in bench scoring five out of six games and has made at least two three-pointers in each game

this season	Career	6, vs. Uvvivi (11/30/07)
1115 SCaSUII	Steals	6
	Season	3, vs. Chaminade (11/19)
2007-08 Statistics	Career	3, Twice
min fg-a 3fg-a ft-a reb ast to bk st pf pts		ed Shots
JPUI		eu Shots
tah Valley	Season	_
Okla, St	Career	2, vs. Hillsdale (11/10/06)
10/13 Duke21 2-4 2-4 0-0 1 2 0 0 1 2 6	Field	Goals
M	Season	5, vs. UWM (11/30)
amento St.	Career	5, Twice
in St.	Field	Goal Attempts
nnah St.	Season	9, Twice
ence	Career	9, Twice
/U I Hall		· · ·
Dame		Throws
isville	Season	3, vs. Chaminade (11/19)
inecticut	Career	8, vs. Pittsburgh (3/3/07)
	Free	hrow Attempts
innati	Season	3, vs. Chaminade (11/19)
ille anne anno anno anno anno anno anno ann	Career	8, vs. Pittsburgh (3/3/07)
on Hall		t Field Goals
urgh		
John's	Season	2, Six Times
ers	Career	4, Twice
getown	3-Poin	t Field Goal Attempts
da Gulf Coast	Season	8, vs. IUPUI (11/10)
rracuse EAST Tourney	Career	8, Twice
3 LAST TOUTHEY	Caleer	

Cubi	llan	's C	areei	r Sta	ats																	
Year	GP	GS	Min	Avg	FG-FGA	Pct	3FG-FGA	Pct	FT-FTA	Pct	Off	Def	Tot	Avg	PF	FO	Ast	TO	Blk	Stl	Pts	Avg
2006-07	34	1	721	21.2	55-145	37.9	48-113	42.5	29-38	76.3	11	53	64	1.9	48	0	55	25	3	22	187	5.5
2007-08	6	0	136	22.7	21-43	48.8	12-32	37.5	6-6	1.000	3	7	10	1.7	5	0	16	5	0	6	60	10.0
TOTAL	40	1	857	21.4	76-188	40.4	60-145	41.4	35-44	79.5	14	60	74	1.9	53	0	71	30	3	28	247	6.2

Seaso	n & Career Highs
Points	C
Season	12, Twice
Career	20, vs. Pittsburgh (3/3/07)
Rebound	ds
Season	4, vs. UWM (11/30)
Career	5, Twice
Assists	
Season	6, vs. UWM (11/30)
Career	6, vs. UWM (11/30/07)
Steals	
Season	3, vs. Chaminade (11/19)
Career	3, Twice
Blocked	Shots
Season	-
Career	2, vs. Hillsdale (11/10/06)
Field Go	bals
Season	5, vs. UWM (11/30)
Career	5, Twice
Field Go	oal Attempts
Season	9, Twice
Career	9, Twice
Free Th	rows
Season	3, vs. Chaminade (11/19)
Career	8, vs. Pittsburgh (3/3/07)
Free Th	row Attempts
Season	3, vs. Chaminade (11/19)
Career	, · · · · · · · · · · · · · · · · · · ·
3-Point	Field Goals
Season	2, Six Times
Career	4, Twice
3-Point	Field Goal Attempts
Season	8, vs. IUPUI (11/10)
Caroor	

Page 25





dwight|BURKE

Junior | Forward | 6-8 | 250 | Brooklyn, N.Y. | St. Benedict's Prep

2007-08: Earned first-career start in season opening win vs. IUPUI (11/10) and contributed two points in 16 minutes ... Posted 12 points, including 10 in the first half, and tallied eight rebounds, both career-highs, while shooting 5-for-6 from the field vs. Utah Valley (11/12) ... Shot 2-for-3 with four points and four rebounds in 12 minutes vs. Chaminade (11/19) ... Recorded a career-high three steals and one block in 18 minutes vs. Oklahoma State (11/20) ... Played 11 minutes vs. Duke (11/21) and scored two points with two rebounds ... Contributed seven points on 3-for-3 shooting from field and grabbed three rebounds, including two on the offensive glass, vs. UW-Milwaukee (11/30/07) ...

200	7-0	8.8	Ital	is	tic	S				
≈00 min		3fg-a			ast		bk	st	pf	pts
IUPUI*	1-2	0-0	0-0	2	0	0	0	0	2	2
Utah Valley*	5-6	0-0	2-2	8	0	1	0	0	3	12
at Chaminade*12	2-3	0-0	0-0	4	0	1	0		3	
vs. Okla. St.*	0-1	0-0	1-2	1	0	3	1			1
vs. 13/10 Duke* 11	1-3	0-0	0-1	-	0		0	0	2	
UWM*18	3-3	0-0	1-4	3	1	1	1	0	1	7
at RV/23 Wisconsin										
Sacramento St.										
IPFW										
Coppin St.										
Savannah St.										
Providence										
at WVU										
Seton Hall										
Notre Dame										
at Louisville at Connecticut										
at Connecticut DePaul										
USF										
use at Cincinnati										
a cincinnau Louisville										
at Notre Dame										
at Seton Hall										
Pittsburgh										
at St. John's										
Rutgers										
at Villanova										
Georgetown										
Florida Gulf Coast										
at Syracuse										
BIG EAST Tourney										

Seaso	n & Career Highs
Points	
Season	12, vs. Utah Valley (11/12)
Career	12, vs. Utah Valley (11/12/07)
Reboun	ds
Season	8, vs. Utah Valley (11/12)
Career	8, vs. Utah Valley (11/12/07)
Assists	
Season	1, vs. UWM (11/30)
Career	2, vs. Texas Tech (11/20/06)
Steals	
	3, vs. Oklahoma St. (11/20)
	3, vs. Oklahoma St. (11/20/07)
Blockee	d Shots
Season	1, Twice
Career	2, Three Times
Field G	oals
Season	5, vs. Utah Valley (11/12)
Career	5, vs. Utah Valley (11/12/07)
Field G	oal Attempts
	6, vs. Utah Valley (11/12)
	6, vs. Utah Valley (11/12/07)
Free Th	nrows
	2, vs. Utah Valley (11/12)
	3, vs. West Virginina (1/13/07)
Free Th	nrow Attempts
	4, vs. UWM (11/30)
	4, Twice
3-Point	Field Goals
Season	_
Career	_
3-Point	Field Goal Attempts
Season	_
Career	—

Burke	e's	Care	eer S	stats																		
Year	GP	GS	Min	Avg	FG-FGA	Pct	3FG-FGA	Pct	FT-FTA	Pct	Off	Def	Tot	Avg	PF	FO	Ast	TO	Blk	Stl	Pts	Avg
2005-06	20	0	105	5.3	5-12	41.7	0-0	.000	6-9	66.7	5	10	15	0.8	24	0	1	9	3	1	16	0.8
2006-07	34	0	303	8.9	10-31	32.3	0-0	.000	8-30	26.7	28	34	62	1.8	51	0	3	16	14	5	28	0.8
2007-08	6	6	99	16.5	12-18	66.7	0-0	.000	4-9	44.4	10	10	20	3.3	14	0	1	6	2	3	28	4.7
TOTAL	60	6	507	8.5	27-61	44.3	0-0	.000	18-48	37.5	43	54	97	1.7	89	0	5	31	19	9	72	1.2

Page 26





lawrence BLACKLEDGE Senior | Forward | 6-8 | 185 | Carbondale, III. | Carbondale HS/SW Illinois Col.

2007-08: Did not play in season opener vs. IUPUI (11/10) ... Played six minutes and recorded one steal and one rebound vs. Utah Valley (11/12) ... Saw only two minutes of action against Chaminade (11/19) ... Picked up one defensive rebound and recorded one block in four minutes vs. Oklahoma State ... Played a total of three minutes in the second half vs. UW-Milwaukee (11/30) ...

UWM											
min fg.a 3fg.a ft-a reb ast to bk st pf pts IUPUI DNP DNP DNP 0 0 1 1 0 Utah Valley 0 0 0 0 1 1 0 utah Valley	200	7-0	18 5	ta	tie	tic					
IUPUI DNP Utah Valley 6 0-0 0-0 1 0 0 1 1 0 0 0 1 1 0 0 0 1 1 0 0 0 1 1 0 <th></th> <th></th> <th></th> <th></th> <th></th> <th></th> <th></th> <th>hk</th> <th>st</th> <th>nf</th> <th>nts</th>								hk	st	nf	nts
Utah Valley6 0-0 0-0 0 0 0 1 1 0 at Chaminade	IUPUI	igu	Jigu			ust	10	DIC	51	pi	<u>pt5</u>
at Chaminade		0-0	0-0			0	0	0	1	1	0
vs. 13/10 Duke DNP UWM		0-0	0-0	0-0	0	0	0	0	0	0	0
vs. 13/10 Duke DNP UWM		0-0	0-0	0-0	1	0	0				0
at RV/23 Wisconsin Sacramento St. IPFW Coppin St. Savannah St. Providence at WVU Seton Hall Notre Dame at Louisville at Connecticut DePaul USF at Cininati Louisville at Cininati Louisville at Notre Dame at Seton Hall Pittsburgh at Stein Hall Pittsburgh at St. John's Rutgers at Villanova Georgetown Florida Gulf Coast at Syracuse	vs. 13/10 Duke			1	DNP						
Sacramento St. IPFW Coppin St. Savannah St. Providence at WVU Seton Hall Notre Dame at Louisville at Connecticut DePaul USF at Cincinati Louisville at Notre Dame at Seton Hall Pittsburgh at Seton Hall Pittsburgh at St. John's Rutgers at Villanova Georgetown Florida Gulf Coast at Syracuse	UWM	0-0	0-0	0-0	0	0	0	0	0	1	0
IPFW Copin St. Savannah St. Providence at WVU Seton Hall Notre Dame at Louisville at Connecticut DePaul USF at Cincinnati Louisville at Notre Dame at Seton Hall Pittsburgh at St. John's Rutgers at Villanova Georgetown Florida Gulf Coast at Syracuse	at RV/23 Wisconsin										
Coppin St. Savamah St. Providence at WVU Seton Hall Notre Dame at Louisville at Connecticut DePaul USF at Cincinnati Louisville at Notre Dame at Seton Hall Pittsburgh at St. John's Rutgers at Villanova Georgetown Fiorida Gulf Coast at Syracuse	Sacramento St.										
Savannah St. Providence at WVU Seton Hall Notre Dame at Louisville at Connecticut DePaul USF at Cininati Louisville at Notre Dame at Seton Hall Pittsburgh at Stel on Hall Pittsburgh at St. John's Rutgers at Villanova Georgetown Florida Gulf Coast at Syracuse	IPFW										
Providence at WVU Seton Hall Notre Dame at Louisville at Connecticut DePaul USF at Cincinnati Louisville at Notre Dame at Seton Hall Pittsburgh at St. John's Rutgers at Villanova Georgetown Florida Gulf Coast at Syracuse											
at WVU Seton Hall Notre Dame at Louisville at Connecticut DePaul USF at Cincinnati Louisville at Notre Dame at Seton Hall Pittsburgh at St. John's Rutgers at Villanova Georgetown Florida Gulf Coast at Syracuse											
Seton Hall Notre Dame at Louisville at Connecticut DePaul USF at Cininati Louisville at Notre Dame at Seton Hall Pittsburgh at Set. John's Rutgers at Villanova Georgetown Fiorida Gulf Coast at Syracuse											
Notre Dame at Louisville at Connecticut DePaul USF at Cincinnati Louisville at Notre Dame at Notre Dame at Seton Hall Pittsburgh at St. John's Rutgers at Villanova Georgetown Florida Gulf Coast at Syracuse											
at Louisville at Connecticut DePaul USF at Cincinnati Louisville at Notre Dame at Seton Hall Pittsburgh at St. John's Rutgers at Villanova Georgetown Florida Gulf Coast at Syracuse											
al Connecticut DePaul USF at Cincinnati Louisville al Notre Dame al Seton Hall Pittsburgh at St. John's Rutgers at Villanova Georgetown Fiorida Gulf Coast at Syracuse											
DePaul USF at Cincinnati Louisville at Notre Dame at Seton Hall Pittsburgh at St. John's Rutgers at Villanova Georgetown Florida Gulf Coast at Syracuse											
USF at Cincinati Louisville at Notre Dame at Seton Hall Pittsburgh at St. John's Rutgers at Villanova Georgetown Florida Gulf Coast at Syracuse											
at Cincinnati Louisville at Notre Dame at Seton Hall Pittsburgh at St. John's Rutgers at Villanova Georgetown Florida Gulf Coast at Syracuse											
Louisville at Notre Dame at Seton Hall Pittsburgh at St. John's Rutgers at Villanova Georgetown Fiorida Gulf Coast at Syracuse											
al Notre Dame al Seton Hall Pittsburgh al St. John's Rutgers al Villanova Georgetown Florida Gulf Coast al Syracuse											
at Seton Hali Pittsburgh at St. John's Rutgers at Villanova Georgetown Florida Gulf Coast at Syracuse											
Pittsburgh at St. John's Rutgers at Villanova Georgetown Florida Gulf Coast at Syracuse											
at St. John's Rutgers at Villanova Georgetown Florida Gulf Coast at Syracuse											
Rutgers at Villanova Georgetown Florida Gulf Coast at Syracuse											
at Villanova Georgetown Florida Gulf Coast at Syracuse											
Georgetown Florida Gulf Coast at Syracuse											
Florida Gulf Coast at Syracuse											
at Syracuse											
BIG FAST Tourney	BIG EAST Tourney										

	n & Career Highs
Points	
Season	
Career	8, vs. Eastern Mich. (11/18/06)
Reboun	ds
Season	1, Twice
Career	7, vs. Eastern Mich. (11/18/06)
Assists	
Season	—
Career	2, Twice
Steals	
Season	1, vs. Utah Valley (11/12)
Career	2, Twice
Blocked	d Shots
	1, vs. Oklahoma St. (11/20)
Career	2, vs. N. Dakota St. (12/2/06)
Field G	oals
Season	_
Career	4, vs. Eastern Mich. (11/18/06)
Field G	oal Attempts
Season	
Career	8, vs. Eastern Mich. (11/18/06)
Free Th	nrows
Season	_
Career	2, vs. Oakland (12/19/06)
	nrow Attempts
Season	_ *
Career	4, vs. Hillsdale (11/10/06)
	Field Goals
Season	_
Career	_
3-Point	Field Goal Attempts
Season	
Career	2, vs. Morgan St. (12/22/06)

Black	kled	ge's	s Car	eer	Stats																	
Year	GP	GS	Min	Avg	FG-FGA	Pct	3FG-FGA	Pct	FT-FTA	Pct	Off	Def	Tot	Avg	PF	FO	Ast	TO	Blk	Stl	Pts	Avg
2006-07	19	0	122	6.4	14-31	45.2	0-2	00.0	5-11	45.5	14	13	27	1.4	9	0	9	9	7	5	33	1.7
2007-08	4	0	15	3.8	0-0	.000	0-0	.000	0-0	.000	0	2	2	0.5	2	0	0	0	1	1	0	0.0
TOTAL	23	0	137	6.0	14-31	45.2	0-2	.000	5-11	45.5	14	14	29	1.3	11	0	9	9	8	6	33	1.4

Page 27



Season & Career Highs

12, Twice

10, Twice

22, vs. Chaminade (11/19)

9, vs. Utah Valley (11/12)

10, vs. UWM (11/30)

25, vs. Morgan St. (12/22/06)

Points

Season

Career

Season

Career

Season

Career

Assists

Rebounds



jerel|<u>MCNEAL</u>

Junior | Guard | 6-3 | 200 | Chicago, III. | Hillcrest HS

2007-08: Led all scorers with 20 points on 8-of-11 shooting from field and tallied four rebounds and three steals in season opener vs. IUPUI (11/10) ... Scored seven points and recorded two steals and season-high nine rebounds, including six on the offensive glass, vs. Utah Valley (11/12) ... Registered a career-high 10 field goals (10-for-14) to score a seasonhigh 22 points vs. Chaminade (11/19) ... Poured in 20 points on 7-of-14 shooting, including 5-for-8 from free throw line, and had five rebounds and three assists vs. Oklahoma State (11/20) ... Scored 11 points, including season-high four assists vs. Duke (11/21) ... Named to Maui Invitational All-Tournament team ... Earned BIG EAST Honor Roll recognition on Nov. 26 ... 10 assists tied a career-high vs. UW-Milwaukee (11/30), in addition to 16 points, five rebounds and three steals ... A total of three 20-point games this

season leads MU	
Jeason reads nie	Steals
	Season 3. Twice
2007-08 Statistics	Career 7, N. Dakota St. (12/2/06)
min fg-a 3fg-a ft-a reb ast to bk st pf pts	Blocked Shots
IUPUI*	Season 1, vs. Utah Valley (11/12)
at Chaminade*	$\frac{1}{1} \frac{1}{1} \frac{1}$
vs. Okla. St.*	
vs. 13/10 Duke*30 4-7 0-2 3-4 3 4 3 0 1 4 11	Field Goals
UWM*	Season 10, vs. Chaminade (11/19)
Sacramento St.	Career 10, vs. Chaminade (11/19/07)
IPFW Coppin St.	Field Goal Attempts
Savannah St.	Season 14, Three Times
Providence	Career 22, Twice
at WVU	
Seton Hall Notre Dame	Free Throws
at Louisville	Season 5, vs. Oklahoma St. (11/20)
at Connecticut	Career 9, vs. Connecticut (1/10/07)
DePaul USF	Free Throw Attempts
at Cincinnati	A
Louisville	Season 8, vs. Oklahoma St. (11/20)
at Notre Dame	Career 13, vs. Connecticut (1/10/07)
at Seton Hall	3-Point Field Goals
Pittsburgh	
at St. John's	Season 2, vs. UWM (11/30)
Rutgers	Career 3, Twice
at Villanova Georgetown	3-Point Field Goal Attempts
Florida Gulf Coast	A
at Syracuse	Season 4, vs. UWM (11/30)
BIG EAST Tourney	Career 7, Twice

McNeal's Career Stats GΡ GS Year Min Avg FG-FGA Pct 3FG-FGA Pct FT-FTA Pct Off Def Tot Avg PF FO Ast ΤO Blk Stl Pts Avg 31 31 2005-06 853 138-312 11.1 27.5 44.2 13-46 28.3 54-72 75.0 100 140 77 64 343 40 85 88-129 2006-07 29 29 876 30.2 154-369 41.7 30-96 31.3 68.2 50 88 138 4.8 102 109 76 426 14.7 16 52.8 4-13 12 2007-08 173 28.8 38-72 30.8 16-27 59.3 12 29 4.8 0 21 14 96 16.0 158-228 TOTAL 47-155 13.1 66 1,902 28.8 330-753 43.8 30.3 69.3 205 307 4.7 196 249 865

Page 28

.

. .



Season & Career Highs

22, Twice

13, vs. Oklahoma St. (11/20)

Points

Season

Career

Pohounde



wesley MATTHEWS

Junior | Guard | 6-5 | 215 | Madison, Wis. | Madison Memorial HS

2007-08: Contributed 10 points on 4for-6 shooting, including four rebounds in season opener vs. IUPUI (11/10) ... Tallied six points with season-high seven rebounds and three assists vs. Utah Valley (11/12) ... Played 31 minutes and went 4-for-6 from free throw line, scoring six points against Chaminade (11/19)... Registered a season-high 13 points on 4-for-6 shooting from field and was perfect (5-5) from charity stripe vs. Oklahoma State (11/20) ... Played a season-high 34 minutes and added 12 points on 4-for-9 shooting, including 3for-3 from charity stripe, to go along with season-high two steals vs Duk (11/21) ... four rebou Milwaukee

with season-high two steals vs. Duke	Reboun	ds
(11/21) Contributed nine points,	Season	7, vs. Utah Valley (11/12)
four rebounds and a block vs. UW-	Career	13, vs. Lewis (12/28/05)
/ilwaukee (11/30)	Assists	
	Season	3, vs. Utah Valley (11/12)
	Career	6, Three Times
	Steals	
	Season	2, vs. Duke (11/21)
2007-08 Statistics	Career	6, S. Dakota St. (12/3/05)
min fg-a 3fg-a ft-a reb ast to bk st pf pts JPUI*	Blocked	
tah Valley*	Season	1, Twice
Chaminade*	Career	2, vs. Savannah St. (12/30/06)
. 13/10 Duke*	Field G	oals
NM*	Season	4, Three Times
cramento St.	Career	7, Six Times
FW ppin St.	Field G	oal Attempts
vannah St.	Season	10, vs. UWM (11/30)
ovidence WVU	Career	18, Twice
ton Hall	Free Th	rows
btre Dame Louisville	Season	5, vs. Oklahoma St. (11/20)
Connecticut	Career	12, vs. Villanova (2/19/07)
ePaul SF	Free Th	row Attempts
Cincinnati	Season	6, vs. Chaminade (11/19)
uisville Notre Dame	Career	12, Twice
Seton Hall	3-Point	Field Goals
ittsburgh St. John's	Season	1, Three Times
utgers	Career	3, Three Times
eorgetown	3-Point	Field Goal Attempts
orida Gulf Coast	Season	4, vs. UWM (11/30)
l Syracuse IG EAST Tourney	Career	4. Seven Times

Mattr	iew	SC	aree	l Slà	llS																	
Year	GP	GS	Min	Avg	FG-FGA	Pct	3FG-FGA	Pct	FT-FTA	Pct	Off	Def	Tot	Avg	PF	FO	Ast	TO	Blk	Stl	Pts	Avg
2005-06	23	13	573	24.9	65-163	39.9	14-32	43.8	63-80	78.8	34	59	93	4.0	51	0	51	52	5	29	207	9.0
2006-07	34	34	1,062	31.2	133-304	43.8	23-80	28.8	141-183	77.0	64	115	179	5.3	84	4	75	84	5	49	430	12.6
2007-08	6	6	169	28.2	19-43	44.2	3-12	25.0	15-20	75.0	7	18	25	4.2	18	0	7	14	2	5	56	9.3
TOTAL	63	53	1,804	28.6	217-510	42.5	40-124	32.3	219-283	77.4	105	192	297	4.7	153	4	133	150	12	83	693	11.0

Page 29





lazar HAYWARD

Sophomore | Forward | 6-6 | 225 | Buffalo, N.Y. | Notre Dame Prep

2007-08: Led all reserves with 11 points in 16 minutes on 4-for-5 shooting from the field in season opener vs. IUPUI (11/10) ... Combined with David Cubillan to score all 23 of MU's bench points with 11 points on 5-for-7 shooting in addition to five rebounds vs. Utah Valley (11/12) ... In first start of the season, scored 15 points and had eight rebounds vs. Chaminade (11/19)... Tied a career-high with four steals and two blocks set a career mark against Oklahoma State (11/20), in addition to seven points and four rebounds ... Tallied 14 points, while shooting 71.4 percent (5-7) from the field vs. Duke (11/21) ... Averaged 12.0 points and 5.0 rebounds a game at Maui Invitational ... Netted 19 points and had 11 rebounds, both careerhighs, in producing first-career doubledouble and MU's first double-double of the season vs. UW-Milwaukee (11/30)... Averaging 13.8 points and 6.5 rebounds per game as a starter ...

_	-									
200	7-0)8 S	Stat	tis	tic	\mathbf{s}				
		3fg-a								
IUPUI					1	0	0	0	2	11
Utah Valley24		0-1	1-2		1	1	1	0	0	11
at Chaminade*33		0-1					1	1		
vs. Okla. St.*	2-8	0-1	3-3	4	1		-	4		7
vs. 13/10 Duke*20	5-7	1-1	3-4	3	0					14
UWM*	8-13	2-3	1-2	11	1	0	1	1	3	19
at RV/23 Wisconsin										
Sacramento St.										
IPFW										
Coppin St.										
Savannah St.										
Providence										
at WVU										
Seton Hall										
Notre Dame										
at Louisville										
at Connecticut										
DePaul										
USF										
at Cincinnati										
Louisville										
at Notre Dame										
at Seton Hall										
Pittsburgh										
at St. John's										
Rutgers at Villanova										
Georgetown Florida Gulf Coast										
at Syracuse										
BIG EAST Tourney										
BIG EAST TOURNEY										

Seaso	n & Career Highs
Points	0
Season	19, vs. UWM (11/30)
Career	19, vs. UWM (11/30/07))
Rebound	ds
Season	11, vs. UWM (11/30)
Career	11, vs. UWM (11/30/07)
Assists	
Season	1, Five Times
Career	3, vs. Louisville (2/17/07)
Steals	
Season	4, vs. Oklahoma St. (11/20)
Career	
Blocked	
Season	2, vs. Oklahoma St. (11/20)
Career	2, vs. Oklahoma St. (11/20)
Field Go	pals
Season	8, vs. UWM (11/30)
Career	8, vs. UWM (11/30/07)
Field Go	oal Attempts
Season	13, vs. UWM (11/30)
Career	13, Twice
Free Th	rows
Season	3, Five Times
	8, vs. Providence (1/4/07)
	row Attempts
	4, Twice
Career	
3-Point	Field Goals
Season	_, (
Career	2, Three Times
	Field Goal Attempts
Season	3, vs. UWM (11/30)
Career	4, Three Times

Наум	/arc	's C	aree	er Sta	ats																	
Year	GP	GS	Min	Avg	FG-FGA	Pct	3FG-FGA	Pct	FT-FTA	Pct	Off	Def	Tot	Avg	PF	FO	Ast	TO	Blk	Stl	Pts	Avg
2006-07	34	16	553	16.3	83-194	42.8	10-48	20.8	48-72	66.7	61	63	124	3.6	73	1	10	35	3	20	224	6.6
2007-08	6	4	152	25.3	30-51	58.8	3-8	37.5	14-18	77.8	10	25	35	5.8	13	0	5	8	5	6	77	12.8
TOTAL	40	20	705	17.6	113-245	46.1	13-56	23.2	62-90	68.8	71	88	159	4.0	86	1	15	43	8	26	301	7.5

Page 30





ousmane BARRO

Senior | Forward | 6-10 | 235 | Dakar, Senagal | Chicago Julian HS

2007-08: Posted a game-high two blocks, led MU with seven rebounds, while two assists tied a career-high in season opener vs. IUPUI (11/10) ... Played in 14 minutes vs. Utah Valley (11/12) ... Registered a career-high four steals vs. Chaminade (11/19), including five points and nine rebounds ... Had season-high 10 rebounds and notched five points and two assists in just 18 minutes vs. Oklahoma State (11/20) ... Scored five points and recorded five rebounds and two blocks vs. Duke (11/21) ... Averaged 8.0 rebounds and 1.7 blocks at Maui Invitational ... Shot 2-for-3 from the field and 2-for-2 from free throw line, totaling six points vs. UW-Milwaukee (11/30) ...

200	7-()8 S	Sta	tis	tic	s				
	fg-a	3fg-a	ft-a	reb	ast	to	bk	st	pf	pts
IUPUI	1-2	0-0	1-2	7	2	2	2	0	2	3
Utah Valley14	0-0	0-0	0-0	0	0			1		
	1-2	0-0	3-4	9		1		4		
vs. Okla. St	2-2	0-0	1-2	10			1			
		0-0		5	1		2	0	3	5
	2-3	0-0	2-2	2	0	0	2	0	3	6
at RV/23 Wisconsin										
Sacramento St.										
IPFW										
Coppin St. Savannah St.										
Providence										
at WVU										
Seton Hall										
Notre Dame										
at Louisville										
at Connecticut										
DePaul										
USF										
at Cincinnati										
Louisville										
at Notre Dame										
at Seton Hall										
Pittsburgh										
at St. John's										
Rutgers										
at Villanova										
Georgetown Florida Gulf Coast										
at Syracuse										
BIG EAST Tourney										
DIG LAST TOUTTRY										

Seaso	n & Career Highs
Points	0
Season	5, Three Times
Career	21 vs. N'Western St. (12/1/06)
Reboun	
Season	10, vs. Oklahoma St. (11/20)
Career	13, Three Times
Assists	
Season	2, Twice
Career	2, Five Times
Steals	
	4, vs. Chaminade (11/19)
Career	4, vs. Chaminade (11/19)
Blocke	
Season	2, Three Times
Career	3, Eight Times
Field G	oals
Season	2, Twice
Career	10, vs. N'Western St. (12/1/06)
Field G	oal Attempts
Season	6, vs. Duke (11/21)
Career	13, vs. N'Western St. (12/1/06)
Free Th	nrows
Season	3, vs. Chaminade (11/19)
	5, vs. Winthrop (11/19/05)
Free Th	nrow Attempts
Season	4, vs. Chaminade (11/19)
Career	
3-Point	Field Goals
Season	—
Career	—
3-Point	Field Goal Attempts
Season	—
Career	—

Barro)'S (Care	eer S	tats																		
Year	GP	GS	Min	Avg	FG-FGA	Pct	3FG-FGA	Pct	FT-FTA	Pct	Off	Def	Tot	Avg	PF	FO	Ast	TO	Blk	Stl	Pts	Avg
2004-05	27	4	271	10.0	19-39	48.7	0-0	.000	16-25	64.0	24	37	61	2.3	51	2	2	29	9	3	54	2.0
2005-06	31	14	419	13.5	56-87	64.4	0-0	.000	23-42	54.8	45	43	88	2.8	69	2	13	30	15	19	135	4.4
2006-07	34	34	919	27.0	118-197	59.9	0-0	.000	40-65	61.5	103	131	234	6.9	87	1	12	52	35	24	276	8.1
2007-08	6	0	112	18.7	8-15	53.3	0-0	.000	8-12	66.7	9	24	33	5.5	19	1	5	5	9	5	24	4.0
TOTAL	98	52	1,721	17.6	203-338	60.0	0-0	.000	87-144	60.4	181	235	416	4.2	226	6	38	114	68	51	489	5.0



007-08: Did not pl nree regular season g ninute of action in ex lorthern State (11/4) ninute vs. Oklahoma emifinal of Maui Invit ne minute in the sec filwaukee (11/30)	ames Saw one hibtion game vs.) Played one State (11/20) in ational Played			
JPUI tah Valley t Chaminade s. Okla. St	reb ast to bk st pf pts DNP <th></th> <th></th> <th>Season & Career Highs Points Season – Career – Rebounds Season – Career 1, vs. Delaware St. (12/22/06) Assists Season – Career 2, vs. S. Dakota St. (12/3/06) Steals Season – Career 1, vs. Rutgers (2/7/07) Blocked Shots Season – Career – Field Goals Season – Career – Field Goal Attempts Season – Career 2, vs. Delaware St. (12/22/06) Free Throws Season – Career – Free Throw Attempts Season – Career – Free Throw Attempts Season – Career – 3-Point Field Goals Season – Care</th>			Season & Career Highs Points Season – Career – Rebounds Season – Career 1, vs. Delaware St. (12/22/06) Assists Season – Career 2, vs. S. Dakota St. (12/3/06) Steals Season – Career 1, vs. Rutgers (2/7/07) Blocked Shots Season – Career – Field Goals Season – Career – Field Goal Attempts Season – Career 2, vs. Delaware St. (12/22/06) Free Throws Season – Career – Free Throw Attempts Season – Career – Free Throw Attempts Season – Career – 3-Point Field Goals Season – Care

Г

Page 32

CAREER GAME-BY-GAME STATISTICS

Dominic James

2006-07 Statistics

Dan Fitzgerald

David Cubillan

0000 07

$\begin{array}{c c c c c c c c c c c c c c c c c c c $	
$ \begin{array}{llllllllllllllllllllllllllllllllllll$	
Detroit	
Eastern Michigan*25 6-11 3-6 2-4 2 6 4 0 0 3 17 vs. Texas Tech*32 7-15 1-6 1-4 1 1 4 0 0 3 16 vs. Duke*	
vs. Texas Tech [*]	
vs. Duke*	
at Valgaraiso*	
Northwestern St.* 31 7.12 0.3 5.7 5 6 1 0 2 2 19 North Dakota St.* 33 5.7 2.2 6 3 1 2 2 8 Delaware St.* 33 5.7 2.2 4 1 1 0 2 2 19 UMBC* 36 8.16 0.6 6 1 2 0 2 2 19 UMBC* 31 8.14 1.2 3.5 6 9 6 0 1 20 Savannah St.* 32 5.11 1.8 5.7 2 4 1 0 2 3 12 Yarcuse* 32 3.12 0.7 0.3 5 4 0 3 2 17 West Virginia* 39 6.14 4.9 7.8 1 5 0 0 3 23 16 Providence* 31 2.11 0.4 4 4 0 1	
Delaware St.*	
Delaware St.*	
Delaware St.*	
Wisconsin*	
UMBC*	
Oakland*	
Morgan St.*	
$\begin{array}{c c c c c c c c c c c c c c c c c c c $	
$\begin{array}{c c c c c c c c c c c c c c c c c c c $	
$\begin{array}{c c c c c c c c c c c c c c c c c c c $	
al Connecticut"	
West Virginia West Virginia 11 West Virginia 11 at Louisville* 33 8-1 5 6 4 0 0 1 At Pittsburgh* 33 6-14 4 3 6 0 0 1 <td colsp<="" td=""></td>	
at Louisville*	
at Pittsburgh*	
Seton Hall	
Seton Half	
at USF*	
$\begin{array}{c ccccccccccccccccccccccccccccccccccc$	
Rutgers*	
at Georgetown*	
at DePaul*	
Louisville*	
$\begin{array}{c ccccccccccccccccccccccccccccccccccc$	
at Note Dame*	
Pittsburgh*	
vs. St. John's*37 2.14 0.9 5.6 5 8 5 0 1 2 9 vs. Pittsburgh*35 5.12 2.8 4.4 3 5 2 0 1 3 16 vs. Michigan St.*36 6.16 4.10 2.2 2 2 3 0 2 0 18 20005-06 Statistics min fig-a 3fg-a ft-a reb ast to bk st pf pfs Rice*	
vs. Pittsburgh*35 5-12 2-8 4-4 3 5 2 0 1 3 16 vs. Michigan St.*36 6-16 4-10 2-2 2 2 2 3 0 2 0 18 2005-06 Statistics Common fig-a 3fg-a ft-a reb ast to bk st pf pts Rice*30 A-12 3-7 5-7 6 9 2 1 3 16 Winthrop*37 5-13 2-7 3-4 2 7 4 0 2 2 1 3 16 Winthrop*37 5-13 2-7 3-4 2 7 4 0 2 1 3 16 Winthrop*32 5-11 0-3 4-6 3 0 1 3 15 vs. South Carolina*32 3-12 2-7 4-6 2 9 3 0 0 12 vs. South Carolina*32 3-12 2-7 4-6 2 9 3 0 0 12 vs. South Carolina .2' vs. South Carolina*32 9-21 4-14 00 8 3 0 1 4	
vs. Pittsburgh*35 5-12 2-8 4-4 3 5 2 0 1 3 16 vs. Michigan St.*36 6-16 4-10 2-2 2 2 2 3 0 2 0 18 2005-06 Statistics Common fig-a 3fg-a ft-a reb ast to bk st pf pts Rice*30 A-12 3-7 5-7 6 9 2 1 3 16 Winthrop*37 5-13 2-7 3-4 2 7 4 0 2 2 1 3 16 Winthrop*37 5-13 2-7 3-4 2 7 4 0 2 1 3 16 Winthrop*32 5-11 0-3 4-6 3 0 1 3 15 vs. South Carolina*32 3-12 2-7 4-6 2 9 3 0 0 12 vs. South Carolina*32 3-12 2-7 4-6 2 9 3 0 0 12 vs. South Carolina .2' vs. South Carolina*32 9-21 4-14 00 8 3 0 1 4	
vs. Michigan St.*	
2005-06 Statistics min fg-a 3fg-a ft-a reb ast to bk st pf pls Rice*	
min fg-a 3fg-a ft-a reb ast to bk st pf pts Rice*	
min fg-a 3fg-a ft-a reb ast to bk st pf pts Rice*	
Rice*	
Winthrop* 37 5-13 2-7 3-4 2 7 4 0 2 2 15 Winthrop Winthrop 20 vs. E. Washington* .32 5-11 0-3 4-6 3 6 1 2 5 14 vs. E. Washington 27 4-6 3 6 1 2 5 14 vs. E. Washington 28 3 0 1 31 5 vs. South Carolina* 29 3 0 0 0 12 vs. South Carolina* 32 3-12 2-7 4-6 2 9 3 0 0 0 12 vs. South Carolina vs. South Carolina <td< td=""></td<>	
vs. South Carolina*32 3-12 2-7 4-6 2 9 3 0 1 3 15 Vs. South Carolina*32 vs. South Carolina*32 9-12 vs. South Carolina *33 3 1 4 22 vs. South Carolina *33 2-7 4-6 2 9 3 0 1 3 15 Vs. South Carolina *21 at Nebraska*	
vs. South Carolina*	
vs. South Carolina*	
at Nebraska*	
South Dakota St.*	
Valparaiso*	
Valparaiso*	
at Wisconsin*	
San Francisco*	
Oakland*	
Delaware St.*	
Connecticut*	
Cincinnati*	
at Seton Hall*	
at West Virginia* 34 10-15 3-5 5-7 6 8 7 0 2 1 28 at West Virginia* 24	
at DePaul*	
Notre Dame*	
DePaul*	
at Pittsburgh*30 7-15 2-4 0-0 6 3 0 0 4 3 16 at Pittsburgh29	
St. John's*	
at Villanova*	
at Villanova*	
at Villanova*	
al Villanova*	
at Villanova*	

200	6-0)7 S	ta	tis	tic	\mathbf{s}				
min	fg-a	3fg-a	ft-a	reb	ast	to	bk	st	pf	pts
Hillsdale19	2-2	1-1	0-0	4	3	2	0	0	2	5
Idaho St	1-5	1-5	3-6	5	2	2	0	0	2	6
Detroit	1-1	0-0	0-0	1	1	1	0	1	2	2
Eastern Michigan24	4-9	2-5	2-2	3	0	1	0	2	1	12
vs. Texas Tech13	2-3	1-2	0-0	3	1	0	0	1	3	5
vs. Duke	3-7	1-3	1-3	5	0	0	0	1	2	8
at Valparaiso	0-1	0-1	0-0	7	1	0	0	0	3	0
Northwestern St 19	1-2	1-2	1-2	6	1	3	0	0	3	4
North Dakota St14	2-7	1-4	1-1	6	0	0	0	0	4	6
Delaware St.*26	5-7	3-5	0-0	7	1	1	0	0	2	13
Wisconsin*	1-3	0-1	0-0	2	1	1	0	0	2	2
UMBC*18	3-4	2-3	0-1	6	1	1	0	4	3	8
Oakland	1-2	1-2	1-1	4	0	2	0	1	1	4
Morgan St.*	4-5	3-4	0-0	2	0	0	0	0	2	11
Savannah St.*	2-4	1-3	2-2	5	1	2	1	1	0	7
at Providence25	3-8	1-5	1-1	5	1	2	0	0	4	8
Syracuse	0-0	0-0	0-0	1	0	3	0	0	5	0
at Connecticut 14	1-2	1-2	0-0	1	0	0	0	0	4	3
West Virginia19	1-4	0-3	0-0	5	3	1	0	0	5	2
at Louisville*	2-6	1-5	1-1	5	0	1	0	0	2	6
at Pittsburgh	4-7	4-6	2-2	2	1	0	0	1	5	14
Seton Hall	2-3	2-3	0-0	1	0	1	1	0	4	6
at USF14	3-3	2-2	0-0	2	1	0	0	0	4	8
Providence	5-7	4-6	0-0	5	1	0	0	1	1	14
Rutgers*	4-14	2-7	0-0	4	0	0	1	0	2	10
at Georgetown27	3-4	1-2	0-0	3	1	1	1	0	2	7
at DePaul	6-10	3-6	1-2	4	1	1	0	1	5	16
Louisville	3-4	2-2	1-1	3	0	1	0	0	2	3
Villanova9	0-1	0-0	3-3	0	0	1	0	0	2	3
at Notre Dame29	1-8	1-8	2-2	7	1	2	0	0	3	5
Pittsburgh*27	0-4	0-3	2-2	5	0	2	0	0	3	2
vs. St. John's*31	6-10	4-8	4-5	5	0	0	0	0	5	20
vs. Pittsburgh*	6-10	4-8	4-5	4	1	2	0	1	3	20
vs. Michigan St.*25	2-7	2-6	0-0	4	0	0	0	0	5	6

200	5-0)6 S	sta	tis	tic	s				
min		3fg-a		reb	ast	to	bk	st	pf	pts
Rice	3-6	2-3	1-2	8	8	2	1	0	1	9
Winthrop	1-3	0-2	0-0	0	0	1	0	1	2	2
vs. E. Washington 13	1-2	1-2	0-0	0	1	1	0	1	5	3
vs. Oral Roberts25	3-4	0-1	5-6	4	1	1	0	2	2	11
vs. South Carolina29	1-2	0-1	0-0	3	2	4	0	0	1	2
at Nebraska	0-2	0-1	1-2	3	0	3	0	0	2	1
South Dakota St 19	5-5	1-1	0-0	3	2	1	0	1	1	11
Valparaiso17	2-5	2-5	2-2	3	1	2	0	1	2	8
at Wisconsin19	3-4	1-2	0-0	3	1	2	0	1	5	7
San Francisco15	0-1	0-1	0-0	2	0	0	0	0	4	0
Oakland	1-6	1-4	0-0	1	1	1	0	0	1	3
Delaware St	2-4	0-1	0-0	2	4	3	0	1	1	4
Lewis	2-4	1-2	0-0	2	4	3	0	0	3	5
Connecticut11	0-2	0-0	0-0	3	1	0	0	0	5	0
Cincinnati25	2-5	0-1	0-1	1	4	3	1	0	1	4
at Seton Hall*23	0-2	0-2	1-2	3	1	3	0	0	3	1
at West Virginia*28	3-7	1-5	0-0	3	1	3	0	1	3	7
at DePaul	0-1	0-1	0-2	2	1	0	0	1	5	0
Notre Dame	2-3	1-2	1-1	3	1	1	1	0	1	6
DePaul	6-10	6-7	0-0	2	0	3	0	3	1	18
at Pittsburgh25	2-4	2-3	2-2	1	1	5	2	2	4	8
St. John's	2-5	2-5	2-2	0	1	1	1	1	3	8
at Villanova	1-2	0-1	0-0	5	0	4	0	0	2	2
at Rutgers	2-4	2-3	2-2	6	1	2	0	0	4	8
Georgetown17	0-2	0-2	0-0	2	0	1	1	0	1	0
Pittsburgh	2-3	1-2	0-0	1	4	1	0	0	3	5
at Notre Dame17	4-6	2-4	0-0	3	2	2	0	1	1	10
at Louisville	0-3	0-2	0-0	3	0	1	0	0	4	0
Providence	3-4	3-4	2-3	0	6	1	0	0	3	11
vs. Georgetown 16	1-2	1-2	0-0	0	1	1	0	0	0	3
vs. Alabama15	2-4	0-2	2-2	3	1	1	0	2	4	6

200	6-0)7 S	Sta	tis	tic	\mathbf{s}				
min	fg-a	3fg-a	ft-a	reb	ast	to	bk	st	pf	pts
Hillsdale19	2-3	1-2	0-1	2	1	2	0	1	2	5
Idaho St	0-1	0-1	0-0	2	1	0	1	0	1	0
Detroit	3-5	2-3	2-2	0	2	2	0	0	2	10
Eastern Michigan16	3-4	3-4	1-2	1	5	1	0	0	1	10
vs. Texas Tech28	4-6	3-5	0-0	5	1	1	0	1	2	11
vs. Duke	1-3	1-3	2-3	1	0	1	0	0	2	5
at Valparaiso23	1-3	1-3	1-2	2	1	1	0	1	0	4
Northwestern St 22	1-5	1-4	0-0	2	4	1	0	3	2	3
North Dakota St 15	3-4	2-3	0-0	1	3	1	0	0	2	8
Delaware St19	1-2	1-1	0-0	0	4	0	0	2	0	3
Wisconsin	1-5	1-2	0-0	2	1	0	0	1	1	3
UMBC19	1-5	1-5	0-2	1	2	0	0	1	0	3
Oakland	2-3	2-2	2-2	2	2	3	1	0	2	8
Morgan St15	1-2	0-1	0-0	0	1	0	0	1	0	2
Savannah St10	0-0	0-0	0-0	0	2	0	0	0	2	0
at Providence*30	1-7	1-5	0-0	2	1	1	0	2	0	3
Syracuse	2-5	2-5	0-0	1	1	2	0	1	3	6
at Connecticut 12	0-2	0-0	0-0	1	1	1	0	0	1	0
West Virginia24	5-5	4-4	0-0	4	0	1	0	1	1	14
at Louisville	0-2	0-2	0-0	1	0	0	0	0	2	0
at Pittsburgh	0-3	0-2	0-0	4	2	2	0	0	1	0
Seton Hall13	0-3	0-1	0-0	1	1	0	0	0	2	0
at USF	3-7	3-6	0-0	3	2	3	0	1	1	9
Providence	2-4	2-3	0-0	3	1	2	0	1	1	6
Rutgers	2-6	2-5	4-4	3	2	0	0	0	1	10
at Georgetown26	1-8	1-6	0-0	2	1	0	0	0	1	3
at DePaul	0-1	0-1	0-0	0	1	1	0	1	2	0
Louisville	1-4	1-3	1-2	4	0	0	0	1	0	4
Villanova	2-6	2-6	2-2	1	1	0	0	0	2	8
at Notre Dame27	2-6	2-5	4-4	1	2	0	0	2	2	10
Pittsburgh	4-7	4-7	8-8	5	2	0	0	0	2	20
vs. St. John's19	1-3	1-1	2-4	2	1	0	0	0	2	5
vs. Pittsburgh30	2-7	1-4	0-0	3	3	0	0	0	3	5
vs. Michigan St27	3-8	3-8	0-0	2	3	1	0	1	2	9



Page 33

CAREER GAME-BY-GAME STATISTICS

Dwight Burke

Lawrence Blackledge

Jerel McNeal

٦

		07 S								
min		3fg-a		reb						pts
Hillsdale6	1-1	0-0	0-0	2	0	0	0	0	0	2
Idaho St2	0-1	0-0	0-0	1	0	0	0	0	0	0
Detroit4	0-0	0-0	0-0	0	0	0	2	0	0	0
Eastern Michigan12	1-2	0-0	1-3	2	0	0	1	0	3	3
vs. Texas Tech14	2-2	0-0	0-0	3	2	0	1	0	2	4
vs. Duke	0-0	0-0	0-0	2	0	0	0	0	3	0
at Valparaiso7	0-0	0-0	0-0	0	0	1	0	1	4	0
Northwestern St6	0-0	0-0	0-0	1	0	2	0	0	1	0
North Dakota St 11	0-1	0-0	0-0	3	0	0	0	0	0	0
Delaware St	0-0	0-0	0-2	2	0	0	0	0	2	0
Wisconsin7	0-0	0-0	0-0	0	0	0	0	1	0	0
UMBC17	0-3	0-0	0-2	3	0	1	2	0	1	0
Oakland	0-1	0-0	0-0	0	0	1	0	0	2	0
Morgan St	0-0	0-0	0-0	1	0	0	0	0	1	0
Savannah St6	0-0	0-0	0-0	0	0	0	0	0	0	0
at Providence4	0-0	0-0	0-0	0	0	0	0	0	2	0
Syracuse	0-1	0-0	0-0	5	0	1	2	0	2	0
at Connecticut23	2-5	0-0	1-2	7	0	1	2	1	4	5
West Virginia13	1-1	0-0	3-4	4	0	0	0	0	2	5
at Louisville	0-0	0-0	0-0	1	0	2	0	0	1	0
at Pittsburgh10	1-1	0-0	0-2	3	0	1	0	0	2	2
Seton Hall	1-1	0-0	0-3	2	0	0	1	0	1	2
at USF11	0-2	0-0	0-0	4	1	2	0	0	2	0
Providence5	0-0	0-0	0-0	0	0	1	0	0	1	0
Rutgers7	0-1	0-0	1-2	1	0	0	0	0	1	1
at Georgetown8	0-1	0-0	1-2	2	0	0	0	0	0	1
at DePaul4	0-0	0-0	0-2	1	0	0	0	0	0	0
Louisville11	0-1	0-0	0-0	1	0	1	2	0	2	0
Villanova	0-1	0-0	0-2	3	0	0	0	0	4	0
at Notre Dame19	1-3	0-0	0-0	5	0	0	1	1	2	2
Pittsburgh	0-0	0-0	0-0	0	0	1	0	0	1	0
vs. St. John's	0-1	0-0	1-2	3	0	0	0	1	3	1
vs. Pittsburgh9	0-0	0-0	0-0	0	0	1	0	0	2	0
vs. Michigan St4	0-1	0-0	0-2	0	0	0	0	0	0	0
200	~ ~									

2005-06 Statistics

D-C	00 2	tat	1S	tic	S				
fg-a	3fg-a	ft-a	reb	ast	to	bk	st	pf	pts
		D	DNP						
		D	ONP						
0-0	0-0	2-2	1	0	1	0	0	1	2
1-3	0-0	0-1	1	0	1	1	1	1	2
		D	ONP						
0-0	0-0	0-0	0	0	0	0	0	1	0
1-1	0-0	0-0	2	0	0	1	0	1	2
0-0	0-0	0-0	1	0	0	0	0	2	0
		D	ONP						
		D	DNP						
1-1	0-0	0-0	0	0	1	0	0	1	2
0-0	0-0	0-0	1	0	1	0	0	0	0
1-1	0-0	0-0	0	0	0	0	0	0	2
1-1	0-0	1-2	0	0	1	0	0	2	3
0-0	0-0	0-0	0	0	0	0	0	0	0
0-0	0-0	0-0	1	0	0	0	0	1	0
0-1	0-0	0-0	3	0	1	0	0	3	0
0-0	0-0	0-0	0	0	0	0	0	0	0
		-							
		D	ONP						
		D	DNP						
0-0	0-0	0-0	0	0	0	0	0	0	0
0-0	0-0	0-0	0	0	0	0	0	1	0
0-0	0-0	1-2	0	1	2	0	0	3	1
		D	ONP						
0-0	0-0	0-0	1	0	1	0	0	3	0
0-1	0-0			0	0	0	0	1	0
		-							
			-	0	0	1	0	0	2
0-0	0-0		-	0	0	0	0	3	0
		D	ONP						
	fg-a 0-0 1-3 0-0 1-1 0-0 1-1 0-0 1-1 0-0 0-1 0-0 0-1 0-0 0-1 0-0 0-1 0-0 0-1 0-0 0-0 0-0 0-0 0-0	fg-a 3fg-a 0-0 0-0 1-3 0-0 0-0 0-0 1-1 0-0 0-0 0-0 1-1 0-0 0-0 0-0 1-1 0-0 0-0 0-0 0-1 0-0 0-0 0-0 0-1 0-0 0-0 0-0 0-0 0-0 0-0 0-0 0-0 0-0 0-0 0-0 0-0 0-0 0-0 0-0 0-0 0-0 0-0 0-0 0-0 0-0 0-0 0-0 0-0 0-0 0-0 0-0 0-1 0-0 0-3 0-0	fg-a 3fg-a ff-a I I I 0-0 0-0 0-0 1 0-0 0-0 0-0 1-1 0-0 0-0 0-0 0-0 1-1 0-0 0-0 0-0 1-1 0-0 0-0 0-0 1-1 0-0 0-0 0-0 1-1 0-0 0-0 0-0 1-1 0-0 0-0 0-0 1-1 0-0 0-0 0-0 1-1 0-0 0-0 0-0 1-1 0-0 0-0 0-0 0-0 0-0 0-0 0-0 0-0 0-0 0-0 0-0 0-0 0-0 0-0 0-0 0-0 0-0 0-0 0-0 0-0 0-0 0-0 0-0 0-0 0-0 0-0 0-0 0-0 0-0 0-0 0-0 0-0	$\begin{array}{ccccccccc} fg-a & 3fg-a & ft-a & reb \\ & & & & & & \\ & & & & & \\ & & & & & $	$\begin{array}{cccccccccccccccccccccccccccccccccccc$	$\begin{array}{cccccccccccccccccccccccccccccccccccc$	$ \begin{array}{cccccccccccccccccccccccccccccccccccc$		fg-a fg-a fg-a fg-a reb ast to bk st pf DNP DNP

200	6-0)7 S	stat	is	tic	\mathbf{s}				
		3fg-a	ft-a		ast		bk			pts
Hillsdale	0-0	0-0	1-4	1	0	0	0	0	1	1
Idaho St	0-1	0-0	1-2	1	0	0	0	0	0	1
Detroit14	3-4	0-0	0-0	2	0	1	1	2	1	6
Eastern Michigan13	4-8	0-0	0-1	7	2	0	0	0	1	8
vs. Texas Tech3	1-1	0-0	0-0	1	0	0	0	0	0	2
vs. Duke	0-0	0-0	0-0	0	0	0	0	0	0	0
at Valparaiso4	0-1	0-0	0-0	0	0	1	0	0	0	0
Northwestern St 7	1-4	0-0	1-2	5	1	1	1	1	1	3
North Dakota St 11	0-0	0-0	0-0	0	1	1	2	0	1	0
Delaware St4	0-1	0-0	0-0	1	0	0	0	0	0	0
Wisconsin			-	NP						
UMBC12	2-2	0-0	0-0	2	1	1	1	0	2	4
Oakland	0-0	0-0	2-2	0	1	0	0	0	0	2
Morgan St	3-6	0-2	0-0	3	2	0	1	2	1	6
Savannah St10	0-0	0-0	0-0	3	0	2	0	0	0	0
at Providence0+	0-1	0-0	0-0	0	0	0	0	0	0	0
Syracuse	0-1	0-0	0-0	1	0	2	0	0	0	0
at Connecticut			-	NP						
West Virginia1	0-1	0-0	0-0	0	0	0	0	0	0	0
at Louisville			-	NP						
at Pittsburgh			-	NP						
Seton Hall			-	NP						
at USF			-	NP						
Providence			-	NP						
Rutgers1	0-0	0-0	0-0	0	1	0	0	0	0	0
at Georgetown4	0-0	0-0	0-0	0	0	0	0	0	1	0
at DePaul			-	NP						
Louisville			-	NP						
Villanova			-	NP						
at Notre Dame			-	NP						
Pittsburgh			-	NP						
vs. St. John's			-	NP						
vs. Pittsburgh			-	NP						
vs. Michigan St			Ľ	NP						

Hillsdale*	7-22	0-5	5-7	7	4	5	1	3	2	19
Idaho St.*	5-16	1-7	2-4	4	3	5	0	6	4	13
Detroit*	3-8	1-3	0-1	2	7	3	2	3	3	7
Eastern Michigan* 28	2-9	1-4	4-6	8	3	4	2	3	3	9
vs. Texas Tech* 22	7-14	2-7	3-3	7	7	4	0	3	4	19
vs. Duke*	7-17	0-2	3-6	6	2	4	0	6	2	17
at Valparaiso*27	3-8	1-4	3-4	3	1	3	0	1	4	10
Northwestern St.*25	5-15	1-2	2-2	5	2	4	0	3	4	13
North Dakota St.*32	8-17	0-3	0-1	1	1	5	0	7	3	16
Delaware St.*34	5-11	1-2	5-6	3	4	3	0	4	2	16
Wisconsin*	6-11	0-1	4-6	5	4	4	2	1	5	16
UMBC*	5-11	3-5	2-3	5	2	1	0	0	4	15
Oakland*	6-9	0-0	5-7	5	4	2	0	6	2	17
Morgan St.*	8-15	2-5	7-8	3	7	3	0	4	4	25
Savannah St.*	1-9	0-1	4-4	3	5	6	1	1	3	6
at Providence			[ONP						
Syracuse*		2-6	0-4	3	3	7	1	5	5	16
at Connecticut*34	5-13	0-2	9-13	7	4	8	0	2	4	19
West Virginia*25	4-10	0-0	3-4	9	7	7	0	2	5	11
at Louisville*		0-2	7-8	2	7	4	0	1	4	15
at Pittsburgh*33	3-10	1-3	1-1	3	2	3	0	1	5	8
Seton Hall*	9-15	2-4	2-2	7	10	3	1	4	2	22
at USF*	5-13	1-3	2-5	5	1	4	1	2	4	13
Providence*	8-13	1-3	1-4	12	5	5	1	1	3	18
Rutgers*		2-4	0-0	5	4	4	2	0	4	10
at Georgetown* 26	5-13	1-5	0-0	3	1	3	0	1	5	11
at DePaul*	7-18	1-4	1-2	4	2	4	1	3	1	16
Louisville*	6-13	3-4	3-5	1	4	3	1	1	2	18
Villanova*	6-15	1-2	2-2	7	3	3	0	1	5	15
at Notre Dame* 28	3-10	2-3	8-11	3	0	4	0	1	4	16
Pittsburgh			[ONP						
vs. St. John's			[ONP						
vs. Pittsburgh			[ONP						
vs. Michigan St			[ONP						

A1

2006-07 Statistics

min fg-a 3fg-a ft-a reb ast to bk st pf pts

200	5-0)6 S	ta	tis	tic	s				
min	fg-a	3fg-a	ft-a	reb	ast	to	bk	st	pf	pts
Rice*	5-7	1-2	3-3	6	1	8	2	2	3	14
Winthrop*	2-4	1-1	1-2	4	2	2	1	2	3	6
vs. E. Washington*27	5-6	0-0	5-5	6	4	2	0	3	3	15
vs. Oral Roberts*26	3-5	0-0	2-2	2	5	6	1	2	1	8
vs. South Carolina*25	2-4	1-1	2-2	4	0	2	0	2	0	7
at Nebraska*	1-5	0-2	5-5	2	2	4	1	2	4	7
South Dakota St.* 18	3-6	0-0	3-4	0	1	3	0	4	5	9
Valparaiso*	4-10	0-2	4-4	4	4	1	1	2	2	12
at Wisconsin*13	3-7	0-0	0-0	2	1	3	0	1	5	6
San Francisco*32	6-14	1-3	2-5	1	2	3	0	3	3	15
Oakland*	8-12	1-3	1-1	7	5	2	0	3	2	18
Delaware St.*	4-9	2-2	0-0	6	4	2	0	2	1	10
Lewis*	5-9	1-1	0-0	6	2	5	1	0	0	11
Connecticut*35	7-22	1-5	4-6	12	2	4	0	2	3	19
Cincinnati*	7-21	0-3	2-2	4	2	3	0	1	3	16
at Seton Hall*37	3-10	1-2	2-3	4	3	6	2	3	2	9
at West Virginia*32	4-9	0-0	1-2	5	3	5	0	1	4	9
at DePaul*	4-6	1-1	2-3	4	7	5	0	0	1	11
Notre Dame*	6-9	0-0	0-2	3	5	5	3	5	3	12
DePaul*	5-15	1-2	0-0	7	3	2	0	3	2	11
at Pittsburgh*34	5-12	0-2	0-4	2	5	3	1	3	4	10
St. John's*	4-11	0-0	3-4	5	2	5	0	2	2	11
at Villanova*	7-15	0-1	0-0	8	2	5	0	2	1	14
at Rutgers*	4-10	0-4	5-5	3	2	3	0	3	4	13
Georgetown*	5-10	0-2	0-0	7	3	6	0	2	1	10
Pittsburgh*19	3-6	1-2	2-2	3	0	3	0	2	3	9
at Notre Dame*21	4-13	0-1	0-0	5	4	3	1	2	2	8
at Louisville*	5-15	0-1	0-0	5	2	3	0	2	2	10
Providence*	4-10	0-0	5-6	6	1	5	0	2	2	13
vs. Georgetown*26	5-12	0-2	0-0	4	3	5	0	1	2	10
vs. Alabama*26	5-8	0-1	0-0	3	3	3	0	0	4	10

٦ Г

Page 34

CAREER GAME-BY-GAME STATISTICS

Wesley Matthews

Lazar Hayward

Ousmane Barro

2006-07 Statistics

٦

2006 07 Statistics				
2006-07 Statistics min fg-a 3fg-a ft-a reb ast to b	hk	st	nf	pts
Hillsdale*	0	0	<u>рі</u> 5	6
Idaho St.*	0	1	1	7
Detroit*	0	1	1	15
Eastern Michigan*28 5-8 2-4 3-3 2 3 2	1	2	1	15
vs. Texas Tech* 33 7-11 1-2 5-8 4 6 5	0	3	1	20
vs. Duke*	0	1	2	8
at Valparaiso*	0	1	2	11
Northwestern St.*	0 0	2 3	0 1	14 9
Delaware St.*	0	з 3	1	15
Wisconsin*	0	3	5	9
UMBC*	0	0	0	4
Oakland*	0	1	3	10
Morgan St.*	0	0	3	8
Savannah St*	2	0	2	22
at Providence*24 6-18 1-4 1-2 5 1 2	0	2	4	14
Syracuse*	1	1	4	14
at Connecticut*	0	2	2	10
West Virginia*	0	2	3	13
at Louisville*	0 0	1 3	2 4	17 14
Seton Hall*	0	3 4	4	22
at USF*	0	1	0	12
Providence*	0	0	4	12
Rutgers*	0	0	5	10
at Georgetown*19 1-3 0-1 0-0 2 1 2	0	0	5	11
at DePaul*	0	1	4	12
Louisville*	0	3	2	8
Villanova*	0	3	1	16
at Notre Dame* 22 7-8 1-2 2-3 4 1 1	0	0	5	17
Pittsburgh	0	3	2	20
vs. St. John's	0	0	3	15
vs. Pittsburgh35 6-11 1-2 6-6 7 3 4 vs. Michigan St31 2-9 1-4 56 6 1 6	0 1	1	3	19 10
vs. Michigan St 31 2-9 1-4 56 6 1 6	1	1	6	10
2005-06 Statistics				
2000-00 Statistics				
min fa_a 3fa_a ft_a reb ast to b	hk	ct	nf	nts
	bk 0			pts
Rice*	0	1	3	7
Rice*				
Rice*	0 0	1 1	3 3	7 11
Rice* 3.4 0-0 1-1 1 1 4 Winthrop*	0 0 0	1 1 2	3 3 4	7 11 12
Rice* 3.4 0-0 1-1 1 1 4 Winthrop*	0 0 0 0 1	1 2 0 1 2	3 3 4 3 0 4	7 11 12 2 9 18
Rice* 3.4 0-0 1-1 1 1 4 Winthrop* 29 4.7 1.3 2.2 3 2 3 2 3 2 3 2 3 2 3 2 3 2 3 2 3 1.7 2 5 0.0 8.10 5 0 1 vs. Oral Roberts* 20 1.7 0.40 0.0 3 1 1 vs. South Carolina* .30 3.9 1.2 2.2 6 5 1 at Nebraska* 20 1.7 0.40 0.00 3 1 1 vs. South Carolina* .20 3.0 1.2 2.2 2 6 5 1 at Nebraska*	0 0 0 0 1 1	1 2 0 1 2 6	3 4 3 0 4 1	7 11 12 2 9 18 10
Rice* 3.4 0.0 1.1 1 1 4 Winthrop*	0 0 0 0 1 1 0	1 2 0 1 2 6 4	3 4 3 0 4 1 2	7 11 12 2 9 18 10 4
Rice* 3.4 0-0 1-1 1 1 4 Winthrop* .29 4.7 1.3 2.2 3 2 3 vs. Vs. Evaluation* .17 2.5 0-0 8.10 5 0 1 1 vs. Gral Roberts* .20 1 7 0-0 0.0 3 1 1 vs. South Carolina* .30 3.9 1-2 2.2 6 5 1 at Nebraska*	0 0 0 0 1 1 0 0	1 2 0 1 2 6 4 1	3 4 3 0 4 1 2 4	7 11 12 2 9 18 10 4 9
Rice*	0 0 0 1 1 0 0 1	1 2 0 1 2 6 4 1 2	3 3 4 3 0 4 1 2 4 1	7 11 12 2 9 18 10 4 9 7
Rice*	0 0 0 1 1 0 0 1 1 1 0	1 2 0 1 2 6 4 1 2 1	3 3 4 3 0 4 1 2 4 1 2	7 11 12 2 9 18 10 4 9 7 21
Rice*	0 0 0 1 1 0 0 1 1 0 1 1 0	1 2 0 1 2 6 4 1 2 1 3	3 3 4 3 0 4 1 2 4 1 2 1	7 11 12 2 9 18 10 4 9 7 21 12
Rice*	0 0 0 1 1 0 0 1 1 1 0	1 2 0 1 2 6 4 1 2 1	3 3 4 3 0 4 1 2 4 1 2	7 11 12 2 9 18 10 4 9 7 21
Rice*	0 0 0 1 1 0 0 1 1 0 1 1 0	1 2 0 1 2 6 4 1 2 1 3	3 3 4 3 0 4 1 2 4 1 2 1	7 11 12 2 9 18 10 4 9 7 21 12
Rice*	0 0 0 1 1 0 0 1 1 0 1 1 0	1 2 0 1 2 6 4 1 2 1 3	3 3 4 3 0 4 1 2 4 1 2 1	7 11 12 2 9 18 10 4 9 7 21 12
Rice*	0 0 0 1 1 0 0 1 1 0 1 1 0	1 2 0 1 2 6 4 1 2 1 3	3 3 4 3 0 4 1 2 4 1 2 1	7 11 12 2 9 18 10 4 9 7 21 12
Rice*	0 0 0 1 1 0 0 1 1 0 1 1 0	1 2 0 1 2 6 4 1 2 1 3	3 3 4 3 0 4 1 2 4 1 2 1	7 11 12 2 9 18 10 4 9 7 21 12
Rice*	0 0 0 1 1 0 0 1 1 0 1 1 0	1 2 0 1 2 6 4 1 2 1 3	3 3 4 3 0 4 1 2 4 1 2 1	7 11 12 2 9 18 10 4 9 7 21 12
Rice*	0 0 0 1 1 0 0 1 1 0 1 1 0	1 2 0 1 2 6 4 1 2 1 3	3 3 4 3 0 4 1 2 4 1 2 1	7 11 12 2 9 18 10 4 9 7 21 12
Rice*	0 0 0 1 1 0 0 1 1 0 0	$ \begin{array}{c} 1 \\ 2 \\ 0 \\ 1 \\ 2 \\ 6 \\ 4 \\ 1 \\ 3 \\ 1 \end{array} $	3 3 4 3 0 4 1 2 4 1 2 1 3	7 11 12 2 9 18 10 4 9 7 21 12 2
Rice*	0 0 0 1 1 0 0 1 1 0 0	1 2 0 1 2 6 4 1 2 1 3 1	3 3 4 3 0 4 1 2 4 1 2 1 3	7 11 12 2 9 18 10 4 9 7 21 12 2 2
Rice*	0 0 0 0 1 1 0 0 1 1 0 0 0	1 1 2 0 1 2 6 4 1 2 1 3 1 0 0 0	3 3 4 3 0 4 1 2 4 1 2 1 3 1	7 11 12 2 9 18 10 4 9 7 21 12 2 2 0 4
Rice*	0 0 0 0 1 1 0 0 1 1 0 0 0 0 0 0	1 1 2 6 4 1 2 6 4 1 2 1 3 1 0 0 0	3 3 4 3 0 4 1 2 4 1 2 1 3 1 3	7 11 12 2 9 8 10 4 9 7 21 12 2 2 0 4 9
Rice*	0 0 0 0 1 1 0 0 1 1 0 0 0 0 0 0 0	1 1 2 6 4 1 2 6 4 1 2 1 3 1 0 0 0 0	3 3 4 3 0 4 1 2 4 1 2 1 3 1 3 2	7 11 12 2 9 18 10 4 9 7 21 12 2 2 0 4 9 2
Rice*	0 0 0 0 1 1 0 0 1 1 0 0 0 0 0 0 0 0 0	$ \begin{array}{c} 1 \\ 1 \\ 2 \\ 0 \\ 1 \\ 2 \\ 6 \\ 4 \\ 1 \\ 2 \\ 1 \\ 3 \\ 1 \\ 0 \\ 0 \\ 0 \\ 0 \\ 0 \\ 0 \\ 0 \\ 0 \\ 0 \\ 0$	3 3 4 3 0 4 1 2 4 1 2 4 1 2 1 3 1 1 3 2 1	7 11 12 2 9 9 18 10 4 9 7 21 12 2 2 0 4 9 9 2 13
Rice*	0 0 0 0 1 1 0 0 1 1 0 0 0 0 0 0 0 0 0 1	$ \begin{array}{c} 1 \\ 1 \\ 2 \\ 0 \\ 1 \\ 2 \\ 6 \\ 4 \\ 1 \\ 2 \\ 1 \\ 3 \\ 1 \\ 0 \\ 0 \\ 0 \\ 0 \\ 1 \\ 1 \\ 0 \\ 0 \\ 0 \\ 1 \\ 1 \\ 0 \\ 0 \\ 0 \\ 0 \\ 1 \\ 1 \\ 0 \\ 0 \\ 0 \\ 0 \\ 0 \\ 0 \\ 0 \\ 0 \\ 0 \\ 0$	3 3 4 3 0 4 1 2 4 1 2 4 1 2 1 3 1 1 3 2 1 1	7 11 12 2 9 9 18 10 4 9 7 21 12 2 2 0 4 9 2 13 3
Rice*	0 0 0 0 0 1 1 0 0 1 1 0 0 0 0 0 0 0 0 0	$ \begin{array}{c} 1 \\ 1 \\ 2 \\ 0 \\ 1 \\ 2 \\ 6 \\ 4 \\ 1 \\ 2 \\ 1 \\ 3 \\ 1 \\ 0 \\ 0 \\ 0 \\ 0 \\ 1 \\ 1 \end{array} $	3 3 4 3 0 4 1 2 4 1 2 4 1 2 1 3 1 1 3 2 1 1 3	7 11 12 2 9 18 10 4 9 7 21 12 2 2 0 4 9 2 13 3 10
Rice*	0 0 0 0 0 1 1 0 0 0 0 0 0 0 0 0 0 0 0 0	$ \begin{array}{c} 1 \\ 1 \\ 2 \\ 0 \\ 1 \\ 2 \\ 6 \\ 4 \\ 1 \\ 2 \\ 1 \\ 3 \\ 1 \\ 0 \\ 0 \\ 0 \\ 0 \\ 1 \\ 0 \\ 0 \\ 1 \\ 0 \\ 0 \\ 0 \\ 0 \\ 0 \\ 0 \\ 0 \\ 0 \\ 0 \\ 0$	3 3 4 3 0 4 1 2 4 1 2 4 1 2 1 3 1 1 3 2 1 1 3 3	7 11 12 2 9 18 10 4 9 7 21 12 2 2 0 4 9 9 2 13 3 10 11
Rice*	0 0 0 0 0 1 1 0 0 1 1 0 0 0 0 0 0 0 0 0	$ \begin{array}{c} 1 \\ 1 \\ 2 \\ 0 \\ 1 \\ 2 \\ 6 \\ 4 \\ 1 \\ 2 \\ 1 \\ 3 \\ 1 \\ 0 \\ 0 \\ 0 \\ 0 \\ 1 \\ 1 \end{array} $	3 3 4 3 0 4 1 2 4 1 2 4 1 2 1 3 1 1 3 2 1 1 3	7 11 12 2 9 18 10 4 9 7 21 12 2 2 0 4 9 2 13 3 10

min Hillsdale	fg-a	26								
Hillsdalo 16		3rg-a			ast	to	bk	st		pts
THIISUdic	3-5	0-0	0-0	5	0	0	0	1	2	6
Idaho St	1-3	0-0	0-0	0	0	0	0	0	0	2
Detroit	5-8	2-4	2-2	3	0	1	0	4	1	14
Eastern Michigan14	5-12	2-4	1-2	8	1	1	2	1	0	13
vs. Texas Tech18	1-6	0-4	1-2	6	0	3	0	1	3	3
vs. Duke10	1-2	0-1	0-0	2	0	1	0	0	1	2
at Valparaiso15	4-7	0-1	0-1	1	0	1	0	0	3	8
Northwestern St 11	2-3	0-1	0-0	1	0	0	0	0	3	4
North Dakota St 18	2-8	0-2	2-2	4	0	1	0	0	2	6
Delaware St12	0-1	0-0	0-0	2	0	2	0	0	3	0
Wisconsin	5-12	0-4	0-0	8	0	1	0	1	2	10
UMBC16	6-11	0-1	1-4	7	0	3	1	1	2	13
Oakland14	2-4	0-0	2-4	2	0	0	0	0	3	6
Morgan St	3-7	0-1	2-2	6	0	1	0	1	1	8
Savannah St13	0-2	0-1	2-4	3	1	1	0	1	1	2
at Providence21	2-9	0-1	8-8	5	0	1	0	1	2	12
Syracuse*18	2-3	0-0	3-4	5	0	1	0	1	1	7
at Connecticut*13	1-5	0-1	0-0	2	0	1	0	2	3	2
West Virginia*13	1-1	1-1	1-2	0	0	0	0	0	0	4
at Louisville	1-1	0-0	0-0	1	0	0	0	0	1	2
at Pittsburgh*9	2-5	0-1	0-0	1	0	3	0	1	3	4
Seton Hall*16	3-4	0-1	1-4	3	0	0	0	0	3	7
at USF*13	0-3	0-1	1-2	2	0	1	0	1	2	1
Providence*	2-5	0-0	1-2	5	1	1	0	2	3	5
Rutgers10	2-3	1-2	0-0	3	0	0	0	0	0	5
at Georgetown* 17	4-7	1-1	5-5	4	0	0	0	0	1	14
at DePaul*	2-4	0-0	0-2	8	0	1	0	0	4	4
Louisville*	1-3	0-0	2-2	3	3	2	0	0	2	4
Villanova*	5-7	2-3	6-8	4	0	1	0	0	5	18
at Notre Dame20	1-5	0-3	0-0	3	1	1	0	0	4	2
Pittsburgh	3-10	0-2	1-2	6	1	1	0	1	4	7
vs. St. John's26	5-13	1-4	3-5	7	1	2	0	0	1	14
vs. Pittsburgh15	4-10	0-2	3-3	2	1	1	0	0	4	11
vs. Michigan St25	2-5	0-1	0-0	4	0	2	0	0	3	4

200	0-0	112	la	us	ιıc	S				
min	fg-a	3fg-a	ft-a	reb	ast	to	bk	st	pf	pts
Hillsdale	4-7	0-0	0-0	7	0	2	0	3	0	8
Idaho St	1-5	0-0	2-2	10	0	1	1	0	3	4
Detroit	2-3	0-0	4-4	6	1	1	3	1	3	8
Eastern Michigan17	1-1	0-0	2-2	4	0	1	3	0	3	4
vs. Texas Tech 26	3-4	0-0	1-2	7	3	0	1	0	0	7
vs. Duke	4-5	0-0	0-0	5	0	1	1	1	2	8
at Valparaiso	4-6	0-0	2-2	13	0	1	0	0	1	10
Northwestern St34	10-13	0-0	1-3	13	1	5	3	1	2	21
North Dakota St 24	0-0	0-0	1-2	6	0	3	2	0	1	5
Delaware St	2-4	0-0	1-2	0	1	1	0	1	2	5
Wisconsin	2-4	0-0	1-2	4	0	4	0	0	4	5
UMBC15	1-5	0-0	2-2	4	0	1	0	1	2	4
Oakland*	5-7	0-0	1-4	7	1	0	1	0	2	11
Morgan St.*	4-4	0-0	0-0	3	0	1	3	0	1	8
Savannah St.*27	4-7	0-0	0-1	6	0	0	3	0	2	8
at Providence*29	2-4	0-0	2-5	3	1	2	0	0	4	6
Syracuse*	3-5	0-0	1-1	9	0	0	2	3	4	7
at Connecticut*33	7-11	0-0	3-4	13	1	3	0	0	3	17
West Virginia*29	4-9	0-0	1-2	5	0	2	0	0	1	9
at Louisville*	6-10	0-0	2-2	11	0	1	0	1	4	14
at Pittsburgh*39	4-5	0-0	4-6	7	0	4	3	0	3	12
Seton Hall*25	6-7	0-0	1-2	6	0	1	1	2	2	13
at USF*	5-9	0-0	1-2	5	0	3	0	2	3	11
Providence*	3-6	0-0	0-4	6	1	1	2	2	1	6
Rutgers*	5-9	0-0	1-2	11	0	2	0	1	0	11
at Georgetown* 30	5-8	0-0	4-4	12	2	1	1	2	5	14
at DePaul*	0-4	0-0	0-0	9	1	0	0	0	1	0
Louisville*	3-6	0-0	1-1	4	1	1	0	1	3	7
Villanova*	1-1	0-0	0-0	4	0	1	3	1	4	2
at Notre Dame17	3-6	0-0	0-0	9	1	1	1	0	3	6
Pittsburgh37	5-6	0-0	0-0	8	0	1	1	0	3	10
vs. St. John's24	3-3	0-0	0-0	5	0	0	0	1	4	6
vs. Pittsburgh23	4-7	0-0	0-0	10	0	3	1	0	4	8
vs. Michigan St17	0-0	0-0	1-2	2	0	2	0	0	4	1
200										
min		3fg-a	ft-a		ast		bk		pf	pts
Rice	2-2	0-0	0-0	2	0	2	1	0	0	4
Winthrop	1-2	0-0	5-6	3	1	1	1	1	3	7
vs. E. Washington*6	0-0	0-0	0-0	2	0	2	0	0	4	0
vs. Oral Roberts*16	4-5	0-0	4-6	5	0	0	0	0	5	12
vs. South Carolina*19	2-4	0-0	0-0	3	2	1	0	0	4	4
at Nebraska*	0-0	0-0	1-3	5	0	0	0	2	3	1

		0.0							~	
vs. E. Washington*6	0-0	0-0	0-0	2	0	2	0	0	4	0
vs. Oral Roberts*16	4-5	0-0	4-6	5	0	0	0	0	5	12
vs. South Carolina* 19	2-4	0-0	0-0	3	2	1	0	0	4	4
at Nebraska*15	0-0	0-0	1-3	5	0	0	0	2	3	1
South Dakota St.*15	5-5	0-0	0-0	1	2	2	1	1	1	10
Valparaiso*17	2-3	0-0	1-2	4	0	2	0	0	2	5
at Wisconsin*8	0-0	0-0	0-0	4	0	3	0	0	1	0
San Francisco 1	0-0	0-0	0-0	0	0	0	0	0	1	0
Oakland 6	1-1	0-0	0-1	1	0	0	0	0	0	2
Delaware St3	0-0	0-0	0-0	1	0	0	0	0	0	0
Lewis	0-0	0-0	0-0	2	0	1	0	1	0	0
Connecticut15	3-4	0-0	1-2	4	4	0	0	1	0	7
Cincinnati15	3-6	0-0	0-0	2	1	1	0	0	4	6
at Seton Hall9	2-4	0-0	1-2	4	0	0	0	1	0	9
at West Virginia 10	0-0	0-0	0-0	2	2	1	0	0	0	0
at DePaul14	3-7	0-0	1-2	3	0	0	1	2	1	7
Notre Dame	1-2	0-0	0-0	5	0	0	1	0	1	2
DePaul14	3-7	0-0	1-2	3	0	0	1	2	1	7
at Pittsburgh*9	2-5	0-0	0-0	2	2	1	0	0	1	4
St. John's	4-5	0-0	2-3	5	2	1	0	0	5	10
at Villanova18	1-2	0-0	1-2	3	0	2	2	1	0	3
at Rutgers12	0-0	0-0	0-0	0	0	1	1	0	1	0
Georgetown*23	2-3	0-0	0-0	4	0	0	1	2	2	4
Pittsburgh*17	0-0	0-0	1-3	5	0	1	1	2	3	1
at Notre Dame* 15	3-4	0-0	1-1	6	2	0	0	0	1	7
at Louisville*18	2-3	0-0	0-0	4	0	0	0	4	4	4
Providence	5-8	0-0	3-5	5	0	3	0	1	3	13
vs. Georgetown*20	2-3	0-0	0-0	1	0	0	1	0	1	44
vs. Alabama*	6-7	0-0	1-2	3	1	2	3	3	4	13



Page 35

CAREER GAME-BY-GAME STATISTICS

Ousmane Barro (cont.)

Tommy Brice

200	4-0	5 S	sta	tis	tic	s				
min	fg-a	3fg-a		reb	ast		bk	st		pts
Western Carolina10	1-1	0-0	2-4	4	0	2	0	0	5	4
Illinois St	0-0	0-0	0-0	2	1	2	0	0	2	0
Air Force	0-0	0-0	0-0	1	0	0	0	0	0	0
Sam Houston7	0-1	0-0	0-0	1	1	1	1	0	5	0
Kent St	0-1	0-0	3-4	3	0	0	0	0	1	3
at Oakland7	0-2	0-0	0-0	0	0	1	0	0	3	0
Delaware St	0-0	0-0	0-0	2	0	1	1	0	3	0
South Dakota St 6	1-3	0-0	2-2	2	0	1	0	0	0	4
Wisconsin	0-0	0-0	0-0	0	0	0	0	0	0	0
Arizona9	1-2	0-0	0-0	4	1	1	0	0	1	2
Nebraska14	2-3	0-0	0-0	6	1	2	0	2	2	4
Coppin St	0-1	0-0	0-0	4	0	2	0	0	4	0
IPFW15	3-3	0-0	1-2	3	0	3	3	0	0	7
at Tulane	1-3	0-0	1-2	3	1	0	0	0	2	3
at Memphis	0-0	0-0	0-0	2	0	0	0	1	0	0
USF19	0-0	0-0	0-0	3	1	2	0	0	4	0
at DePaul9	1-1	0-0	0-0	1	0	2	0	0	2	2
Charlotte*	4-7	0-0	1-2	5	1	2	1	0	2	9
at Louisville*	3-4	0-0	1-1	2	0	2	1	0	4	7
at Saint Louis*	0-2	0-0	0-0	3	0	1	1	0	3	0
UAB*14	0-1	0-0	0-0	0	0	0	0	0	2	0
Southern MIss 1	0-0	0-0	0-0	1	0	0	0	0	0	0
at TCU	0-0	0-0	0-0	1	0	0	0	0	3	0
at East Carolina				DNP						
Louisville				DNP						
DePaul9	1-2	0-0	2-4	2	0	1	1	0	1	4
at Cincinnati6	0-1	0-0	1-2	2	0	1	0	0	1	1
Houston	0-0	0-0	2-2	2	1	1	0	0	1	2
Saint Louis5	1-1	0-0	0-0	2	0	1	0	0	0	2
vs. TCU				DNP						
Western MIch			I	DNP						

200	6-0	07 S	tat	is	tic	\mathbf{s}				
min	fg-a	3fg-a	ft-a i		ast	to	bk	st	pf	pts
Hillsdale			-	NP						
Idaho St			-	NP						
Detroit1	0-1	0-0	0-0	0	0	1	0	0	1	0
Eastern Michigan1	0-1	0-0	0-0	0	0	0	0	0	0	0
vs. Texas Tech				NP						
vs. Duke			-	NP						
at Valparaiso			-	NP						
Northwestern St			-	NP						
North Dakota St			-	NP						
Delaware St			-	NP						
Wisconsin			-	NP					-	
UMBC0+	0-0	0-0	0-0	0	0	0	0	0	0	0
Oakland1	0-0	0-0	0-0	0	0	0	0	0	0	0
Morgan St.			-	NP						
Savannah St1	0-0	0-0	0-0	0	0	0	0	0	0	0
at Providence			-	NP						
Syracuse			-	NP						
at Connecticut	0.0	0.0	-	NP	0	0	0	~	1	0
West Virginia1 at Louisville	0-0	0-0	0-0	0 NP	0	0	0	0	1	0
at Pittsburgh				NP						
Seton Hall			-	NP						
at USF			-	NP						
Providence			-	NP						
Rutgers1	0-0	0-0	0-0	0	0	0	0	1	0	0
at Georgetown	0-0	0-0	00	NP	0	0	0		0	0
at DePaul			-	NP						
Louisville			-	NP						
Villanova			-	NP						
at Notre Dame			D	NP						
Pittsburgh			D	NP						
vs. St. John's			D	NP						
vs. Pittsburgh			D	NP						
vs. Michigan St.			D	NP						

200	5-0)6 S	tat	is	tic	\mathbf{s}				
	fg-a	3fg-a			ast	to	bk	st	pf	pts
Rice			-	NP						
Winthrop			-	NP						
vs. E. Washington			-	NP						
vs. Oral Roberts			-	NP						
vs. South Carolina			-	NP						
at Nebraska			-	NP					-	
South Dakota St 2	0-0	0-0	0-0	-	2	0	0	0	0	0
Valparaiso			0	NP						
at Wisconsin			-	NP						
San Francisco	0.0	0.0	-	NP	1	~	0	~	0	0
Oakland	0-0 0-2	0-0 0-0	0-0 0-0	0	1	0	0	0	0	0 0
Lewis	0-2	0-0	0-0	0	0	0	0	0	0 0	0
Connecticut	0-0	0-0		NP	0	U	U	U	U	0
Cincinnati			-	NP						
at Seton Hall			-	NP						
at West Virginia1	0-0	0-0	0-0	0	0	0	0	0	0	0
at DePaul	00	00		NP	0	0	0	0	0	0
Notre Dame			-	NP						
DePaul			D	NP						
at Pittsburgh			D	NP						
St. John's	0-0	0-0	0-0	0	0	0	0	0	0	0
at Villanova			D	NP						
at Rutgers			D	NP						
Georgetown			D	NP						
Pittsburgh			D	NP						
at Notre Dame			D	NP						
at Louisville			-	NP						
Providence			-	NP						
vs. Georgetown			-	NP						
vs. Alabama			D	NP						



Marquette Basketball Marquette Combined Team Statistics (as of Nov 30, 2007) All games

RECORD:	OVEF	RALL	HOME				AWAY				NEUTRAL								
ALL GAMES	(5-1		(3-0)			(0-0)				((2-1)								
	-	-	· · ·				(0-0)				(0-0)								
CONFERENCE	(0-0	-	(0-0)								-		-						
NON-CONFERENCE.	(5-1	_)	(3-0)			(0-0)				(2-1)									
				1 2 22															
## Player GP-	GS MinAvg			3-P1 3FG-FGA		FT-FTA	Pct	 0ff				PF	FO	A	то	Blk	stl 	Pts	Avg
22 MCNEAL, Jerel 6-	5 173 28.8	38-72	.528	4-13	.308	16-27	.593	12	17	29	4.8	17	0	21	14	1	12	96	16.0
01 JAMES, Dominic 6-	5 173 28.8	30-72	.417	8-25	.320	20-25	.800	5	7	12	2.0	11	0	19	10	2	16	88	14.7
32 HAYWARD, Lazar 6-	4 152 25.3	30-51	.588	3-8	.375	14-18	.778	10	25	35	5.8	13	0	5	8	5	6	77	12.8
10 CUBILLAN, David 6-		21-43	.488	12-32	.375	6-6	1.000	3	7	10	1.7	5	0	16	5	0	6	60	10.0
23 MATTHEWS, Wesley 6-			.442	3-12	.250	15-20	.750	7	18	25	4.2	18	0	7	14	2	5	56	9.3
05 FITZGERALD, Dan 5-		8-15	.533	8-15	.533	3-4	.750	4	7	11	2.2	11	0	3	2	0	2	27	5.4
12 BURKE, Dwight 6-		12-18	.667	0-0	.000	4-9	.444	10	10	20	3.3	14	0	1	6	2	3	28	4.7
41 BARRO, Ousmane 6-		8-15 7-20	.533 .350	0-0 3-11	.000	8-12 3-5	.667	9 1	24 6	33 7	5.5 1.2	19 9	1 0	5 11	5 9	9 0	5 3	24	4.0 3.3
02 ACKER, Maurice 6- 00 CHRISTOPHERSON, Scot 1-		1-20	.500	3-11 0-1	.273	3-5 0-0	.600	0	о З	3	3.0	3	0	0	9	0	0	20 2	2.0
04 HAZEL, Patrick 2-		1-1	1.000	0-0	.000	0-0	.000	0	5	5	2.5	1	0	0	0	1	0	2	
42 BRICE, Tommy 2-		0-0	.000	0-0	.000	0-0	.000	Ő	0	0	0.0	Ō	Ő	ŏ	ŏ	Ō	ŏ	0	0.0
21 BLACKLEDGE, Lawrenc 4-		0-0	.000	0-0	.000	0-0	.000	Ő	2	2	0.5	2	õ	Ő	õ	1	1	Ő	0.0
TEAM								7	12	19	3.2	0			1				
Total	1200 1200	175-352 139-330	.497 .421	41-117 35-111	.350 .315	89-126 76-118	.706 .644		143 125		35.2 32.3		1 -	88 65	74 98	23 12	59 25		80.0 64.8
TEAM STATISTICS		MU	U OPF		DATE		OPPONENT						/L 	SCORE		ATTEND			
SCORING	. 4	480		1	11/10/07		IUPUI							W		76	76-68 139		991
Points per game		80.0		64.8		11/12/07		UTAH VALLEY STATE			ΓE		W			66-55		12	92
Scoring margin	. +15	+15.2		-		11/19/07 v		/S CHAMINADE			W			1	74-63 25		500		
FIELD GOALS-ATT	. 175-3	175-352		139-330		11/20/07		VS OKLAHOMA STATE				W			1	91-61		2	500
Field goal pct		.497		.421				vs DUKE				L				73-77			500
3 POINT FG-ATT		41-117		35-111		11/30/07		UWM				W				100-65		18:	283
3-point FG pct			.315																
3-pt FG made per game.		.8 26	5.8 76-118																
FREE THROWS-ATT Free throw pct			.644																
REBOUNDS		11	194																
Rebounds per game			32.3																
Rebounding margin			-																
ASSISTS	•	88	65																
Assists per game	. 14	.7	10.8	1															
TURNOVERS	•	74	98																
Turnovers per game			16.3																
Turnover margin																			
Assist/turnover ratio.		.2	0.7																
STEALS		59	25																
Steals per game BLOCKS		.8 23	4.2 12																
Blocks per game		.8	2.0																
WINNING STREAK		1																	
Home win streak		3	_																
ATTENDANCE	. 452	66	7500	1															
Home games-Avg/Game Neutral site-Avg/Game.		3-15089 -		1															
SCORE BY PERIODS:	lst	2nd	Total																
 Marquette		238 -	480																
Opponents			389																
			505																